

VALLEY DISTRICT CRICKET CLUB

KEEPING YOUTH BUSY IN SPORT www.valleycricket.org.au Est. 1897

VALLEY DISTRICT CRICKET CLUB Inc.

Affiliated with the Queensland Cricket Association, Queensland Sub Districts Cricket Association, Warehouse Cricket Association Queensland & Brisbane North Junior Cricket Association

18 SENIOR TEAMS

15 teams affiliated with the Queensland Cricket Association:

Grades: First, Second, Third, Fourth, Fifth, Sixth (2 teams), Under 19 (Male), Under 16 Lord's Taverners, Over 40's (2 teams), Women's First, Women's Second, Under 19 (Female) & Youth Girls (Under 15)

3 teams affiliated with the Queensland Sub Districts Cricket Association:

Grades: C1, Mel Lowings Cup A Grade & Kookaburra Cup

108 JUNIOR TEAMS

80 teams affiliated with Brisbane North Junior Cricket Association:

U10 (12 teams), U11 (15 teams), U12 (12 teams), U13 (12 teams), U14 (9 teams), U15 (7 teams), Open Division (7 teams), plus, 6 Girls teams - U11 (2 teams), U13 (2 teams), U14 (1 team) & Harris Shield (1 team)

22 teams affiliated with Cricket Australia - Master Blaster Friday program:

U8 (6 teams) and U9 (16 teams)

6 teams affiliated with Warehouse Cricket Association Queensland

Division 1 (Winter): U13, U15, U16 Division 2 (Winter): U13, U14, U16

ONE HUNDRED & TWENTY THIRD ANNUAL REPORT & FINANCIAL STATEMENT 2022/2023

To be submitted to the Annual General Meeting, Ashgrove Bowls Club, Yoku Road, Ashgrove 7.30pm, Monday 21 August 2023

125TH YEAR

7 PREMIERSHIPS

2 SENIOR PREMIERSHIPS: 6th (1) Grade Men, Under 19 Men One-Day 5 JUNIOR PREMIERSHIPS: Open Gold (Pre-Xmas), Under 14 Aqua (Pre-Xmas), Under 14 Gold (Post-Xmas), Under 13 White (Pre-Xmas) and Harris Shield (U15 Girls)

<u>1525 REGISTERED PLAYERS</u> (1238 juniors, 287 seniors, including 156 females) **214 Senior Males + 860 Junior Males = 1074 Males**

73 Senior Females + 48 Junior Females = 1074 Males
103 Junior Blasters + 227 Master Blasters = 295 Boys & 35 Girls

126 TEAMS 1525 TOTAL PARTICIPANTS 300+ VOLUNTEERS

ANNUAL GENERAL MEETING

All members and supporters are cordially invited to attend the Annual General Meeting of the Valley District Cricket Club Inc, to be held in the clubhouse at Ashgrove Sports Ground, Yoku Road, Ashgrove, 7.30pm, Monday 21 August 2023.

AGENDA

- 1. To receive the 2022/2023 Annual Report and Financial Statements.
- 2. To elect Office Bearers for the 2023/2024 year.
- 3. To elect an Honorary Auditor for the 2023/2024 year.
- 4. General Business.
- 5. Complimentary Refreshments.

CLUB INFORMATION

Official Club Colours

Navy Blue & Sky Blue

Club Victory Song (an adaptation of the last verse of the old Fortitude Valley Rugby League Club song)

Sitting in the clubhouse after we've won the game
Another famous victory has added to our name
And now as we sit and celebrate
A victory great
We played it straight
The champion Valley Diehards
The boys in Royal Blue

12 First Grade Premierships

1901/02, 1914/15, 1918/19, 1919/20, 1928/29, 1930/31, 1974/75, 1984/85, 1994/95, 1996/97, 2013/14, 2021/22 (Women One-Day)

11 Club Championships

1974/75, 1978/79, 1982/83, 1988/89, 1990/91, 1991/92, 1992/93, 1996/97, 2000/01, 2001/02, 2002/03

10 Australian & 69 Queensland Players ~ 2 Australian & 15 Queensland Women Players

Team of the Century (1897/98-1996/97)

Kepler Wessels, Matthew Hayden, Roy Levy, Allan Border (Captain), Stuart Law, Leo O'Connor (w-k), Jim Harten Snr, Brett Henschell, Alex Hurwood, Malcolm Francke, Col Cooke, Keith Dudgeon (12th man).

(Selected by the Executive Committee for announcement at the Brisbane Grade Cricket Centenary Dinner, Brisbane Convention Centre, 3 nd October, 1997)

Historical Highlights

| 1897/98 | Fortitude Valley Cricket Club was formed at a public meeting at Valley Hall, 16 August, 1897. Patron was Sir Samuel Walker Griffith (Premier of Queensland) and President was John McMaster (Mayor of Brisbane). First Grade, captained by John Blackstock, played their first match against North Brisbane at Brisbane |
|--------------------|--|
| | Exhibition Ground, Bowen Hills. The match was played over 3 weekends, on 2, 9 & 16 October 1897, and resulted in a draw. |
| 1898/99 | Valley won its first Premiership – in Second Grade. |
| 1901/02 | Valley won the First Grade Premiership for the first time. |
| 1926/27 | Queensland entered the Sheffield Shield competition with Valley player, Leo O'Connor, the State's first Sheffield Shield Captain. |
| 1929/30 | Valley played matches at Perry Park for the first time but New Farm Park was also used. |
| 1931/32 | The name of the club was changed to Valley District Cricket Club. |
| 1958/59 | The Queensland Cricketer's Club was formed with Valley Secretary, Norm McMahon, a driving force behind its formation, elected its first Treasurer. |
| 1960/61 | Valley player, Col Hoy, umpired the famous Tied Test between Australia and the West Indies at The Gabba, and all other Tests in that Series. |
| 1967/68 | Valley played its last matches at Perry Park. |
| 1968/69 | The first games were played at Ashgrove Park, on what is now Norm McMahon Oval. New Farm Park was still in use. |
| 1970/71 | Both ovals were now in use at Ashgrove Park. The clubhouse was constructed and officially opened in December, 1970. |
| 1972/73 & 73/74 | First Grade won both Channel 0 \$1000 Knockout 1-day competitions with the assistance of famous guest players, Alan Davidson and Richie Benaud, with Benaud playing his last game on an Australian cricket field for Valley in 1973/74. |
| 1974/75 | First Grade, captained by Keith Dudgeon, won the Premiership for the first time in 44 years. The club won its first Club Championship. |
| 1976/77 | GPS Old Boys Rugby Club became our joint tenants at Ashgrove Park. |
| 1980/81 | Australian players, Allan Border and Kepler Wessels joined Valley. |
| 1984/85 | Allan Border was appointed Australian Captain, the first Valley player to achieve this honour. First Grade, captained by Terry Khan, won the Premiership. Ashgrove 3 was used for the first time. Games at New Farm Park were phased out. |
| 1992/93 | Matthew Hayden made his Test debut, against South Africa. The club won its seventh Club Championship – the third in a row. |
| 1993/94 | Valley Juniors was formed, with 400 boys and girls in 32 teams from Under 9 to Under 16. |
| 1994/95 | Valley player, Stuart Law, with the support of other Valley players, Allan Border and Matthew Hayden, captained Queensland to its first Sheffield Shield title. First Grade, captained by Brett Henschell, won the Premiership. |
| 1996/97 | First Grade, captained by Michael Ephraims, won the Premiership, the club its eighth Club Championship, and Queensland its second Sheffield Shield title. |
| 1997/98 | The club's 100 th year was celebrated by 363 attendees at the Centenary Dinner at the Sheraton Hotel, 7 March, 1998. Allan Border, Alan Davidson, and, former Test Umpire, Mel Johnson, were the guest speakers. Pat Welsh, of Channel 7 and brother of former First Grade player, John Welsh, was the MC. |
| 1999/00 | Queensland won its third "Shield" title – the inaugural Pura Cup – with Valley players, Matthew Hayden, Joe Dawes, and Lee Carseldine (squad) involved. Club Patron, Allan Border, was selected in Australia's Test Team of the 20th Century. |
| 2000/01 | The club won the Club Championship for the ninth time. Queensland won its fourth "Shield" title – the Pura Cup – with Valley players, Matthew Hayden, Joe Dawes and Lee Carseldine involved. |
| 2002/03 | The club won its eleventh Club Championship, its eighth in the last fifteen years. |
| 2003/04 | The club won five senior Premierships -2^{nd} , 3^{nd} , 4^{th} , and 5^{th} Grades, and B1 Sub Districts – and fielded a record 62 teams: 11 senior teams and 51 junior teams. |
| 2008/09 | With the assistance of grants from 3 levels of government, and contributions from the 2 rugby clubs we share our grounds with, the club completed a significant redevelopment of the Peter Easton and Norm McMahon playing fields that incorporated new turf, a new irrigation and drainage system, two 1-million litre water tanks, new and upgraded field lighting, picket fencing to the northern boundary of Peter Easton Oval, a new fairway mower, a new cricket pitch roller, and the completion of the cricket practice nets complex, named the Allan Border & Matthew Hayden Training Centre in honour of two of the club's finest players. |
| 2012/13 | Two Senior Championships (1st Grade T20, Sunday Legends T20), three Senior Premierships (6th(1) Grade, C1 & C3 Sub Districts) and two Junior Premierships. |
| 2013/14 | One Senior Championship (1st Grade T20), three Senior Premierships (1st Grade, 6th(1) Grade, C2 Sub Districts), and two Junior Premierships. |
| 2015/16 | Two Senior Premierships (4th Grade, 6th(2) Grade) and two Junior Premierships. In recent years, a new dressing room pavilion, new equipment shed and nets. |
| 2018/19 | Another record number of teams and players: 124 teams (14 Senior and 110 Junior) including 1419 players (221 Senior and 1198 Junior). First Grade captain Andrew Gode won the Peter Burge Medal, becoming the first medallist from VDCC since the award's introduction in 1990/91. |

VALLEY DISTRICT CRICKET CLUB INC. ANNUAL REPORT – 2022/2023

TABLE OF CONTENTS

| | Pag |
|--|-----|
| Office Bearers & Committees | 2 |
| Results Summary | |
| Honour Board | |
| Senior Playing Members List | |
| EXECUTIVE SUMMARY – Chairman's Report. | |
| Coaching Reports | |
| FINANCIAL REPORTS & STATEMENTS | |
| THAT CHE REPORTS & STATEMENTS | |
| SENIOR GRADES – 2022/23 | |
| Trophies & Awards | 20 |
| Representative Player Lists | |
| Honour Board – Top 10 Tables, Centuries, Century Partnerships, 6 Fors, 10 Fors | |
| TEAM & PLAYER STATISTICS and CAPTAINS' REPORTS | |
| TELLINE WILE TO THE TIME THE STATE OF THE ST | 20 |
| SENIOR GRADES – ALL TIME RECORDS | |
| Grade History & General Notes | 75 |
| REPRESENTATIVE PLAYER LISTS – AUSTRALIA & QUEENSLAND | |
| Premierships & Club Championships | |
| Premiership Team Player Lists | |
| TOP 20 ALL-TIME PERFORMER TABLES | |
| ALL TIME RECORDS - FIRST GRADE | |
| ALL TIME RECORDS - ALL OTHER GRADES | |
| Best Individual Performances – Grade by Grade | |
| Highest Team Scores | |
| Highest Partnerships – Grade by Grade | |
| P.J. Frawley Memorial Shield – Highest Batting Partnership (Pre 1961) | |
| C.R. Thorne Memorial Shield – Highest Batting Partnership (Post 1961) | |
| Outstanding Batting Achievements | |
| Outstanding Bowling Achievements | |
| The Frank & Noreen Vidler Memorial Trophy Honour Board | |
| | |
| JUNIORS SECTION – 2022/23 | |
| Junior Management Committee Chairman's Report | 118 |
| Coaches & Managers List | 119 |
| BNJCA Points Tables – Under 13 to Open | 122 |
| REPRESENTATIVE PLAYER DEVELOPMENT COMPETITIONS – BNJCA | |
| Honour Board Under 12 to Open – Top 10 Tables, Centuries, Half-Centuries, 5 Fors, Hat Tricks | |
| Honour Board Junior Girls Under 12 to Under 16 | |
| PLAYER STATISTICS – Under 12 to Open | |
| PLAYER STATISTICS – Junior Girls Grades | |
| INDIVIDUAL TROPHIES – Under 12 to Open | |
| PLAYER TEAM LISTS – Modified Rules Under 8 to Under 11 | 153 |
| JUNIOR GRADES – ALL TIME RECORDS | |
| Premierships & Club Championships | 157 |
| TOP 10 ALL-TIME PERFORMER TABLES – Under 11 to Open | |

OFFICE BEARERS & COMMITTEES – 2022/23

PATRONPRESIDENTVICE-PRESIDENTSAR Border AORP Easton OAMWG Chapman, KE Dudgeon

CHAIRMAN OF THE EXECUTIVE

GW (Grant) Mitchell

HONORARY SECRETARY

PN (Pat) Culpan

HONORARY ASSISTANT SECRETARY

RJA (Bob) Donker, RD (Rufus) Gandhi

HONORARY TREASURER

MT (Mark) Jones

EXECUTIVE COMMITTEE

RAJ Anderson, SJ Gode, MG Walter, J O'Neill, CN Lewis, L Collier, SA Rees, CJ Lanagan.

QCA DELEGATES

PN Culpan & GW Mitchell

CONDUCT OFFICER

SJ (Steve) Gode

SPONSORSHIP MANAGER

MG (Matt) Walter

GROUNDS HIRING OFFICER

GW (Grant) Mitchell

ADMINISTRATORS

BOOKKEEPER PD (Peter) Kent

A (Amy) Lee

JUNIOR MANAGEMENT COMMITTEE

CF Kempnich (Chairman & Juniors Director of Coaching), KJ Willis (Secretary, Game Development, All-Abilities Co-ordinator), CR Willis (BNJCA Delegate),
A Lee (Junior Registrar & U8 Co-ordinator), DJ Malone (Treasurer), B Sweeney (Equipment Officer), M Wren (Assistant Equipment Officer), J Dellit,
WR Hamburger (Bluecard Officer), P Tinetti (Girls Cricket Co-ordinator), Y Ferguson (U9 Co-ordinator), H Booth (U10 Co-ordinator), K Greig (U11 Co-ordinator),
R Carey (U12 Co-ordinator), K Laughton (U13 Co-ordinator), A Mercer (U14 & U15 Co-ordinator), J Gordon (Open Co-ordinator).

MEN'S CRICKET COMMITTEE

JB (Brett) Neill (Chairman), MG (Matthew) Walter, CF (Clinton) Kempnich, TB (Tom) Gibson, LW (Luke) Feldman, JS (Jim) Johnston, SJ (Steve) Gode.

WOMEN'S CRICKET COMMITTEE

CN (Christie) Lewis (Chair), CR (Christina) Coulson, LK (Lexie) Muller, P (Peter) Ryan, MA (Meg) Doohan, P (Phil) Tinetti.

MEMBER PROTECTION INFORMATION OFFICERS

KJ (Karen) Willis, J (Jo) O'Neill, M (Marie) Bond.

VDCC SUPPORTER'S ASSOCIATION

CJ Lanagan (President), S Easton (Secretary), RP Easton, JH Dawes, MJ Weir.

ANNUAL REPORT COMMITTEE

PD Kent (Editor), PN Culpan (Major Contributor).

STATISTICIANS & RECORDS KEEPERS

PN Culpan (Seniors Statistics & Records), GE Ball (Assistant Senior Statistics & Records), A Lee (Juniors Statistics & Records)

WEBMASTER

PN (Pat) Culpan

FIRST GRADE SCORER

PN (Pat) Culpan

FIRST GRADE MANAGER

J (Jim) Shinnick

GRADING COMMITTEE (selected senior teams for Round 1)

MP (Matt) Du Payne, PJ (Peter) Drinnen, CF (Clinton) Kempnich, RJA (Bob) Donker, BJ (Brad) Murphy.

SELECTION COMMITTEE (selected senior teams during the season)

MP (Matt) Du Payne (Chairman), BJ (Brad) Murphy, team captains.

LIFE MEMBERS

| RP Easton OAM | 1965 | JM Stoddart | 1993 | RK Retell | 2006 |
|---------------|------|---------------|------|---------------|------|
| DG Kirkman | 1967 | CG Murphy | 1995 | PD Kent | 2007 |
| CR Leggat | 1969 | RJM Crawford | 1996 | PN Culpan | 2008 |
| WG Chapman | 1972 | AB Henschell | 1997 | SC Fitzgerald | 2010 |
| PW Muspratt | 1975 | DL Walker | 1998 | GC Brown | 2011 |
| KE Dudgeon | 1979 | IJ Reeves OAM | 2000 | MR Somerville | 2012 |
| FM Francke | 1980 | DK Hickey | 2001 | GW Mitchell | 2014 |
| RG Perrett | 1987 | DA Connell | 2002 | RAJ Anderson | 2015 |
| GK Moore | 1988 | CF Kempnich | 2003 | JW Shinnick | 2018 |
| RA Cowles | 1991 | KG Tuite | 2004 | | |
| MB Irwin | 1992 | ML Dudgeon | 2005 | | |

HONORARY MEMBER SM Hunt 1997

L Shinnick 2018

COACHING PANEL

| PD (Peter) Drinnen | Director of Coaching |
|-----------------------|---------------------------------|
| BJ (Brad) Murphy | Men's Cricket Coach |
| DP (Derek) Heilbronn | Under 17 Lord's Taverners Coach |
| CF (Clinton) Kempnich | Juniors Director of Coaching |
| LJ (Leteysha) Randall | Women's Cricket Coach |

SENIOR TEAM CAPTAINS

| SENIOR TEAM CAI TAINS | | | |
|-----------------------------------|--|--|--|
| First Grade: | JS (Josh) Neill | | |
| Second Grade: | EC (Eduard) Venter | | |
| Third Grade: | KA (Kade) Horan | | |
| Fourth Grade: | MR (Mitchell) Pickford | | |
| Fifth Grade: | J (Jason) Nowlan & JS (James) Johnston | | |
| Sixth Grade (No. 1): | FL (Fergus) Rees | | |
| Sixth Grade (No. 2): | MJ (Matt) Sheather | | |
| C1 Sub Districts: | SJ (Steve) Gode | | |
| Under 19 Grade Male | HD (Hugh) Weibgen | | |
| Under 19 Grade Female | HR (Holly) Hogan & MM (Meghan) McCartney | | |
| Under 17 Lord's Taverners Grade: | JS (Jayden) Draper | | |
| Women's 1st Grade | KJ (Kira) Holmes | | |
| Women's 2nd Grade | EG (Eden) Colen | | |
| Over 40's Grade (No. 1) | MG (Mark) Horswill | | |
| Over 40's Grade (No. 2) | AJ (Tony) Brown | | |
| Sub Districts 50 Over Competition | RJ Bailey, MJ Sheather, JW Durkin & NA Parrott | | |
| Sub-Districts T20 Competition | MD (Michael) Cook | | |



Men's First Grade prior to play against Wynnum-Manly at Bill Albury Oval.

SEASON RESULTS SUMMARY 2022/23

PREMIERS

First Grade Two Day Competition (Cam Battersby Cup) First Grade One-Day Competition (John McKnoulty Cup) First Grade Twenty20 Competition (Tom Veivers Cup)

Second Grade Two Day Competition Second Grade One-Day Competition Second Grade Twenty20 Competition

Third Grade Two Day Competition (Norm McMahon Shield)
Third Grade One-Day Competition

Fourth Grade Two Day Competition (Bob Spence Shield)

Fourth Grade One-Day Competition

Fifth Grade Two Day Competition (Roy Tanner Shield)

Fifth Grade One-Day Competition

Sixth Grade Two Day Competition (WEP Harris Shield)

Sixth Grade One-Day Competition

C1 Sub Districts

Mel Lowings Cup (One-Day Competition) Kookaburra Cup (Twenty20 Competition)

Under 19 One-Day Competition (Male)

Under 17 Grade Lord's Taverners (Lew Cooper Cup) Katherine Raymont Shield One Day Competition Katherine Raymont Shield Twenty20 Competition

Jodie Fields Shield

Kirby Short Cup (Under 19 Female) Paul Pink Shield (Under 15 Female)

Over 40's Competition

Redlands Gold Coast Gold Coast South Brisbane

University of Queensland Northern Suburbs

Northern Suburbs Sandgate Redcliffe Northern Suburbs Western Suburbs

South Brisbane South Brisbane Valley (1)

South Brisbane Wellington Point Mansfield Lions Maratha Warriors

Valley

Western Suburbs University of Queensland University of Queensland

Western Suburbs Wynnum-Manly Western Suburbs Ipswich

MINOR PREMIERS (Valley positions and points are also listed)

| Grade | Minor Premiers | Points | VDCC Position | VDCC Points |
|--|--------------------------|--------|---|-------------------|
| First (The Damien Mullins Cup - Overall) | Northern Suburbs | 182.25 | 8th | 133.50 |
| First (Sci-Fleet Motors Two Day Competition) | University of Queensland | 162.25 | 10th | 111.50 |
| First (Kookaburra One Day Competition) | Northern Suburbs | 15.00 | 2nd | 15.00 (lower NRR) |
| First (KFC T20 Max) | Northern Suburbs | 14.00 | 10th | 4.00 |
| Second (Overall) | South Brisbane | 190.00 | 9th | 113.50 |
| Second (Two Day Competition) | South Brisbane | 184.00 | 9th | 190.50 |
| Second (One-Day Competition) | Gold Coast | 15.00 | 7th | 4.00 |
| Second (Twenty20) | Redlands | 10.00 | 6th (S/W Pool) | 0.00 |
| Third (Two Day Competition) | Northern Suburbs | 127.71 | 6th | 89.84 |
| Third (One-Day Competition) | University of Queensland | 21.00 | 2nd (S/W Pool) | 17.00 |
| Fourth (Two Day Competition) | South Brisbane | 127.10 | 4th | 119.32 |
| Fourth (One-Day Competition) | Western Suburbs | 17.00 | 3rd (S/W Pool) | 11.00 |
| Fifth (Two Day Competition) | Northern Suburbs | 149.33 | 5th | 93.57 |
| Fifth (One-Day Competition) | Toombul | 18.00 | 2nd (S/W Pool) | 16.00 |
| Sixth (Two Day Competition) | Redlands | 132.47 | (1) = 2nd | 127.57 |
| Situa (1 we Buy Competition) | Treditands . | 102 | (2) = 7th | 78.28 |
| Sixth (One-Day Competition) | South Brisbane | 19.00 | (2) = 3rd (S/W Pool) $(1) = 5th (S/W Pool)$ | 11.00 6.00 |
| C1 Sub Districts | Bracken Ridge | 128.27 | 3rd | 69.47 |
| Mel Lowings Cup (One-Day Competition) | Mansfield Lions | 29.00 | 6th | 8.00 |
| Kookaburra Cup (Twenty20) | Brisbane Legends Lions | 26.00 | 11th | 11.00 |
| U19 (One Day Competition) | Northern Suburbs | 23.00 | 1st (in S/W Zone) | 17.00 |
| U17 Lord's Taverners | Western Suburbs | 39.00 | 3rd | 34.00 |
| Over 40's | Ipswich | 26.00 | (2) = 5th | 15.00 |
| | 1 | | (1) = 7th | 10.00 |
| First (Katherine Raymont Shield) – 1 Day | Sunshine Coast | 58.00 | 3rd | 45.00 |
| First (Katherine Raymont Shield) – T20 | Valley | 25.00 | Minor Premiers | |
| Second (Jodie Fields Shield) – 1 Day | Western Suburbs | 53.00 | 7th | 29.00 |
| Second (Jodie Fields Shield) – T20 | Wynnum-Manly | 18.00 | 5th | 11.00 |
| Kirby Short Cup (Under 19 Female) | University of Queensland | 10.00 | 6th | 6.00 |
| Paul Pink Shield (Under 15 Female) | Western Suburbs | 12.00 | 8th | 4.00 |



Reconciliation Round - Adrian Coolwell in the Barefoot Circle with Women's First Grade and University.

HONOUR BOARD – 1897/98 to 2022/23

| DATEDO | ., | 1000.00 | D.C. 11 . | 1005 | CT M |
|---|--|--|---|--|---|
| PATRO | | 1998-09 | JM Stoddart | 1925 | CL Mossop |
| 1897-04 | Sir SW Griffith | 2009-11 | CS Baldwin | 1927 | LPD O'Connor |
| 1905-07 | Sir PA Cooper | 2011-12 | PN Culpan | 1927 | FA Short |
| 1908-48 | TC Beirne | 2012-21 | GW Mitchell | 1929 | E Colwell |
| 1949-59 | PJ Conway | 2021- | PN Culpan | 1934 | Sir LO Wilson |
| 1960-62 | AJ Lynch | TREASU | IDED | 1936 | R Woodruffe |
| 1963-74 | AC Dibdin OBE | | | 1937 | EG White |
| 1975 | KLM Mossop | 1897-04 | BR Bale | 1938 | VF Thomas |
| 1976-97 | JT Harten | 1905-06 | WB Hill | 1940 | KLM Mossop |
| 1997-99 | FA Vidler | 1907-08 | WB Bruce | 1941 | C Robinson |
| 1999- | AR Border AO | 1909 | WB Hill | 1943 | CR Johnson |
| DDECID | ENG | 1910-? | CM Davis | 1944 | PJ Frawley |
| PRESID | | 1921-22 | AE Gillies | 1945 | HG Hunter |
| 1897-02 | J McMaster | 1923-24 | FG Power | 1946 | JS Scott |
| 1903-04 | TC Beirne | 1925 | E Colwell | 1947 | AB Mossop |
| 1905 | BR Bale | 1926-28 | T Chellingworth | 1949 | MH Mossop |
| 1906-07 | TC Beirne | 1929-35 | VR Gray | 1950 | F Flynn |
| 1908-22 | G Down | 1936-39 | BRD O'Connor | 1951 | AC Rogers OBE |
| 1922-23 | EG White | 1940 | JS Scott | 1952 | CR Richards |
| 1924-32 | J Clark | 1941 | KLM Mossop | 1953 | FJ Oberthur |
| 1933-42 | EG White | 1942-43 | VF Thomas | 1956 | NT McMahon OAM |
| 1943-48 | PJ Conway | 1944-60 | AC Rogers OBE | 1957 | CR Cuthbertson |
| 1949-65 | F Flynn | 1961-72 | DG Kirkman | 1958 | JT Harten |
| 1966-74 | KLM Mossop | 1973-82 | FM Francke | 1959 | FA Vidler |
| 1975-92 | NT McMahon OAM | 1982 | GD Harvey | 1960 | RM Levy |
| 1992-93 | WG Chapman | 1983-85 | DG Kirkman | 1961 | WE Nolan |
| 1993- | RP Easton OAM | 1986-90 | RG Perrett | 1962 | RD Haupt |
| VICE D | RESIDENT | 1990-96 | RJM Crawford | 1964 | LS Jones |
| | | 1996-98 | BJ Irwin | 1965 | RP Easton OAM |
| 1998-18 | GD Trivett | 1998-07 | MB Irwin | 1966 | С Ноу |
| 1999- | WG Chapman | 2007-09 | PD Kent | 1967 | DG Kirkman |
| 1999- | KE Dudgeon | 2009-11 | PN Culpan | 1969 | CR Leggat |
| CHAIR | MAN | 2011-13 | MT Jones | 1970 | VW Holland |
| 1922-32 | CL Mossop | 2013-14 | PD Sherman | 1972 | WG Chapman |
| 1933-36 | LPD O'Connor | 2014-16 | PN Culpan | 1973 | UD Thorne |
| 1937-49 | PJ Frawley | 2016- | MT Jones | 1974 | SJ Ryan |
| | 1 J 1 Idwicy | | | 1975 | PW Muspratt |
| 1950-52 | MH Mosson | ACCICT | A NIT CECDETA DV | 1973 | i w wiuspian |
| 1950-52 1953-62 | MH Mossop | | ANT SECRETARY | 1976 | GE Baldwin |
| 1953-62 | KLM Mossop | 1901 | JT Corrigan | | - |
| 1953-62 1963-74 | KLM Mossop NT McMahon OAM | 1901 1923-25 | JT Corrigan SW Ayres | 1976 1978 1979 | GE Baldwin |
| 1953-62 1963-74 1975-87 | KLM Mossop NT McMahon OAM UD Thorne | 1901 1923-25 1925-26 | JT Corrigan SW Ayres T Chellingworth | 1976 1978 | GE Baldwin RJO Herring |
| 1953-62 1963-74 1975-87 1987-90 | KLM Mossop NT McMahon OAM UD Thorne EL Graham | 1901 1923-25 1925-26 1948-50 | JT Corrigan SW Ayres T Chellingworth KF Johnson | 1976 1978 1979 | GE Baldwin RJO Herring KE Dudgeon |
| 1953-62 1963-74 1975-87 1987-90 1990-91 | KLM Mossop NT McMahon OAM UD Thorne EL Graham PE Davis | 1901 1923-25 1925-26 1948-50 1950-52 | JT Corrigan SW Ayres T Chellingworth KF Johnson K Brady | 1976 1978 1979 1980 | GE Baldwin RJO Herring KE Dudgeon FM Francke RG Perrett GK Moore |
| 1953-62 1963-74 1975-87 1987-90 1990-91 1991-97 | KLM Mossop NT McMahon OAM UD Thorne EL Graham PE Davis CG Murphy | 1901 1923-25 1925-26 1948-50 1950-52 1952-53 | JT Corrigan SW Ayres T Chellingworth KF Johnson K Brady C Duncan | 1976 1978 1979 1980 1987 1988 1991 | GE Baldwin RJO Herring KE Dudgeon FM Francke RG Perrett GK Moore RA Cowles |
| 1953-62 1963-74 1975-87 1987-90 1990-91 1991-97 1997-09 | KLM Mossop NT McMahon OAM UD Thorne EL Graham PE Davis CG Murphy JM Stoddart | 1901 1923-25 1925-26 1948-50 1950-52 1952-53 1960-62 | JT Corrigan SW Ayres T Chellingworth KF Johnson K Brady C Duncan GA Petrie | 1976 1978 1979 1980 1987 1988 1991 | GE Baldwin RJO Herring KE Dudgeon FM Francke RG Perrett GK Moore |
| 1953-62 1963-74 1975-87 1987-90 1990-91 1991-97 1997-09 2009-12 | KLM Mossop NT McMahon OAM UD Thorne EL Graham PE Davis CG Murphy JM Stoddart PD Kent | 1901 1923-25 1925-26 1948-50 1950-52 1952-53 1960-62 1962-68 | JT Corrigan SW Ayres T Chellingworth KF Johnson K Brady C Duncan GA Petrie FA Vidler | 1976 1978 1979 1980 1987 1988 1991 1992 1993 | GE Baldwin RJO Herring KE Dudgeon FM Francke RG Perrett GK Moore RA Cowles MB Irwin JM Stoddart |
| 1953-62 1963-74 1975-87 1987-90 1990-91 1991-97 1997-09 2009-12 2012-21 | KLM Mossop NT McMahon OAM UD Thorne EL Graham PE Davis CG Murphy JM Stoddart PD Kent PN Culpan | 1901 1923-25 1925-26 1948-50 1950-52 1952-53 1960-62 1962-68 1968-72 | JT Corrigan SW Ayres T Chellingworth KF Johnson K Brady C Duncan GA Petrie FA Vidler WG Chapman | 1976 1978 1979 1980 1987 1988 1991 1992 1993 1995 | GE Baldwin RJO Herring KE Dudgeon FM Francke RG Perrett GK Moore RA Cowles MB Irwin JM Stoddart CG Murphy |
| 1953-62 1963-74 1975-87 1987-90 1990-91 1991-97 1997-09 2009-12 | KLM Mossop NT McMahon OAM UD Thorne EL Graham PE Davis CG Murphy JM Stoddart PD Kent | 1901 1923-25 1925-26 1948-50 1950-52 1952-53 1960-62 1962-68 1968-72 1972-73 | JT Corrigan SW Ayres T Chellingworth KF Johnson K Brady C Duncan GA Petrie FA Vidler WG Chapman VW Holland | 1976 1978 1979 1980 1987 1988 1991 1992 1993 | GE Baldwin RJO Herring KE Dudgeon FM Francke RG Perrett GK Moore RA Cowles MB Irwin JM Stoddart CG Murphy RJM Crawford |
| 1953-62 1963-74 1975-87 1987-90 1990-91 1991-97 1997-09 2009-12 2012-21 | KLM Mossop NT McMahon OAM UD Thorne EL Graham PE Davis CG Murphy JM Stoddart PD Kent PN Culpan GW Mitchell | 1901 1923-25 1925-26 1948-50 1950-52 1952-53 1960-62 1962-68 1968-72 1972-73 1973-75 | JT Corrigan SW Ayres T Chellingworth KF Johnson K Brady C Duncan GA Petrie FA Vidler WG Chapman VW Holland DC Meldrum | 1976 1978 1979 1980 1987 1988 1991 1992 1993 1995 1996 1997 | GE Baldwin RJO Herring KE Dudgeon FM Francke RG Perrett GK Moore RA Cowles MB Irwin JM Stoddart CG Murphy RJM Crawford AB Henschell |
| 1953-62 1963-74 1975-87 1987-90 1990-91 1991-97 1997-09 2009-12 2012-21 2021- | KLM Mossop NT McMahon OAM UD Thorne EL Graham PE Davis CG Murphy JM Stoddart PD Kent PN Culpan GW Mitchell | 1901 1923-25 1925-26 1948-50 1950-52 1952-53 1960-62 1962-68 1968-72 1972-73 1973-75 | JT Corrigan SW Ayres T Chellingworth KF Johnson K Brady C Duncan GA Petrie FA Vidler WG Chapman VW Holland DC Meldrum VW Holland | 1976 1978 1979 1980 1987 1988 1991 1992 1993 1995 1996 | GE Baldwin RJO Herring KE Dudgeon FM Francke RG Perrett GK Moore RA Cowles MB Irwin JM Stoddart CG Murphy RJM Crawford |
| 1953-62 1963-74 1975-87 1987-90 1990-91 1991-97 1997-09 2009-12 2012-21 2021- SECRE | KLM Mossop NT McMahon OAM UD Thorne EL Graham PE Davis CG Murphy JM Stoddart PD Kent PN Culpan GW Mitchell | 1901 1923-25 1925-26 1948-50 1950-52 1952-53 1960-62 1962-68 1968-72 1972-73 1973-75 1975-80 1982-84 | JT Corrigan SW Ayres T Chellingworth KF Johnson K Brady C Duncan GA Petrie FA Vidler WG Chapman VW Holland DC Meldrum VW Holland WG Chapman | 1976 1978 1979 1980 1987 1988 1991 1992 1993 1995 1996 1997 1998 1999 | GE Baldwin RJO Herring KE Dudgeon FM Francke RG Perrett GK Moore RA Cowles MB Irwin JM Stoddart CG Murphy RJM Crawford AB Henschell |
| 1953-62 1963-74 1975-87 1987-90 1990-91 1991-97 1997-09 2009-12 2012-21 2021- SECRE 1 | KLM Mossop NT McMahon OAM UD Thorne EL Graham PE Davis CG Murphy JM Stoddart PD Kent PN Culpan GW Mitchell FARY A Smith | 1901 1923-25 1925-26 1948-50 1950-52 1952-53 1960-62 1962-68 1968-72 1972-73 1973-75 1975-80 1982-84 1984-85 | JT Corrigan SW Ayres T Chellingworth KF Johnson K Brady C Duncan GA Petrie FA Vidler WG Chapman VW Holland DC Meldrum VW Holland WG Chapman MB Irwin | 1976 1978 1979 1980 1987 1988 1991 1992 1993 1995 1996 1997 1998 1999 2000 | GE Baldwin RJO Herring KE Dudgeon FM Francke RG Perrett GK Moore RA Cowles MB Irwin JM Stoddart CG Murphy RJM Crawford AB Henschell DL Walker GD Trivett IJ Reeves OAM |
| 1953-62 1963-74 1975-87 1987-90 1990-91 1991-97 1997-09 2009-12 2012-21 2021- SECRE 1 1897 1898 | KLM Mossop NT McMahon OAM UD Thorne EL Graham PE Davis CG Murphy JM Stoddart PD Kent PN Culpan GW Mitchell FARY A Smith GL Eves | 1901 1923-25 1925-26 1948-50 1950-52 1952-53 1960-62 1962-68 1968-72 1972-73 1973-75 1975-80 1982-84 1984-85 1985-92 | JT Corrigan SW Ayres T Chellingworth KF Johnson K Brady C Duncan GA Petrie FA Vidler WG Chapman VW Holland DC Meldrum VW Holland WG Chapman MB Irwin JM Stoddart | 1976 1978 1979 1980 1987 1988 1991 1992 1993 1995 1996 1997 1998 1999 2000 2001 | GE Baldwin RJO Herring KE Dudgeon FM Francke RG Perrett GK Moore RA Cowles MB Irwin JM Stoddart CG Murphy RJM Crawford AB Henschell DL Walker GD Trivett IJ Reeves OAM DK Hickey |
| 1953-62 1963-74 1975-87 1987-90 1990-91 1991-97 1997-09 2009-12 2012-21 2021- SECRE 1897 1898 1899-00 | KLM Mossop NT McMahon OAM UD Thorne EL Graham PE Davis CG Murphy JM Stoddart PD Kent PN Culpan GW Mitchell FARY A Smith GL Eves JT Corrigan | 1901 1923-25 1925-26 1948-50 1950-52 1952-53 1960-62 1962-68 1968-72 1972-73 1973-75 1975-80 1982-84 1984-85 1985-92 1992-93 | JT Corrigan SW Ayres T Chellingworth KF Johnson K Brady C Duncan GA Petrie FA Vidler WG Chapman VW Holland DC Meldrum VW Holland WG Chapman MB Irwin JM Stoddart RA Cowles | 1976 1978 1979 1980 1987 1988 1991 1992 1993 1995 1996 1997 1998 1999 2000 2001 2002 | GE Baldwin RJO Herring KE Dudgeon FM Francke RG Perrett GK Moore RA Cowles MB Irwin JM Stoddart CG Murphy RJM Crawford AB Henschell DL Walker GD Trivett IJ Reeves OAM DK Hickey DA Connell |
| 1953-62 1963-74 1975-87 1987-90 1990-91 1991-97 1997-09 2009-12 2012-21 2021- SECRE 1897 1898 1899-00 1901-02 | KLM Mossop NT McMahon OAM UD Thorne EL Graham PE Davis CG Murphy JM Stoddart PD Kent PN Culpan GW Mitchell FARY A Smith GL Eves JT Corrigan PJ Maher | 1901 1923-25 1925-26 1948-50 1950-52 1952-53 1960-62 1962-68 1968-72 1972-73 1973-75 1975-80 1982-84 1984-85 1985-92 1992-93 1994-99 | JT Corrigan SW Ayres T Chellingworth KF Johnson K Brady C Duncan GA Petrie FA Vidler WG Chapman VW Holland DC Meldrum VW Holland WG Chapman MB Irwin JM Stoddart RA Cowles DK Hickey | 1976 1978 1979 1980 1987 1988 1991 1992 1993 1995 1996 1997 1998 1999 2000 2001 2002 2003 | GE Baldwin RJO Herring KE Dudgeon FM Francke RG Perrett GK Moore RA Cowles MB Irwin JM Stoddart CG Murphy RJM Crawford AB Henschell DL Walker GD Trivett IJ Reeves OAM DK Hickey DA Connell CF Kempnich |
| 1953-62 1963-74 1975-87 1987-90 1990-91 1991-97 1997-09 2009-12 2012-21 2021- SECRE 1897 1898 1899-00 1901-02 1903-05 | KLM Mossop NT McMahon OAM UD Thorne EL Graham PE Davis CG Murphy JM Stoddart PD Kent PN Culpan GW Mitchell FARY A Smith GL Eves JT Corrigan PJ Maher WF Kenny | 1901 1923-25 1925-26 1948-50 1950-52 1952-53 1960-62 1962-68 1968-72 1972-73 1973-75 1975-80 1982-84 1984-85 1985-92 1992-93 1994-99 2000-03 | JT Corrigan SW Ayres T Chellingworth KF Johnson K Brady C Duncan GA Petrie FA Vidler WG Chapman VW Holland DC Meldrum VW Holland WG Chapman MB Irwin JM Stoddart RA Cowles DK Hickey DW Moorhouse | 1976 1978 1979 1980 1987 1988 1991 1992 1993 1995 1996 1997 1998 1999 2000 2001 2002 2003 2004 | GE Baldwin RJO Herring KE Dudgeon FM Francke RG Perrett GK Moore RA Cowles MB Irwin JM Stoddart CG Murphy RJM Crawford AB Henschell DL Walker GD Trivett IJ Reeves OAM DK Hickey DA Connell CF Kempnich KG Tuite |
| 1953-62 1963-74 1975-87 1987-90 1990-91 1991-97 1997-09 2009-12 2012-21 2021- SECRE 1897 1898 1899-00 1901-02 1903-05 1906 | KLM Mossop NT McMahon OAM UD Thorne EL Graham PE Davis CG Murphy JM Stoddart PD Kent PN Culpan GW Mitchell FARY A Smith GL Eves JT Corrigan PJ Maher WF Kenny JT Corrigan | 1901 1923-25 1925-26 1948-50 1950-52 1952-53 1960-62 1962-68 1968-72 1972-73 1973-75 1975-80 1982-84 1984-85 1985-92 1992-93 1994-99 2000-03 2004-10 | JT Corrigan SW Ayres T Chellingworth KF Johnson K Brady C Duncan GA Petrie FA Vidler WG Chapman VW Holland DC Meldrum VW Holland WG Chapman MB Irwin JM Stoddart RA Cowles DK Hickey DW Moorhouse JG Dellit | 1976 1978 1979 1980 1987 1988 1991 1992 1993 1995 1996 1997 1998 1999 2000 2001 2002 2003 2004 2005 | GE Baldwin RJO Herring KE Dudgeon FM Francke RG Perrett GK Moore RA Cowles MB Irwin JM Stoddart CG Murphy RJM Crawford AB Henschell DL Walker GD Trivett IJ Reeves OAM DK Hickey DA Connell CF Kempnich KG Tuite ML Dudgeon |
| 1953-62 1963-74 1975-87 1987-90 1990-91 1991-97 1997-09 2009-12 2012-21 2021- SECRE 1897 1898 1899-00 1901-02 1903-05 1906 1907 | KLM Mossop NT McMahon OAM UD Thorne EL Graham PE Davis CG Murphy JM Stoddart PD Kent PN Culpan GW Mitchell FARY A Smith GL Eves JT Corrigan PJ Maher WF Kenny JT Corrigan DJ Corrigan | 1901 1923-25 1925-26 1948-50 1950-52 1952-53 1960-62 1962-68 1968-72 1972-73 1973-75 1975-80 1982-84 1984-85 1985-92 1992-93 1994-99 2000-03 2004-10 2010-14 | JT Corrigan SW Ayres T Chellingworth KF Johnson K Brady C Duncan GA Petrie FA Vidler WG Chapman VW Holland DC Meldrum VW Holland WG Chapman MB Irwin JM Stoddart RA Cowles DK Hickey DW Moorhouse JG Dellit KG Tuite | 1976 1978 1979 1980 1987 1988 1991 1992 1993 1995 1996 1997 1998 1999 2000 2001 2002 2003 2004 2005 2006 | GE Baldwin RJO Herring KE Dudgeon FM Francke RG Perrett GK Moore RA Cowles MB Irwin JM Stoddart CG Murphy RJM Crawford AB Henschell DL Walker GD Trivett IJ Reeves OAM DK Hickey DA Connell CF Kempnich KG Tuite ML Dudgeon RK Retell |
| 1953-62 1963-74 1975-87 1987-90 1990-91 1991-97 1997-09 2009-12 2012-21 2021- SECRE 1897 1898 1899-00 1901-02 1903-05 1906 1907 1908 | KLM Mossop NT McMahon OAM UD Thorne EL Graham PE Davis CG Murphy JM Stoddart PD Kent PN Culpan GW Mitchell FARY A Smith GL Eves JT Corrigan PJ Maher WF Kenny JT Corrigan DJ Corrigan WB Hill | 1901 1923-25 1925-26 1948-50 1950-52 1952-53 1960-62 1962-68 1968-72 1972-73 1973-75 1975-80 1982-84 1984-85 1985-92 1992-93 1994-99 2000-03 2004-10 2010-14 2014-17 | JT Corrigan SW Ayres T Chellingworth KF Johnson K Brady C Duncan GA Petrie FA Vidler WG Chapman VW Holland DC Meldrum VW Holland WG Chapman MB Irwin JM Stoddart RA Cowles DK Hickey DW Moorhouse JG Dellit KG Tuite JM Dascombe | 1976 1978 1979 1980 1987 1988 1991 1992 1993 1995 1996 1997 1998 1999 2000 2001 2002 2003 2004 2005 2006 2007 | GE Baldwin RJO Herring KE Dudgeon FM Francke RG Perrett GK Moore RA Cowles MB Irwin JM Stoddart CG Murphy RJM Crawford AB Henschell DL Walker GD Trivett IJ Reeves OAM DK Hickey DA Connell CF Kempnich KG Tuite ML Dudgeon RK Retell PD Kent |
| 1953-62 1963-74 1975-87 1987-90 1990-91 1991-97 1997-09 2009-12 2012-21 2021- SECRE 1897 1898 1899-00 1901-02 1903-05 1906 1907 1908 1909 | KLM Mossop NT McMahon OAM UD Thorne EL Graham PE Davis CG Murphy JM Stoddart PD Kent PN Culpan GW Mitchell FARY A Smith GL Eves JT Corrigan PJ Maher WF Kenny JT Corrigan DJ Corrigan WB Hill EG Manson | 1901 1923-25 1925-26 1948-50 1950-52 1952-53 1960-62 1962-68 1968-72 1972-73 1973-75 1975-80 1982-84 1984-85 1985-92 1992-93 1994-99 2000-03 2004-10 2010-14 2014-17 2017-19 | JT Corrigan SW Ayres T Chellingworth KF Johnson K Brady C Duncan GA Petrie FA Vidler WG Chapman VW Holland DC Meldrum VW Holland WG Chapman MB Irwin JM Stoddart RA Cowles DK Hickey DW Moorhouse JG Dellit KG Tuite JM Dascombe GY Bristow | 1976 1978 1979 1980 1987 1988 1991 1992 1993 1995 1996 1997 1998 1999 2000 2001 2002 2003 2004 2005 2006 2007 2008 | GE Baldwin RJO Herring KE Dudgeon FM Francke RG Perrett GK Moore RA Cowles MB Irwin JM Stoddart CG Murphy RJM Crawford AB Henschell DL Walker GD Trivett IJ Reeves OAM DK Hickey DA Connell CF Kempnich KG Tuite ML Dudgeon RK Retell PD Kent PN Culpan |
| 1953-62 1963-74 1975-87 1987-90 1990-91 1991-97 1997-09 2009-12 2012-21 2021- SECRE 1897 1898 1899-00 1901-02 1903-05 1906 1907 1908 1909 1910 | KLM Mossop NT McMahon OAM UD Thorne EL Graham PE Davis CG Murphy JM Stoddart PD Kent PN Culpan GW Mitchell FARY A Smith GL Eves JT Corrigan PJ Maher WF Kenny JT Corrigan DJ Corrigan WB Hill EG Manson HN Panton/ OA Davenport | 1901 1923-25 1925-26 1948-50 1950-52 1952-53 1960-62 1962-68 1968-72 1972-73 1973-75 1975-80 1982-84 1984-85 1985-92 1992-93 1994-99 2000-03 2004-10 2010-14 2014-17 | JT Corrigan SW Ayres T Chellingworth KF Johnson K Brady C Duncan GA Petrie FA Vidler WG Chapman VW Holland DC Meldrum VW Holland WG Chapman MB Irwin JM Stoddart RA Cowles DK Hickey DW Moorhouse JG Dellit KG Tuite JM Dascombe | 1976 1978 1979 1980 1987 1988 1991 1992 1993 1995 1996 1997 1998 1999 2000 2001 2002 2003 2004 2005 2006 2007 2008 2010 | GE Baldwin RJO Herring KE Dudgeon FM Francke RG Perrett GK Moore RA Cowles MB Irwin JM Stoddart CG Murphy RJM Crawford AB Henschell DL Walker GD Trivett IJ Reeves OAM DK Hickey DA Connell CF Kempnich KG Tuite ML Dudgeon RK Retell PD Kent PN Culpan SC Fitzgerald |
| 1953-62 1963-74 1975-87 1987-90 1990-91 1991-97 1997-09 2009-12 2012-21 2021- SECRE 1897 1898 1899-00 1901-02 1903-05 1906 1907 1908 1909 1910 1911 1914-15 1921-24 | KLM Mossop NT McMahon OAM UD Thorne EL Graham PE Davis CG Murphy JM Stoddart PD Kent PN Culpan GW Mitchell FARY A Smith GL Eves JT Corrigan PJ Maher WF Kenny JT Corrigan DJ Corrigan WB Hill EG Manson HN Panton/ OA Davenport OA Davenport BRF Shaw FG Power | 1901 1923-25 1925-26 1948-50 1950-52 1952-53 1960-62 1962-68 1968-72 1972-73 1973-75 1975-80 1982-84 1984-85 1985-92 1992-93 1994-99 2000-03 2004-10 2010-14 2014-17 2017-19 2019- | JT Corrigan SW Ayres T Chellingworth KF Johnson K Brady C Duncan GA Petrie FA Vidler WG Chapman VW Holland DC Meldrum VW Holland WG Chapman MB Irwin JM Stoddart RA Cowles DK Hickey DW Moorhouse JG Dellit KG Tuite JM Dascombe GY Bristow | 1976 1978 1979 1980 1987 1988 1991 1992 1993 1995 1996 1997 1998 1999 2000 2001 2002 2003 2004 2005 2006 2007 2008 2010 2011 | GE Baldwin RJO Herring KE Dudgeon FM Francke RG Perrett GK Moore RA Cowles MB Irwin JM Stoddart CG Murphy RJM Crawford AB Henschell DL Walker GD Trivett IJ Reeves OAM DK Hickey DA Connell CF Kempnich KG Tuite ML Dudgeon RK Retell PD Kent PN Culpan SC Fitzgerald GC Brown |
| 1953-62 1963-74 1975-87 1987-90 1990-91 1991-97 1997-09 2009-12 2012-21 2021- SECRE 1 1897 1898 1899-00 1901-02 1903-05 1906 1907 1908 1909 1910 1911 | KLM Mossop NT McMahon OAM UD Thorne EL Graham PE Davis CG Murphy JM Stoddart PD Kent PN Culpan GW Mitchell FARY A Smith GL Eves JT Corrigan PJ Maher WF Kenny JT Corrigan DJ Corrigan WB Hill EG Manson HN Panton/ OA Davenport OA Davenport BRF Shaw | 1901 1923-25 1925-26 1948-50 1950-52 1952-53 1960-62 1962-68 1968-72 1972-73 1973-75 1975-80 1982-84 1984-85 1985-92 1992-93 1994-99 2000-03 2004-10 2010-14 2014-17 2017-19 2019- | JT Corrigan SW Ayres T Chellingworth KF Johnson K Brady C Duncan GA Petrie FA Vidler WG Chapman VW Holland DC Meldrum VW Holland WG Chapman MB Irwin JM Stoddart RA Cowles DK Hickey DW Moorhouse JG Dellit KG Tuite JM Dascombe GY Bristow RJA Donker | 1976 1978 1979 1980 1987 1988 1991 1992 1993 1995 1996 1997 1998 1999 2000 2001 2002 2003 2004 2005 2006 2007 2008 2010 2011 2012 | GE Baldwin RJO Herring KE Dudgeon FM Francke RG Perrett GK Moore RA Cowles MB Irwin JM Stoddart CG Murphy RJM Crawford AB Henschell DL Walker GD Trivett IJ Reeves OAM DK Hickey DA Connell CF Kempnich KG Tuite ML Dudgeon RK Retell PD Kent PN Culpan SC Fitzgerald GC Brown MR Somerville |
| 1953-62 1963-74 1975-87 1987-90 1990-91 1991-97 1997-09 2009-12 2012-21 2021- SECRE 1 897 1898 1899-00 1901-02 1903-05 1906 1907 1908 1909 1910 1911 1914-15 1921-24 1925-31 1932-34 | KLM Mossop NT McMahon OAM UD Thorne EL Graham PE Davis CG Murphy JM Stoddart PD Kent PN Culpan GW Mitchell FARY A Smith GL Eves JT Corrigan PJ Maher WF Kenny JT Corrigan DJ Corrigan WB Hill EG Manson HN Panton/ OA Davenport OA Davenport BRF Shaw FG Power E Colwell AJ Synott | 1901 1923-25 1925-26 1948-50 1950-52 1952-53 1960-62 1962-68 1968-72 1972-73 1973-75 1975-80 1982-84 1984-85 1985-92 1992-93 1994-99 2000-03 2004-10 2010-14 2014-17 2017-19 2019- | JT Corrigan SW Ayres T Chellingworth KF Johnson K Brady C Duncan GA Petrie FA Vidler WG Chapman VW Holland DC Meldrum VW Holland WG Chapman MB Irwin JM Stoddart RA Cowles DK Hickey DW Moorhouse JG Dellit KG Tuite JM Dascombe GY Bristow RJA Donker | 1976 1978 1979 1980 1987 1988 1991 1992 1993 1995 1996 1997 1998 1999 2000 2001 2002 2003 2004 2005 2006 2007 2008 2010 2011 2012 2014 | GE Baldwin RJO Herring KE Dudgeon FM Francke RG Perrett GK Moore RA Cowles MB Irwin JM Stoddart CG Murphy RJM Crawford AB Henschell DL Walker GD Trivett IJ Reeves OAM DK Hickey DA Connell CF Kempnich KG Tuite ML Dudgeon RK Retell PD Kent PN Culpan SC Fitzgerald GC Brown MR Somerville GW Mitchell |
| 1953-62 1963-74 1975-87 1987-90 1990-91 1991-97 1997-09 2009-12 2012-21 2021- SECRE 1 897 1898 1899-00 1901-02 1903-05 1906 1907 1908 1909 1910 1911 1914-15 1921-24 1925-31 1932-34 1935-43 | KLM Mossop NT McMahon OAM UD Thorne EL Graham PE Davis CG Murphy JM Stoddart PD Kent PN Culpan GW Mitchell FARY A Smith GL Eves JT Corrigan PJ Maher WF Kenny JT Corrigan DJ Corrigan WB Hill EG Manson HN Panton/ OA Davenport OA Davenport BRF Shaw FG Power E Colwell AJ Synott CR Johnson | 1901 1923-25 1925-26 1948-50 1950-52 1952-53 1960-62 1962-68 1968-72 1972-73 1973-75 1975-80 1982-84 1984-85 1985-92 1992-93 1994-99 2000-03 2004-10 2010-14 2014-17 2017-19 2019- | JT Corrigan SW Ayres T Chellingworth KF Johnson K Brady C Duncan GA Petrie FA Vidler WG Chapman VW Holland DC Meldrum VW Holland WG Chapman MB Irwin JM Stoddart RA Cowles DK Hickey DW Moorhouse JG Dellit KG Tuite JM Dascombe GY Bristow RJA Donker EMBERS T Byrne | 1976 1978 1979 1980 1987 1988 1991 1992 1993 1995 1996 1997 1998 1999 2000 2001 2002 2003 2004 2005 2006 2007 2008 2010 2011 2012 2014 2015 | GE Baldwin RJO Herring KE Dudgeon FM Francke RG Perrett GK Moore RA Cowles MB Irwin JM Stoddart CG Murphy RJM Crawford AB Henschell DL Walker GD Trivett IJ Reeves OAM DK Hickey DA Connell CF Kempnich KG Tuite ML Dudgeon RK Retell PD Kent PN Culpan SC Fitzgerald GC Brown MR Somerville GW Mitchell RAJ Anderson |
| 1953-62 1963-74 1975-87 1987-90 1990-91 1991-97 1997-09 2009-12 2012-21 2021- SECRE 1897 1898 1899-00 1901-02 1903-05 1906 1907 1908 1909 1910 1911 1914-15 1921-24 1925-31 1932-34 1935-43 1944-45 | KLM Mossop NT McMahon OAM UD Thorne EL Graham PE Davis CG Murphy JM Stoddart PD Kent PN Culpan GW Mitchell FARY A Smith GL Eves JT Corrigan PJ Maher WF Kenny JT Corrigan DJ Corrigan WB Hill EG Manson HN Panton/ OA Davenport OA Davenport BRF Shaw FG Power E Colwell AJ Synott CR Johnson J Gannon | 1901 1923-25 1925-26 1948-50 1950-52 1952-53 1960-62 1962-68 1968-72 1972-73 1973-75 1975-80 1982-84 1984-85 1985-92 1992-93 1994-99 2000-03 2004-10 2010-14 2014-17 2017-19 2019- | JT Corrigan SW Ayres T Chellingworth KF Johnson K Brady C Duncan GA Petrie FA Vidler WG Chapman VW Holland DC Meldrum VW Holland WG Chapman MB Irwin JM Stoddart RA Cowles DK Hickey DW Moorhouse JG Dellit KG Tuite JM Dascombe GY Bristow RJA Donker EMBERS T Byrne WB Bruce | 1976 1978 1979 1980 1987 1988 1991 1992 1993 1995 1996 1997 1998 1999 2000 2001 2002 2003 2004 2005 2006 2007 2008 2010 2011 2012 2014 2015 2018 | GE Baldwin RJO Herring KE Dudgeon FM Francke RG Perrett GK Moore RA Cowles MB Irwin JM Stoddart CG Murphy RJM Crawford AB Henschell DL Walker GD Trivett IJ Reeves OAM DK Hickey DA Connell CF Kempnich KG Tuite ML Dudgeon RK Retell PD Kent PN Culpan SC Fitzgerald GC Brown MR Somerville GW Mitchell RAJ Anderson HM Easton |
| 1953-62 1963-74 1975-87 1987-90 1990-91 1991-97 1997-09 2009-12 2012-21 2021- SECRE: 1897 1898 1899-00 1901-02 1903-05 1906 1907 1908 1909 1910 1911 1914-15 1921-24 1925-31 1932-34 1935-43 1944-45 1946-48 | KLM Mossop NT McMahon OAM UD Thorne EL Graham PE Davis CG Murphy JM Stoddart PD Kent PN Culpan GW Mitchell FARY A Smith GL Eves JT Corrigan PJ Maher WF Kenny JT Corrigan DJ Corrigan WB Hill EG Manson HN Panton/ OA Davenport OA Davenport BRF Shaw FG Power E Colwell AJ Synott CR Johnson J Gannon MH Mossop | 1901 1923-25 1925-26 1948-50 1950-52 1952-53 1960-62 1962-68 1968-72 1972-73 1973-75 1975-80 1982-84 1984-85 1985-92 1992-93 1994-99 2000-03 2004-10 2010-14 2014-17 2017-19 2019- | JT Corrigan SW Ayres T Chellingworth KF Johnson K Brady C Duncan GA Petrie FA Vidler WG Chapman VW Holland DC Meldrum VW Holland WG Chapman MB Irwin JM Stoddart RA Cowles DK Hickey DW Moorhouse JG Dellit KG Tuite JM Dascombe GY Bristow RJA Donker EMBERS T Byrne WB Bruce W Exton | 1976 1978 1979 1980 1987 1988 1991 1992 1993 1995 1996 1997 1998 1999 2000 2001 2002 2003 2004 2005 2006 2007 2008 2010 2011 2012 2014 2015 2018 | GE Baldwin RJO Herring KE Dudgeon FM Francke RG Perrett GK Moore RA Cowles MB Irwin JM Stoddart CG Murphy RJM Crawford AB Henschell DL Walker GD Trivett IJ Reeves OAM DK Hickey DA Connell CF Kempnich KG Tuite ML Dudgeon RK Retell PD Kent PN Culpan SC Fitzgerald GC Brown MR Somerville GW Mitchell RAJ Anderson HM Easton JW Shinnick |
| 1953-62 1963-74 1975-87 1987-90 1990-91 1991-97 1997-09 2009-12 2012-21 2021- SECRE: 1897 1898 1899-00 1901-02 1903-05 1906 1907 1908 1909 1910 1911 1914-15 1921-24 1925-31 1932-34 1935-43 1946-48 1949 | KLM Mossop NT McMahon OAM UD Thorne EL Graham PE Davis CG Murphy JM Stoddart PD Kent PN Culpan GW Mitchell FARY A Smith GL Eves JT Corrigan PJ Maher WF Kenny JT Corrigan DJ Corrigan WB Hill EG Manson HN Panton/ OA Davenport OA Davenport BRF Shaw FG Power E Colwell AJ Synott CR Johnson J Gannon MH Mossop VG Burris | 1901 1923-25 1925-26 1948-50 1950-52 1952-53 1960-62 1962-68 1968-72 1972-73 1973-75 1975-80 1982-84 1984-85 1985-92 1992-93 1994-99 2000-03 2004-10 2010-14 2014-17 2017-19 2019- | JT Corrigan SW Ayres T Chellingworth KF Johnson K Brady C Duncan GA Petrie FA Vidler WG Chapman VW Holland DC Meldrum VW Holland WG Chapman MB Irwin JM Stoddart RA Cowles DK Hickey DW Moorhouse JG Dellit KG Tuite JM Dascombe GY Bristow RJA Donker EMBERS T Byrne WB Bruce W Exton WB Hill | 1976 1978 1979 1980 1987 1988 1991 1992 1993 1995 1996 1997 1998 1999 2000 2001 2002 2003 2004 2005 2006 2007 2008 2010 2011 2012 2014 2015 2018 | GE Baldwin RJO Herring KE Dudgeon FM Francke RG Perrett GK Moore RA Cowles MB Irwin JM Stoddart CG Murphy RJM Crawford AB Henschell DL Walker GD Trivett IJ Reeves OAM DK Hickey DA Connell CF Kempnich KG Tuite ML Dudgeon RK Retell PD Kent PN Culpan SC Fitzgerald GC Brown MR Somerville GW Mitchell RAJ Anderson HM Easton |
| 1953-62 1963-74 1975-87 1987-90 1990-91 1991-97 1997-09 2009-12 2012-21 2021- SECRE 1897 1898 1899-00 1901-02 1903-05 1906 1907 1908 1909 1910 1911 1914-15 1921-24 1925-31 1932-34 1944-45 1946-48 1949 1950-61 | KLM Mossop NT McMahon OAM UD Thorne EL Graham PE Davis CG Murphy JM Stoddart PD Kent PN Culpan GW Mitchell FARY A Smith GL Eves JT Corrigan PJ Maher WF Kenny JT Corrigan DJ Corrigan WB Hill EG Manson HN Panton/ OA Davenport OA Davenport BRF Shaw FG Power E Colwell AJ Synott CR Johnson J Gannon MH Mossop VG Burris NT McMahon OAM | 1901 1923-25 1925-26 1948-50 1950-52 1952-53 1960-62 1962-68 1968-72 1972-73 1973-75 1975-80 1982-84 1984-85 1985-92 1992-93 1994-99 2000-03 2004-10 2010-14 2014-17 2017-19 2019- | JT Corrigan SW Ayres T Chellingworth KF Johnson K Brady C Duncan GA Petrie FA Vidler WG Chapman VW Holland DC Meldrum VW Holland WG Chapman MB Irwin JM Stoddart RA Cowles DK Hickey DW Moorhouse JG Dellit KG Tuite JM Dascombe GY Bristow RJA Donker EMBERS T Byrne WB Bruce W Exton WB Hill PJ Maher | 1976 1978 1979 1980 1987 1988 1991 1992 1993 1995 1996 1997 1998 1999 2000 2001 2002 2003 2004 2005 2006 2007 2008 2010 2011 2012 2014 2015 2018 | GE Baldwin RJO Herring KE Dudgeon FM Francke RG Perrett GK Moore RA Cowles MB Irwin JM Stoddart CG Murphy RJM Crawford AB Henschell DL Walker GD Trivett IJ Reeves OAM DK Hickey DA Connell CF Kempnich KG Tuite ML Dudgeon RK Retell PD Kent PN Culpan SC Fitzgerald GC Brown MR Somerville GW Mitchell RAJ Anderson HM Easton JW Shinnick |
| 1953-62 1963-74 1975-87 1987-90 1990-91 1991-97 1997-09 2009-12 2012-21 2021- SECRE 1897 1898 1899-00 1901-02 1903-05 1906 1907 1908 1909 1910 1911 1914-15 1921-24 1925-31 1932-34 1935-43 1946-48 1949 1950-61 1962-92 | KLM Mossop NT McMahon OAM UD Thorne EL Graham PE Davis CG Murphy JM Stoddart PD Kent PN Culpan GW Mitchell FARY A Smith GL Eves JT Corrigan PJ Maher WF Kenny JT Corrigan DJ Corrigan DJ Corrigan WB Hill EG Manson HN Panton/ OA Davenport OA Davenport BRF Shaw FG Power E Colwell AJ Synott CR Johnson J Gannon MH Mossop VG Burris NT McMahon OAM RP Easton OAM | 1901 1923-25 1925-26 1948-50 1950-52 1952-53 1960-62 1962-68 1968-72 1972-73 1973-75 1975-80 1982-84 1984-85 1985-92 1992-93 1994-99 2000-03 2004-10 2010-14 2014-17 2017-19 2019- LIFE MI | JT Corrigan SW Ayres T Chellingworth KF Johnson K Brady C Duncan GA Petrie FA Vidler WG Chapman VW Holland DC Meldrum VW Holland WG Chapman MB Irwin JM Stoddart RA Cowles DK Hickey DW Moorhouse JG Dellit KG Tuite JM Dascombe GY Bristow RJA Donker EMBERS T Byrne WB Bruce W Exton WB Hill PJ Maher BR Shaw CA Arvier G Down (Snr) | 1976 1978 1979 1980 1987 1988 1991 1992 1993 1995 1996 1997 1998 1999 2000 2001 2002 2003 2004 2005 2006 2007 2008 2010 2011 2012 2014 2015 2018 | GE Baldwin RJO Herring KE Dudgeon FM Francke RG Perrett GK Moore RA Cowles MB Irwin JM Stoddart CG Murphy RJM Crawford AB Henschell DL Walker GD Trivett IJ Reeves OAM DK Hickey DA Connell CF Kempnich KG Tuite ML Dudgeon RK Retell PD Kent PN Culpan SC Fitzgerald GC Brown MR Somerville GW Mitchell RAJ Anderson HM Easton JW Shinnick |
| 1953-62 1963-74 1975-87 1987-90 1990-91 1991-97 1997-09 2009-12 2012-21 2021- SECRE 1897 1898 1899-00 1901-02 1903-05 1906 1907 1908 1909 1910 1911 1914-15 1921-24 1925-31 1932-34 1935-43 1946-48 1949 1950-61 1962-92 1992-95 | KLM Mossop NT McMahon OAM UD Thorne EL Graham PE Davis CG Murphy JM Stoddart PD Kent PN Culpan GW Mitchell FARY A Smith GL Eves JT Corrigan PJ Maher WF Kenny JT Corrigan DJ Corrigan WB Hill EG Manson HN Panton/ OA Davenport OA Davenport BRF Shaw FG Power E Colwell AJ Synott CR Johnson J Gannon MH Mossop VG Burris NT McMahon OAM RP Easton OAM JM Stoddart | 1901 1923-25 1925-26 1948-50 1950-52 1952-53 1960-62 1962-68 1968-72 1972-73 1973-75 1975-80 1982-84 1984-85 1985-92 1992-93 1994-99 2000-03 2004-10 2010-14 2014-17 2017-19 2019- LIFE MI | JT Corrigan SW Ayres T Chellingworth KF Johnson K Brady C Duncan GA Petrie FA Vidler WG Chapman VW Holland DC Meldrum VW Holland WG Chapman MB Irwin JM Stoddart RA Cowles DK Hickey DW Moorhouse JG Dellit KG Tuite JM Dascombe GY Bristow RJA Donker EMBERS T Byrne WB Bruce W Exton WB Hill PJ Maher BR Shaw CA Arvier | 1976 1978 1979 1980 1987 1988 1991 1992 1993 1995 1996 1997 1998 1999 2000 2001 2002 2003 2004 2005 2006 2007 2008 2010 2011 2012 2014 2015 2018 | GE Baldwin RJO Herring KE Dudgeon FM Francke RG Perrett GK Moore RA Cowles MB Irwin JM Stoddart CG Murphy RJM Crawford AB Henschell DL Walker GD Trivett IJ Reeves OAM DK Hickey DA Connell CF Kempnich KG Tuite ML Dudgeon RK Retell PD Kent PN Culpan SC Fitzgerald GC Brown MR Somerville GW Mitchell RAJ Anderson HM Easton JW Shinnick |
| 1953-62 1963-74 1975-87 1987-90 1990-91 1991-97 1997-09 2009-12 2012-21 2021- SECRE 1897 1898 1899-00 1901-02 1903-05 1906 1907 1908 1909 1910 1911 1914-15 1921-24 1925-31 1932-34 1935-43 1946-48 1949 1950-61 1962-92 | KLM Mossop NT McMahon OAM UD Thorne EL Graham PE Davis CG Murphy JM Stoddart PD Kent PN Culpan GW Mitchell FARY A Smith GL Eves JT Corrigan PJ Maher WF Kenny JT Corrigan DJ Corrigan DJ Corrigan WB Hill EG Manson HN Panton/ OA Davenport OA Davenport BRF Shaw FG Power E Colwell AJ Synott CR Johnson J Gannon MH Mossop VG Burris NT McMahon OAM RP Easton OAM | 1901 1923-25 1925-26 1948-50 1950-52 1952-53 1960-62 1962-68 1968-72 1972-73 1973-75 1975-80 1982-84 1984-85 1985-92 1992-93 1994-99 2000-03 2004-10 2010-14 2014-17 2017-19 2019- LIFE MI | JT Corrigan SW Ayres T Chellingworth KF Johnson K Brady C Duncan GA Petrie FA Vidler WG Chapman VW Holland DC Meldrum VW Holland WG Chapman MB Irwin JM Stoddart RA Cowles DK Hickey DW Moorhouse JG Dellit KG Tuite JM Dascombe GY Bristow RJA Donker EMBERS T Byrne WB Bruce W Exton WB Hill PJ Maher BR Shaw CA Arvier G Down (Snr) | 1976 1978 1979 1980 1987 1988 1991 1992 1993 1995 1996 1997 1998 1999 2000 2001 2002 2003 2004 2005 2006 2007 2008 2010 2011 2012 2014 2015 2018 | GE Baldwin RJO Herring KE Dudgeon FM Francke RG Perrett GK Moore RA Cowles MB Irwin JM Stoddart CG Murphy RJM Crawford AB Henschell DL Walker GD Trivett IJ Reeves OAM DK Hickey DA Connell CF Kempnich KG Tuite ML Dudgeon RK Retell PD Kent PN Culpan SC Fitzgerald GC Brown MR Somerville GW Mitchell RAJ Anderson HM Easton JW Shinnick |

PLAYING MEMBERS (SENIOR) - 2022/23

287 PLAYERS:

TW (Timothy) Agapow H (Hussain) Akbar RAJ (Richard) Anderson EC (Ella) Anderson MR (Molly) Armstrong CD (Callum) Atchison AM (Alex) Balston MD (Marc) Banvill AE (Alice) Barker JH (Jack) Beath KS (Kirsten) Benzie SB (Siddhi) Bhandarker IK (Itin) Bhardwaj HR (Hayden) Bloomfield LBK (Lucinda) Bourke CJ (Cameron) Boyce JA (James) Brandon KC (Kaidyn) Brown AJ (Tony) Brown GC (Gavin) Brown LH (Lucas) Bryan HP (Hugh) Burke HF (Harry) Carroll TJ (Thomas) Casey TJ (Ted) Challenor WG (Gill) Chapman AG (Annaliese) Childs DJ (David) Childs EFY (Elizabeth) Choo MS (Max) Clark GL (George) Coates ME (Miles) Coates RGS (Robert) Cochrane KJ (Kyle) Coleman EG (Eden) Colen TA (Tom) Collier HJ (Harry) Collier JI (Jake) Collins BP (Benjamin) Conway JJ (Jensen) Cook MD (Michael) Cook DJ (Daniel) Cook CD (Campbell) Corrigan CR (Christina) Coulson LT (Lachlan) Cox CL (Chelsea) Dale TL (Thomas) Davies JH (Joseph) Dawes MJ (Matthew) Deen RJA (Bob) Donker OJ (Ophilia) Donohue MA (Meg) Doohan PW (Paul) Draheim JS (Jayden) Draper EG (Ethan) Du Payne MP (Matthew) Du Payne JW (Joshua) Durkin HC (Harry) Edwards KS (Kristiaan) Ezzy RE (Ryan) Felsch BA (Benjamin) Ferguson SR (Shareene) Ferrier BC (Benji) Floros AR (Andrew) Forbes HR (Harry) Frost BE (Byron) Gale DP (Damon) Gale MJ (Morgan) Galvin CJ (Callum) Galvin RJ (Ruben) Gandhi

TJ (Tasmin) Gandhi

MT (Matthew) Gant

HJ (Henry) Gardiner S (Shrey) Garg MJ (Michael) Garske WA (William) Garske A (Ayush) Ghuge B (Ben) Giddy OS (Owen) Gilchrist SU (Sianna) Ginger JJ (Joshua) Gittins SJ (Samuel) Gittins RD (Riley) Gittins SJ (Steven) Gode AJ (Andrew) Gode FY (Frances) Goodwin LS (Liam) Green DP (Dilukha) Gunatilake SM (Sam) Hadfield TR (Tom) Hallion WR (Wayne) Hamburger NC (Nathan) Harding HG (Henry) Harris AL (Abby) Harris LJ (Levi) Harrold RJ (Ryan) Harten EG (Ella) Harvey SJ (Samuel) Healy KJ (Kade) Hillier LJ (Leigh) Hillier MC (Mikayla) Hinkley MA (Mark) Hipworth HR (Holly) Hogan FP (Finley) Hoger DW (Dylan) Hollins BJ (Brodie) Hollins KJ (Kira) Holmes KA (Kade) Horan JGF (Jacob) Horswill MG (Mark) Horswill MR (Max) Hrstich MM (McCauley) Hughes HK (Harry) Hunter JAC (Joseph) Ikin JL (Jack) Irwin S (Saxon) Jeh Z (Zanden) Jeh S (Sierra) Jeh BC (Brendan) Johnson DC (Daniel) Johnson JS (James) Johnston RA (Rory) Johnston JL (Jess) Jonassen HE (Hayden) Jones JG (Jasmine) Jones NG (Naomi) Jones RA (Ryan) Jones JK (John) Joyce K (Krish) Karki CF (Clinton) Kempnich A (Adam) Kerr DM (David) Khan R (Royce) Khan UT (Usman) Khawaja FJ (Finlay) King KH (Kevin) Kretschmer ME (Madison) Laing JM (Josh) Lait CJ (Chris) Lanagan BT (Ben) Lanigan AC (Alexander) Larcom BM (Bethany) Larkin HW (Hugh) Leeson-Smith SP (Samuel) Lewis JH (John) Lloyd SP (Sam) Loch AA (Adam) Lockhart-Krause PJ (Preston) Lovell BA (Bridget) Lyons CP (Cooper) Mackie SL (Sofi) Maddox TP (Thomas) Magee MG (Mitchell) Makepeace DJ (Danny) Malone MJ (Mason) Malone JO (Jack) Mann HT (Harry) Marshall BA (Beau) Marshman PJ (Patrick) Marshman AE (Allison) Maxwell MM (Meghan) McCartney FDW (Finlay) McCreath RF (Ryan) McElduff ST (Sam) McInerney BD (Brock) McLachlan DP (Dylan) McLachlan CB (Chelsea) McNeill CJ (Cameron) McPhee MJ (Matthew) McPhee LJG (Lachlan) McRae AA (Allan) Meincke HW (Henry) Mercer JH (Jack) Mercer AK (Abigail) Messer AR (Andrew) Middleton SM (Sam) Millott GW (Grant) Mitchell SR (Sofia) Mitchell TW (Tighe) Morris LK (Lexie) Muller CD (Christian) Murphy SR (Shriya) Naidu JS (Josh) Neill JS (Jason) Neville WA (William) Nickelson CJ (Connor) Nowlan JS (Jason) Nowlan ED (Elisa) O'Kane JP (Jack) O'Neill HH (Harini) Paranavithana NA (Nicholas) Parrott PTJ (Pamod) Patabendige KM (Kara) Pearce IS (Insith) Perera YN (Yasith) Perera AD (Andrew) Perrin LG (Liam) Petersen LD (Lachlan) Pfeffer GM (George) Philp MRJ (Mitchell) Pickford CR (Cameron) Plackett BC (Braidyn) Polich BL (Brian) Polich HJ (Hayley) Pope JJD (Joshua) Pope JJ (Joseph) Pratt GK (Georgia) Prestwidge CM (Chris) Raisbeck AA (Archie) Ramanathan LJ (Leteysha) Randall SA (Scott) Read

MJ (Murray) Rowbotham R (Ryan) Royce NJ (Nick) Ryall BH (Billie) Ryan RB (Robbie) Sanders JJS (Jason) Sangha NA (Nicholas) Scott BA (Beth) Seed CA (Charlotte) Serisier JG (Jude) Seton MJ (Matt) Sheather ET (Elliott) Shepherd Z (Zoha) Siddiqi CD (Christopher) Sim TA (Thomas) Small HP (Hayden) Smalley CJ (Christopher) Smith SL (Sophie) Smith GA (Gary) Somerville JS (Joe) Sorby RD (Ryan) Spain AL (Alexander) Spence OL (Oliver) Spence JE (Jordan) Spilsbury KB (Kaiden) St Hill MT (Mark) Steketee HS (Hilton) Stephens MT (Mitchell) Stubbings LR (Luke) Stutter HJ (Hendrik) Swanepoel EJ (Eleanor) Swanepoel E (Emma) Swanepoel BE (Brett) Sweeney LK (Lauren) Taylor JW (Joshua) Tazzyman CW (Charlie) Thomas FS (Flynn) Thomasson PM (Phil) Tinetti AL (Alyssa) Tinetti TC (Tristan) Tinetti MJ (Michael) Toolis CP (Christopher) Tremain EK (Eden) Van Gorp M (Marcus) Van Vugt ZA (Zita) Varatharajan EC (Eduard) Venter MM (Minnie) Vickery KC (Katarina) Vidakovic CA (Callum) Vidler SG (Sam) Wallwork MS (Margot) Wallwork KR (Kaila) Walsh LM (Luke) Ward JE (Jack) Watson HD (Hugh) Weibgen JH (Joshua) Welsh TC (Thomas) Wex ME (Matthew) Wheeley BP (BP) Whitaker JR (Joseph) Whitten DM (Donal) Whyte HG (Hayden) Whyte SF (Samuel) Wilcox JD (Jack) Wildermuth CB (Cameron) Willis CR (Craig) Willis HR (Harrison) Willis HP (Harry) Willmington BT (Brett) Wilson BM (Beau) Wright MG (Marcus) Zipf

CN (Christie) Lewis

CIF (Conor) Rees

FL (Fergus) Rees

SA (Stuart) Rees

MR (Mathilda) Roantree

EXECUTIVE SUMMARY

Dear Players, Parents and Supporters,

It has again been my privilege to Chair our club over the last 12 months, which has provided many highlights both on and off the field. As one of the four foundation clubs of Queensland Cricket, this season Valley celebrated 125 years of club cricket. It was a pleasure to celebrate the rich history of our club at a well-attended event at the Sofitel. Recognising this milestone was an opportunity to continue to improve the club and embrace its future with generosity and optimism.

Many on-field exploits will be detailed within the various accounts contained within this annual report, but I would like to acknowledge our 6th(1) Grade team captained by Fergus Rees, for their outstanding win at Redlands in their 2-day competition, and our men's Under 19 team for their back-to-back premierships after defeating Norths in the Grand Final. The club also celebrated numerous Junior premierships: Open Division Pierson – Valley Gold; Under 14 Bracken – Valley Aqua; Under 14 Lehmann – Valley Gold; Under 13 Burns – Valley White and the Under 15 Girls Harris Shield squad defeating a previously unbeaten Wests in a night Grand Final at Chelmer. VDCC senior teams featured in Grand Finals for the women's 1st Grade T20 Max, 4th Grade men's 2-day, Lord's Taverners and 5th Grade one day competitions.

Valley provided numerous representative players with both Jess Jonassen and Usman Khawaja representing us at international level. Mikayla Hinkley and Georgia Prestwidge continued with their State and WBBL representation. Impressively both Kira Holmes and Sianna Ginger received State contracts and made their Queensland Fire debuts, with Sianna playing in the Australian Under 19 team. Jack Wildermuth and Mark Steketee played at both State and BBL level. Hugh Weibgen and Callum Vidler represented Australia in the Under 19 series against England in Brisbane, with Hugh being rewarded with a State contract. Valley was well represented in the national Indigenous teams with Mikayla Hinkley, Christina Coulson and Dylan McLaughlin all travelling to Vanuatu as part of this program. Producing representative players is a critical focus of Premier Clubs and we continue to succeed in this remit. Leadership roles were a key theme for our representative players this year, with Valley players occupying captaincy roles across Queensland and the Brisbane Heat. In a truly unique achievement, Usman and Jess captained the Bulls, Fire and Heat teams, Hugh and Sianna the Under 19 State teams and Mikayla and Dylan their Imparja Cup teams.

Our All-Abilities program continues to show that cricket at VDCC really is a sport for all. In addition to the existing Friday afternoon sessions we offered Wednesday night net sessions for older participants. The program was well received and attended, ensuring that all members of our community are accessing the benefits of our great game. Congratulations to Karen Willis and team for the continued success of these programs. We thank the Lord's Taverners and others for their support of these programs.

Off field, the club performed well with numerous infrastructure projects either completed or ongoing. The headline items was completion of the Major Clubhouse Renovation, and we now boast suitable changing facilities for all 3 grounds, a function room and additional areas to serve the club and our members well into the future. It was very pleasing to host both our senior and junior presentation events at home and we look forward to many future events. Valley was also successful in adding 3 more parks to our junior field mowing program, which allows us to continue investing in improving the quality of facilities for our juniors away from Ashgrove Sports Ground.

With other infrastructure projects such as the upgrade to field lighting to Peter Easton Oval, solar installation at Ashgrove, pitch installation at Mitchie Pony Club and relaying of the pitch at Bancroft Park, the club continues to invest in sustainable facilities for our junior and senior cricketers, both at Ashgrove and away.

Effective and strong governance continues to be an emphasis with the Executive continuing to finalise our new Constitution after it was approved at last year's AGM. Member Protection continues to be a priority within VDCC and finally the club will release a 5-year strategy. I would especially like to thank members and stakeholders for their input and support, as strong governance will ensure the future health of our club. I would also encourage stakeholders to support the club's annual survey, as the Executive continues to align decision making with member feedback.

Financially Valley remains in a strong position, as readers will see in greater detail in our financials within this report. I would especially like to thank treasurer Mark Jones for his work in this area, along with Pat Culpan and Peter Kent. Thanks, also to all sub-committees for their work across the 12 months. The club continues to invest heavily in cricket related infrastructure and activities on behalf of our members, whilst remaining fiscally responsible for the future, in what are volatile conditions. This financial stability is assisted by our club sponsors and I thank all who contribute, especially major sponsors the Dudgeon Family at KD Sports, Freedom Property Sales and MIDAS car repairs at both Ashgrove and Newmarket.

Our club relies heavily on the tireless work of our Executive and sub-committees, so I thank these individuals:

Executive – Mark Jones, Pat Culpan, Liz Collier, Steve Gode, Bob Donker, Matt Walter, Richard Anderson, Christie Lewis, Stuart Rees, Jo O'Neill, Rufus Gandhi and Chris Lanagan.

Junior Management – Clinton Kempnich, Karen Willis, Amy Lee, Danny Malone, Brett Sweeney, Michael Wren, John Dellit, Wayne Hamburger, Phil Tinetti, Yvonne Ferguson, Hollie Booth, Katrina Greig, Rochelle Carey, Katrina Loughton, Andrea Mercer and Jim Gordon.

Men's Cricket – Brett Neill, Matt Walter, Clinton Kempnich, Jim Johnston, Tom Gibson, Steve Gode and Luke Feldman.

Women's Cricket – Christie Lewis, Christina Coulson, Lexie Muller, Peter Ryan, Meg Doohan and Phil Tinetti.

Member Protection – Jo O'Neill, Karen Willis and Marie Bond.

VDCC Supporters Association – Chris Lanagan, Peter Easton, Michael Weir, Joe Dawes and Susanne Easton

I acknowledge our Head Groundsman Joey Pratt and the volunteer support of Peter Vidler and David Walker for their work at Ashgrove. Thanks also to Richy Vidler for his junior grounds mowing work and Clinton Kempnich for his assistance at Mitchie High. The improvement of our playing facilities remains a high priority and we look forward to the benefits that this work brings.

Next season is an exciting opportunity for us to add to our formidable history. With the use of our new facility for the first full season, some new players and coaches and the continuation of existing programs coupled with infrastructure programs, another exciting season is on the horizon for our great club.

Grant Mitchell Executive Chairperson

COACHING REPORTS

DIRECTOR OF COACHING

Firstly, a massive congratulations to our premiership winning team 6(1)'s. A great achievement and really well done to all involved. Commiserations to 4th Grade just missing out in the final, though again an outstanding season and wonderful effort getting into the final. Many congratulations to all involved for this achievement.

Secondly, I feel the need to discuss this role and provide an overview of how things are materialising and taking shape following so much hard work put in by Grant Mitchell and other members of the club. It is such an exciting time at present with so many positive changes being implemented, and a real professional approach being taken by the club as a whole and I know this will be reflected out in the middle in years to come.

The club came to me some time ago about the DOC role and I was flattered and delighted that they thought I could fulfil this role, though there was so much to be put in place prior to it becoming a reality. My other commitments would not allow my full attention to this role, something that didn't sit well with me.

Moving on to now, the club and I have managed to formalise an agreement where I can give more attention to the role whilst still managing my other contract. This arrangement excites me significantly and hopefully provides the opportunity for me to give more time and effort to enhancing what we do mainly on the cricket operations side of the club. A significant development in the professional approach that the club is driving forward with. I'm thankful of the opportunity.

Reflecting on the season just past, there are several similarities with our previous season:

- 6th again in the Club Championship.
- 7 new players capped at Men's First Grade level.
- 5 new players capped at Female First Grade level.
- U19 side winning the 50 over competition.

These are supported by several other notable achievements:

- 6 (1) winning the premiership.
- 4th Grade making the final.
- Women's First Grade making the T20 final.
- Women's First Grade performing strongly in the 50 over format, only to be beaten by the weather in the semi.

It is worth noting at this point the consistency of our First Grade women in all formats across several years now. I would like to acknowledge this, congratulate all and pay special mention to TJ and Col for all their efforts in continuing to drive our women's section forward.

As mentioned in last year's report, our Senior men's squad is filled with talent though very youthful and it is very much in a building phase with a young captain at the helm. This fact is highlighted by the strength of our U19 side over the last two seasons. All will be better for the experience gained over the past couple of seasons, a vital component of truly understanding the game, and there is no doubt those involved are extremely excited about this young bunch maturing further and achieving more significant results.

I'm delighted I have the opportunity of officially thanking my dear friend and coaching colleague over many years, Brad 'Spud' Murphy on what has been a fantastic 7 years at the helm of our men's section. A significant role, one that very few actually know how much time and effort is required to be put in to do the job effectively. I have said it before many times and I will put it in print here, Brad Murphy is without doubt one of the best club coaches in the country, if not the best. That is not being disrespectful to any other coach, simply stating how good Spud is at this role and has been for over 25 years.

Spud's involvement at the club started in a small room at the CCI in India with a discussion at the right time and I personally am so thankful for that conversation. Brad has played a significant part in his tenure over 7 years at the club in achieving:

- 53 semi final appearances.
- 26 grand final appearances.
- 14 premierships.
- •

His commitment to the club, his ability to value every player regardless of grade, his tireless energy and willingness to give to players is unrivalled. His passion and genuine interest in all he worked with was constantly demonstrated on a daily basis. Whether throwing balls until 9pm on a steamy Tuesday night or going to multiple grounds around Brisbane on a Saturday or Sunday to view as many grade games as he could possibly manage, his ongoing commitment to the club was immense and second to none. I personally wish Spud all the very best with his next assignment, wherever that may be.

As mentioned earlier, the club is embarking on a new and exciting period in its long history with considerable change at governance level along with a proposed new coaching structure supported by several very important roles in the General Manager and DOC. The professionalism of the club's operations will be there to see adding considerable accountability to all that we do. No doubt the implementation of such an approach can only deliver more positive outcomes on the field.

To all involved in the next phase, let's embrace the change and drive the club forward from our grassroots where we are so strong through numbers to seeking out every opportunity to improve and development our players further, both male and female. We must also look closely at our coaching pathway and nurture our developing coaches who see a future in this profession. Providing the suitable level of education to all who are working with our players is a constant charter and one that we will continue to develop and enhance.

With such an approach we can only get positive results across all areas and ultimately this will provide so much enjoyment for all and that is what sport is about and that is what this club is about.

Go Valleys!

Peter Drinnen
Director of Coaching

CLUB AND FIRST GRADE COACHING REPORT

Unfortunately this season, despite being in semi-finals contention at Xmas time, our First Grade team stumbled after the break. We just could not get it together and ultimately finished where we deserved to be on the ladder. Despite this I think that the club is in a good place to kick on into the future, with plenty of good young cricketers coming through the ranks.

Captain Josh Neill had a good year personally with the bat and I expect him to mould this side into genuine contenders over the next few years. Josh loves the game and is committed to developing both his own game as well as the team's. Knowing he has the support of those around him, I see Valleys getting some silverware in the not too distant future.

Josh was quite prolific at the top of the order but needs others to pitch in on a consistent basis to win more games. Jack Wildermuth was a standout average wise and surely should re-establish himself as a regular Queensland player next summer given his recent amount of runs.

One player who I thought really improved was young Tom Collier. He has gained a spot in the middle order with steady form in $2^{\rm nd}$ Grade and looked every bit a top grade batsman when he came in.

Dylan McLachlan started the season well with the gloves and scored a big century against Toombul. It was great to see him earn a spot in the Australian Indigenous team to tour Vanuatu in May.

Spots in the Australian Under 19 team went to batsman Hugh Weibgen and up and coming fast bowler Callum Vidler who debuted in First Grade this season. Hugh has also earned a Bulls Rookie contract for season 23/24. As a reward for his development, spinner Zanden Jeh was selected for a QLD 2nd XI game at the end of the summer.

Our best bowler and still probably the best leg spinner in Australia is Cameron Boyce. Whenever he plays we look like getting wickets so we really missed him during his absence through the BBL period. There is no doubt that we have some great tryers in our bowling ranks and how this group comes through next season will go a long way to determining how the team performs.

As this was my last season at the helm of Valleys I must thank all players in First Grade for making this such an enjoyable period of my coaching career. Winning is great but being a part of a group of people who are of strong character and enjoy the game for the right reasons is equally rewarding. Thank you guys.

Thanks also to our super-keen manager Jimmy Shinnick and to scorer Patty Culpan for your efforts and camaraderie during the past 7 seasons.

The 2nds just couldn't convert as the season got up and running. A high turnover of players which included a handful of season ending injuries to $1^{st}/2^{nd}$ grade cricketers did not help us either.

Congratulations to the Under 19s for back—to—back premierships. Great effort that and clearly an indication of good players coming through the ranks and congratulations to our 6ths for winning the flag and our 4ths for making the grand final. Was great to see the ageless Clinton Kempnich reach yet another bowling milestone too. Keep running in George!

I wish to thank the following -

- All team captains for the jobs you do each weekend.
- Midweek net captains Peter Vidler and Lyndsay Bell tough start for Vids, and Lyndsay had some tough things to deal with too but both great clubmen so thanks a lot guys.
- Chairman of selectors Matt Du Payne a very tough job.
- Outgoing Club Manager Matt Walter an absolute diamond of a fella. Surely destined for higher admin honours in cricket.
- Director of coaching Peter Drinnen as good a cricket coach and person as you will find. It is a joke that he has not coached Qld. Valleys are very lucky to have Drinno.
- Assistant coaches Tom Gibson this bloke does a fantastic job, is Valleys through and through and will hopefully continue long into the future!
- Matt Petrie, Andrew Gode both high quality coaches.
- All team scorers your efforts are not unseen.
- Chairman of Cricket Committee Brett Neill, without whom I would not have been at Valleys to begin with! So passionate. I will really miss walking laps with Neilly each weekend.
- Groundstaff high quality facilities.
- Sponsors can't function without you guys.
- Canteen staff great chicken burgers!
- Supporters hang in there as premierships are not far away.
- Grant Mitchell, Peter Easton and the committee I am so thankful for your support across my time at this great club.
- Kaz Willis and company the opportunities you guys give to the special cricket group – just so good!
- And to every player across all grades from First Grade through to the Sub-Districts teams, I thank you for your support and respect during not only this past season but over the past 7 seasons.

Indeed I have been at many clubs and enjoyed them all, but I must state how much pride I have to be able to say that I coached Valleys!

It is the right time for me to move on but there will always be a special place for Valley DCC in my heart.

Go Valleys!

Brad Murphy Club Coach & First Grade Coach



Spud presenting Saxon Jeh with the AC Didbin Memorial Trophy for Lower Grades Club Champion.

UNDER 17 L/T GRADE COACHING REPORT

This Tavs season was one of high expectations. We had a very similar squad to the previous season due to the increase in age group from under 16 to 17. Lessons learnt from the previous year would be crucial in us having a more effective season. To the guy's credit, they worked very hard over the winter on all aspects of their games. One thing that was notable early on was the camaraderie between the boys.

After a long winter pre-season that included some freezing nights and some solid centre wicket hit outs, we started our summer with a double bonus point win against Darling Downs. We were able to dismiss DD for 118 and chase these runs in 23 overs. This win was the first opportunity to sing our club song after a win.

The following week we were brought down a peg with a tough loss to University. After Uni got off to a flyer, we were able to restrict them to a very gettable 205. After losing a few early wickets, Will and Jayden steadied the innings with a great partnership. However, following Will's dismissal at 3-126, we folded to be all out for 156. The positive to come out of the first 2 games was our ability to remain calm in the field and bowl teams out. Something we had struggled with previously.

Over 3 days on the September school holidays we played 4 T20 games which counted towards the overall competition. These 4 games would help set up our season. We went on to win all 4 games, defeating Wynnum, Norths, Sandgate and Toombul. Will Nickelson played superbly against Wynnum, scoring 67 off 45 balls, supported by new recruit Tighe Morris with a controlled 34 not out. The next 3 games saw some great skill execution with bat and ball. Saxon Jeh was outstanding in these games, especially his death bowling, as was Henry Harris with his leg spin. Overall, this was a fantastic few days of cricket. 4 more times the song was sung.

We were back to 50 over games after this with a game against Redlands. The start was delayed due to rain and after sitting around all day pleading with umpires to let us on, they finally agreed but reduced the game to 26 overs. Considering our past wins in the T20, we were quietly confident. Unfortunately, we were not able to chase down the Redlands total of 140, being bowled out for 86.

We travelled to Souths to play are following game. Another game that was rain affected, we batted first and scored only 139 off 45 overs, thanks mainly to Saxon's very useful 34 not out. Saxon, Henry, and Sam then strangled the Souths batsmen to dismiss them for 89. By now we are singing the song without the words written on a board or on our phones.

Sunshine Coast was our next opponent and this was going to be a test of where we were at. After getting off to strongish, but slow start, we ended up bowling them out for 146. The fielding was outstanding and all bowlers played their part in making it hard for their batsmen to score. This was a very gettable total and we made a strong start, cruising at 1-60 with Tighe and Luke in complete control. However, the loss of quick wickets put us under enormous pressure and in the end we fell 6 runs short.

This is where I believe our season turned from "I think we can make finals", to "I believe we can make finals". From the start of this game the boys started to own every decision they made. To say I was surprised that they wanted to bowl first against Wests was an understatement. Even without Will and Saxon who were playing U19s, they were adamant about bowling first. The bowlers strangled West's batsmen and restricted them to 205. Enter the first episode of "Luke and Henry take charge". We raced to 79 before losing our first wicket in the 15th over. It was great shot making from both boys and we had Wests on the run.

Two more quick wickets before the drinks break had us on our heels a bit though. Jimmy Brandon and Tighe Morris put together a gritty 90 run partnership, with Jimmy making a well deserved 50. We ended up scoring the winning runs in the last over. This was a great reward for all the effort the boys had put in up to this point. They now had belief too!

We had another win in a run chase the following week against Ipswich after choosing to bowl first again. This was followed by a tough loss to Sandgate. Harry and Luke exploded out of the gates to put us in a position to post a very sizable total. Harry went to score his and our first century in our total of 262. However, Sandgate come out swinging and chased down our target with 2 overs to spare.

While we are still sitting inside the top 4 at this point, we could still miss out on the finals if we didn't get the win against Wide Bay in the last round. We won the toss and inserted WB, but some sloppy fielding, bowling, and general lack of urgency allowed Wide Bay to post a total of 198. What happened next had to be seen to be believed. At one point Luke and Frosty, with some incredible striking, were over 110 after 11 overs. At this point Mycricket was going nuts. Teams we needed to lose to make sure of securing a semi, suddenly started losing wickets in their chases. Frosty with 55 off 39 balls and Luke with 99 of 73 balls (deserved a ton), made sure that we got the necessary runs in the 28th over. We're off to the semi-finals where another grudge match against the less than hospitable Sunny Coast awaits.

We showed in the regular season game that we could match it with the Sunny Coast boys, so our confidence was high. As was the norm, we won the toss and inserted SC. They came out blazing and were 1-56 after 8. Then came the shutdown. Saxon, Tom D, Tighe, Henry and especially Sam Lewis, bowled superbly to roll them for 157. Sam Lewis' bowling at the death was sensational, taking 4-17 from 9 overs of high-quality off-spin. We got off to a great start with Frosty 39 and Luke rocketing to 50 inside the first 10 overs, but we lost 4 quick wickets to put us on the back foot at 4-68. A good partnership between Will and Jimmy got us to 105 before Jimmy was dismissed. Saxon then joined Will to take us through to 5-139 and in sight of victory. 5-139 became 7-139 very quickly and now the heat is back. Will batted beautifully for his 37 and Saxon with his 21.

We made it to 7-151 when we got an almighty thunderstorm. Messages were being sent to Pat Culpan to help with Duckworth Lewis totals. After some heated words and questionable attitudes towards the umpires and the rules from our opponents, we ended up going back on needing 2 to win with 2 wickets and 3.2 overs.

First ball back, run out. The over was played out and Sam Lewis had strike. Then karma came in. With one run needed the umpire called the second ball of the next over a wide and we had won by one wicket. An amazing result! Suffice to say the song was sung louder than ever!!

In the final we faced off against Wests. We were confident going into the game. We won the toss again and inserted them. Wests got to a total of 211. Unfortunately, we weren't able to chase this down and we succumbed, 104 all out. A disappointing way to finish, but from where these boys came from 2 seasons ago, it was a fantastic achievement and they should be extremely proud.

Moving forward, Will Nickelson, Saxon Jeh, Henry Harris, Tom Hallion, Tom Davies, and Insith Perera all played their last games of Taverners cricket and will step up to the U19 ranks and various grade levels. It was a pleasure to be involved with such dedicated cricketers and even better humans. Also, congratulations to Saxon on being part of the victorious U19 team that won the comp and also a very fine finals campaign in Fourth Grade.

Along with Will Nickelson, those 2 were desperately unlucky not to figure in the U17 Queensland team. Congratulations also to Harry Frost, Luke Ward, Tighe Morris and Sam Lewis on their selection in the various U16 Rookies Challenge teams. This was a great reward for your efforts over the course of the season.

I would like to thank Tom Gibson, Tony Lewis, and David Walker. Gents, I thoroughly enjoy doing this role with you and I have learnt a lot from what you do. Gibbo, the club is lucky to have such a passionate advocate for all players and the inner workings of our great club. Toz, we couldn't do this without your meticulous style and always making sure all parents were aware of anything happening within the program. The boys are so lucky to have someone like you to be a part of their journey throughout the early stages of their senior cricketing journey.

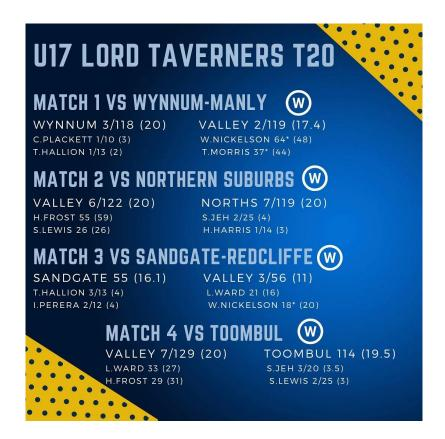
Lastly thank you to David Walker. I've known David since I was a Junior, and the fact he is still involved every Sunday, keeping the scorecards that help us see how we're travelling, is truly a credit to his dedication for the boys and cricket in general. Maybe Number 3 oval might bear his name some day?

In closing, thank you to the club for giving me the responsibility of doing this. I look forward to doing it all again next season and watching a fantastic group of guys grow even further.

Derek Heilbronn Under 17 Lord's Taverners Coach



Saxon Jeh holds his trophy for Fourth Grade Player of the Final, with Mitch Stubbings.



WOMEN'S CRICKET COACHING REPORT

All-in-all, the 2022-23 season was a successful one for the women's program at Valleys. Although we didn't come away with a premiership this year, the season was full of amazing highs and some heart-breaking lows which we will all grow, learn and move on from.

1st Grade kicked off the season with 50-over matches. The first round against Sandgate proved to be an ominous sign, as it was washed out without a ball being bowled. From there, our First Grade team went on a 6-week winning streak, only to be halted by rain again in round 8.

We finished undefeated and on top of the T20 table, hoping to stake our claim on the title at the newly renovated Allan Border field. After a convincing win over Sandgate in the semi-final, we were up against our archrivals University in the grand-final. We didn't adapt to the conditions and were bowled out cheaply by Uni, who proved to be too strong for us on the day. Playing on the hallowed turf in a finals series was an amazing experience, a first for some of our girls, and something which I think will help us when the opportunity arises again.

First Grade started the 50-over competition strongly, dominating week after week with some outstanding individual and team performances. We had a few uncharacteristic losses after the Christmas break, which saw us slip to 3rd place on the table at the conclusion of the round matches. This meant we were up against 2nd place University for a spot in the final. An outstanding 93 from Lucy Bourke on a slow University outfield saw us post a very healthy 221 after 50 overs. From there our season ended where it started - the heavens opened up and a downpour put a heartbreaking end to our premiership hopes and 2022-23 season. As Uni finished above us on the table, they went through to the final, leaving us to ponder what should have been.

It was a difficult and challenging season for our 2nd Grade side, fielding a different team each week. The girls did the club proud, finishing just outside the finals in the T20 competition and 7th in the 40-over competition. Colin and I have seen some massive improvements in these girls, and we are looking forward to watching our young players develop in the coming seasons.

A huge thanks goes out to Eden Colen who was thrown in at the deep end to captain Second Grade and did an outstanding job. We wish Eden a speedy recovery after her knee reconstruction in the off-season.

The Valleys ladies were very prominent in the State teams this year with Jess Jonassen, Mikayla Hinkley, Georgia Prestwidge all contracted. Congratulations to Kira Holmes and Sianna Ginger who received call-ups to represent Queensland Fire for the first time. Sianna also captained the Queensland U19 team, and was selected in the Australia U19 team to play in the inaugural U19 World Cup in South Africa. A massive achievement for Ginge, which I'm sure will be the first of many we will see from this talented player. Lucy Bourke also made the Queensland U19 team, and managed to juggle her cricket and rugby commitments throughout the season. She made her debut for the Queensland Reds and was selected in the youth rugby team to compete at the Commonwealth Games in August. Christina Coulson captained the Queensland Indigenous team to a championship trophy and was selected for the Australian Indigenous team that played in Vanuatu Congrats Teenie!

I want to say a huge thank you to Colin Wade - all the guidance, support and skills you offer doesn't go unnoticed and we are lucky to have you as part of the women's program at Valleys. To my captains Kira Holmes and Eden Colen, thank you for all that you have done this season. Your inspirational leadership played a massive part in this season's success. Lastly, thank you to our Women's Committee and the Executive for your continued support, ensuring that the Valleys women's program is the best that we can offer. Also, Pat Culpan our First Grade scorer and stats man and his back up Dave Coulson, thank you for your time and efforts this season. To all of the parents that helped out our Second Grade team during the season, thank you for all of your support.

With this group of players and support structure, I am excited for the 2023-24 season and have no doubt that it will be a huge success. Go Valleys!!

Leteysha Randall
Women's Cricket Coach



Vanessa Pickering presents Kira Holmes with the newly-named trophy for Female Club Champion.

ALL ABILITIES PROGRAM

This year saw the culmination of four years hard work come to fruition. Let me explain.

Four years ago, when we started the program, we had a hope that we could support children and young adults in fulfilling dreams of playing in a cricket team in a competitive environment (should they wish to do so). At the time, it seemed like a stretch, but we knew if we persevered, it could be a reality "someday".

This year, due to generous funding from Special Olympics Queensland, we expanded our program to run over 2 different sessions. Friday afternoons remain our focus, with younger children spending time with us learning skills, making new friends, and loving playing cricket with their coaches and new friends.

Our new program on a Wednesday evening brings together teenagers and young adults (14+) together in an environment where they are taken through their paces in a more structure training environment. They undertake a combination of fielding, batting, and bowling drills in the nets with specialist coaching staff. This program is next level for some of the athletes as they train alongside our lower grade (neurotypical) teams and are enveloped in the Club atmosphere and camaraderie.

A big thanks must go to all the lower grade players who have taken the time to come over and welcome the athletes to the club and even gave them some tips. It may seem like a small gesture to them, but it means the world to the newer members of our Club.

What we are now seeing is a pathway for the program developing whereby we have seen several players come through our Friday afternoon program and have progressed to the more structured training program in the evening. One has even been identified by Qld Cricket as a potential for their Qld Intellectual Disability (ID) team! How marvellous is that ©

This year has also brought some new challenges with some very young children joining us (we don't turn anyone away!). The younger children require one-on-one support initially as they explore the environment and people around them. Many of these children are non-verbal and require that extra support to make them feel at ease. Next season we may need to look at a smaller group program for the younger children which is based on fundamental motor skill development, in addition to our traditional Friday afternoon program.

The only thing that may hinder this plan is the lack of volunteer coaches. As we grow, we need more people to join us as volunteers and coaches, so please don't hold back. If you are reading this and thinking that it sounds like a wonderful program to be involved in – if you love cricket and seeing joy on kids' faces, please think about joining us! All training is provided.

All our coaches and volunteers keep coming back as they say it's the highlight of their week spending time with these amazing kids and their families. Thanks to Clinton "George" Kempnich, Kiara Wood, Cameron, Craig and Harrison Willis, Mathilda Roantree, Kim Lawley (Special Olympics) and her beautiful daughter Jorja, Steve Gode, Joey Pratt, Harry Hunter, Marcus, Callum & Sophie Zipf, Michael, Tracy, and Jodi from Great Southern Bank (Michael drives all the way from the Sunshine Coast every Friday), Haydn Brumm (Qld ID team Captain), and Luke Garske. You are all legends and I love the enthusiasm you bring each and every week.

Over winter we will also be looking to start up our own presence on social media channels to help spread the word far and wide so that more families hear about the program and how they can get involved

So, as you can see there has been a lot happening this last season, with even more great things ahead, but none of it would be possible without the support of our sponsors:

Jim's Financial Services (Steve Gode),

Highway Motors,

Great Southern Bank,

Rail & Civil.

Ashgrove/The Gap Lions Club,

Taverner's Qld,

Qld Cricket,

Special Olympics,

Aspect Wealth Advisers,

Milford Assets,

Prism Surgical,

Conversio,

Colin Bushell Photography, and

Ideal Locksmiths.

Thank you all so very much.

Please consider joining us on this journey of providing opportunities to these children and their families. Email us at <u>allabilities@valleycricket.org.au</u> for more information or just a chat.

Karen Willis



All Abilities Program participants and coaches in the nets at Ashgrove.



VALLEY DISTRICT CRICKET CLUB FINANCIAL REPORTS & STATEMENTS

TREASURER'S REPORT

After emerging from a couple of uncertain years set against the backdrop of the COVID-19 pandemic, it was refreshing to be able to head into season 2022/2023 with a clear road ahead. During the pandemic, the Club made some very deliberate financial decisions to ensure we could 'hit the ground running' upon a return to some sense of normality. As we reflect upon the past 12 months, some of the key highlights that spring to mind include:

- The fantastic 125 year celebration dinner we held in August last year a great chance to reflect on the amazing achievements of our past, connect with many of our members and supporters and share our aspirations for the next chapter in our Club's journey.
- After many years of planning, we embarked upon the substantial upgrade of our clubhouse facility in conjunction with our co-tenants, GPS Rugby Club. Many thanks go to the Queensland Government for their funding support of the project, together with the support of Cricket Australia, via their Infrastructure Fund. We should all take great pride in the quality of facilities that we have at our Club and it was fabulous to be able to host our Seniors presentation night in our new facility. We look forward to hosting many more functions in the years to come and creating a hub for all our members and supporters to connect.
- The launch of the KFC T20 Max competition for both the men's and women's programs was an exciting initiative, which will no doubt continue to grow in the years to come and provided some great exposure to our players. Congratulations to our Women's team for progressing to the final and collecting some prizemoney along the way.
- Our Junior programs continue to underpin much of what we are able to achieve as a Club and we continue to make significant investments in our junior playing fields. Over the past 12 months, we have undertaken significant works to the Mt Maria playing fields to be able to retain two ovals for junior cricket. We continue to provide funding and equipment support to Mitchelton State High School to enable use of their facility for junior (and senior) cricket. We have further progressed works at the former Mitchelton Pony Club fields to establish some additional junior ovals and we will be embarking on some remediation work at Bancroft Park ahead of season 2023/2024. It would also be remiss of us not to acknowledge Richie Vidler who volunteers his time to assist in the mowing of a number of our junior playing fields to ensure these are in optimal condition each Saturday.

Richie is able to leverage the equipment utilised in our Social Enterprise Agreement with the Brisbane City Council in undertaking this work.

The Club continues to support and fund the growth of our All Abilities Program in connection with support from Special Olympics and many generous sponsors. Many thanks go to all of the fabulous volunteers involved in this program – your generosity in giving up your time and your commitment to this program are very much appreciated.

There have also been some challenges to overcome as the season has unfolded. After stepping into the role of general / operations manager during the height of the COVID pandemic, Matt Walter had done a stellar job in assisting the Club's Executive in operating the club on a day-to-day basis and driving a number of strategic projects forward. Whilst it was a shame to have to lost Matt to a role with Cricket Australia at the end of September, we are very grateful to the work Matt had done (and continues to do) in helping set the Club up for sustained success. We welcome Phil Surtees to this role and look forward to the contribution he will make as we move forward.

In a similar vein, we thank Amy Lee, our junior registrar, who decided to step down from this role at Christmas time. Amy has been a massive support for all of our junior families and supported many with their transition into our Club. Thank you Amy for everything you have given to this role and we wish your successor, Kim Lawley, all the very best in this important role moving forward.

Whilst March signals the end of our cricket season, the offseason has seen much activity both on an infrastructure front and support in our coaching programs:

- Following completion of the clubhouse facility works, the Club has embarked on a separate solar project, which will result in the installation of more than 70 solar panels on our clubhouse roof. Electricity costs are a significant expense associated with the Club's activities and it is hoped that the installation of these solar panels can help reduce our electricity costs by half and help to do our part in minimising the impacts of Climate Change.
- Planning has progressed in regard to stage 2 of our lighting upgrade project, with lighting on Peter Easton Oval to be upgraded to facilitate more night cricket playing opportunities. Many thanks to Tom Gibson and Neil Stubbings who are assisting the club in managing this project.

 Season 2023/2024 will see the Club significantly invest into our coaching programs with the formal appointment of Peter Drinnen as our Club's Director of Coaching. Peter will work very closely with all of our coaches across the Men's, Women's and Junior programs to ensure there is alignment across our coaching experiences. The Club is also investing in additional coaching support for our lower grade and junior players.

The many projects and investments noted above are only possible because of the financial position and financial performance of the Club over many years. For season 2022/2023:

- The Club recorded a net surplus for the year of \$118,004, which includes grant funding and donations for various capital projects, as well as depreciation and amortisation of our assets.
- The Club's adjusted 'operating profit' excluding these items was approximately \$85,000, which was largely driven by savings in our facility expenses (primarily Yoku Road) and our operations and administrative expenses (primarily due to the general manager and junior registrar positions being vacant for parts of our financial year).
- Our profits are continually being reinvested into further improvements to our facilities and programs, with funds also being set aside for some larger projects that the Club would like to embark on moving forward.

The Executive Committee places great importance on ensuring the Club operates in a financially responsible manner. The financial result, when coupled with the Club's strong financial position, allows the Club to continue delivering improvements to the playing and training facilities offered to our members, reinvesting in the coaching and support offered to our playing members, as well as funding programs to allow more people to enjoy the great game of cricket (ie.All Abilities Program).

All of this would not be possible without the support of all our players and families who make up our great Club and we thank you very much for your ongoing support. On behalf of the Club, I would also like to pay particular thanks to the following supporters and volunteers who allow the Club to deliver on its commitment to 'keeping youth busy in sport':

 Our sponsors who continue to invest in the Club. We would not be able to achieve what we do as a club without your support so it is greatly appreciated.

- Our Club's employees, many of whom go above and beyond what is reasonably expected of them, to ensure they deliver for our Club and its members.
- Our volunteers across our junior, women's and men's programs who are the beating heart of the Club. There are insufficient words to say thank you for the hours of sacrifice you make for the Club, the majority of which go largely unnoticed to many around our Club.
- The Queensland State Government, as well as Queensland Cricket and the Cricket Australia Infrastructure Fund, for their ongoing support in contributing to larger capital projects the Club looks to execute to improve the facilities for our members.
- Our volunteers who have served on various committees
 across the Club throughout season 2022/23. Whether it be
 Cricket Committees for the men's and women's programs,
 the Junior Management Committee, the Supporters
 Association or the Club's Executive. The contribution
 each and every one of you make in your roles is critical to
 the success of our Club. Your efforts do not go unnoticed.

The Club is currently undertaking a strategic review of operations to plan for its next phase of growth and to ensure it continues to meet the needs of our members for today and the years to come. Over the course of the next 12 months, the Club's Executive, together with the Junior Management Committee and other sub committees, will start working towards a number of strategic actions in this regard. It is important that our financial performance and position is well managed to allow us to deliver on the strategic priorities identified in the process.

Many thanks to Pat Culpan and Peter Kent who provide tremendous support and assistance in my role as club Treasurer. Peter Kent in particular continues to look after our books and makes my job super easy (pun intended). A big thank you to the Junior Management Committee, my fellow Executive members, other volunteers and finally to our many sponsors who contribute to Keeping Youth Busy in Sport. Without each and every one of your valuable inputs we would not be in a position where we can offer so many men and women, boys and girls the opportunity to experience the great game of cricket.

Mark Jones Honorary Treasurer



Director of Coaching Peter Drinnen (L) with our Patron Allan Border AO at the 125th Anniversary Dinner



Director:

Russell Maddock CPA

INDEPENDENT AUDITOR'S REPORT TO THE MEMBERS OF VALLEY DISTRICT CRICKET CLUB INC.

Scope

We have audited the Balance Sheet and Income & Expenditure Statement of the Valley District Cricket Club Inc for the year ended 30 April 2023.

The Office Bearers are responsible for the preparation and presentation of the Balance Sheet and Income & Expenditure Statement and the information contained therein. I have conducted an independent audit of the Balance Sheet and Income & Expenditure Statement in order to express an opinion on it to the members of the Valley District Cricket Club.

Our audit has been conducted in accordance with Australian Auditing Standards to provide reasonable assurance as to whether the Balance Sheet and Income & Expenditure Statement are free of material misstatement.

Our procedures included examination, on a test basis, of evidence supporting the amounts in the Balance Sheet and Income & Expenditure Statement and the evaluation of accounting policies and significant accounting estimates. These procedures have been undertaken to form an opinion as to whether, in all material respects, the Balance Sheet and Income & Expenditure Statement present a view which is consistent with our understanding of the financial position and the results of the operations of the Valley District Cricket Club.

The audit opinion expressed in this report has been formed on the above basis.

Qualification

It is not possible to establish control over donations, subscriptions and fund raising income prior to their entry into the accounting records, nor is it practical for me to ensure that all such income has been received and recorded. Our audit relating to donations, subscriptions, and fund raising income was therefore limited to the amounts recorded in the financial statements.

Qualified Audit Opinion

In our opinion, except for the effect, if any, on the Balance Sheet and Income & Expenditure Statement of the matter referred to in the qualification paragraph, the Balance Sheet and Income & Expenditure Statement presents fairly the financial position of the Valley District Cricket Club as at the 30 April 2023 and the results of its operations for the year then ended.

Russell Maddock CPA Russ Maddock & Co

18th July 2023

Suite 9A, Level 1 84 Brisbane Road Labrador Qld 4215

Postal address PO Box 669 Helensvale Qld 4212 T: (07) 5532 5050 E: info@maddock.co W: www.maddock.co



VALLEY DISTRICT CRICKET CLUB INC.

PROFIT & LOSS STATEMENT FOR THE YEAR ENDED 30 APRIL 2023

| 2022 | | | 2023 |
|-----------------------|--|------------------------|------------|
| \$ | Income | | \$ |
| | CA/QCA Funding | | |
| 127,586.85 | ACA/CA/QCA Funding | 130,970.84 | |
| 416.67 | QCA Lord Taverner's Sponsorship | 416.67 | |
| 128,003.52 | | | 131,387.51 |
| | Match Fees & Subscriptions | | |
| 89,709.33 | Seniors | 78,108.83 | |
| 265,798.03 | Juniors | 277,434.55 | |
| 355,507.36 | | | 355,543.38 |
| | Canteen | | |
| 135,097.37 | Sales | 131,869.97 | |
| 1,479.90 | Club Social Functions | 4,121.50 | |
| | Less: Cost of Sales | | |
| (117,555.27) | Canteen Stock & Expenses | (98,627.21) | |
| 19,022.00 | | | 37,364.26 |
| 24.022.04 | Other Income | 10,000,15 | |
| 36,023.91 | Sponsorships | 49,080.16 | |
| 2,481.69 | VDCC Old Boys Association | 2,342.78 | |
| 12,380.91 | Ground & Clubhouse Hire | 5,221.84 | |
| 410.06 | Bank Interest | 2,727.63 | |
| 33,575.11 | Cricket Academy Art Unions & Raffles | 26,109.78 | |
| 0.024.40 | Merchandise Sales | 1,188.26 | |
| 9,924.49 | Grass Cutting | 11 170 92 | |
| 15,871.20 1,240.91 | Donations Cutting | 11,179.82 63,848.01 | |
| 1,240.91 | Prizemoney (T20 Max) | 2,500.00 | |
| 409.09 | Commissions | 0.00 | |
| 112,317.37 | Commissions | 0.00 | 164,198.28 |
| 112,317.37 | | | 104,170.20 |
| 614,850.25 | Total Income | | 688,493.43 |
| | | | |
| | Expenses | | |
| | Fees & Charges | | |
| 4,993.60 | QCA/Player Insurance | 6,739.36 | |
| 9,635.00 | Qld Sub Districts Cricket Assoc. | 6,679.55 | |
| 17,682.73 | Brisbane North Junior Cricket Assoc. | 18,205.45 | |
| 5,780.91 | Warehouse Cricket Association | 5,689.54 | |
| 0.00 | Other Junior Cricket Associations | 0.00 | 27 212 00 |
| 38,092.24 | C | | 37,313.90 |
| 20 006 54 | Cricket Equipment & Players Expenses | 47 257 62 | |
| 39,996.54 | Cricket Ball Expenses | 47,257.62 | |
| 1,793.21 1,216.36 | Cricket Equipment Expenses Scorebooks | 6,500.70 2,041.82 | |
| 31,499.96 | Coaching Director | 33,999.96 | |
| 48,357.27 | Coaching Director Coaching - Seniors (Men & Women) | 43,942.55 | |
| 18,465.00 | Coaching - Juniors | 22,016.36 | |
| 10,405.00 | Trial Match Costs | 540.00 | |
| 6,292.60 | Trophy Night - Seniors | 2,491.49 | |
| 4,772.04 | Trophy Day - Juniors | 4,949.08 | |
| 84,581.57 | Club Shirts, Caps & Merchandise | 74,371.81 | |
| 236,974.55 | , <u>r</u> | ,=101 | 238,111.39 |
| ,,,, | | | |

PTO for further EXPENSES

| 2022 | | | 2023 |
|-------------|--|------------|------------|
| \$ | EXPENSES (continued) | | \$ |
| | Facilities Repairs & Maintenance | | |
| 75,623.24 | Ground Maintenance | 67,873.89 | |
| 17,021.12 | Groundsman - Wages | 8,706.31 | |
| 1,524.66 | Superannuation (Groundsman) | 944.88 | |
| 2,301.92 | Workers Compensation | 2,453.50 | |
| 17,136.27 | Lighting & Nets | 14,574.67 | |
| 11,525.23 | Council Rates & Lease Charges | 8,346.89 | |
| 2,456.38 | Machinery Repairs & Maintenance | 367.71 | |
| 0.00 | Ground Hire Expense | 255.00 | |
| 5,270.99 | Building Maintenance/Cleaning | 5,512.82 | |
| 2,233.29 | Waste Disposal | 2,964.30 | |
| 17,532.90 | General Insurance | 12,639.86 | |
| 152,626.00 | | | 124,639.83 |
| | General Operations & Administration Expenses | | |
| | Telephone | | |
| 1,492.53 | Stationery | 307.84 | |
| 9,999.58 | Bank Charges | 9,710.18 | |
| 4,934.31 | Donations | 2,000.00 | |
| 7,000.00 | Honoraria | 7,000.00 | |
| 105,600.40 | Administrators: | | |
| | Salaries & Wages | 77,776.12 | |
| | Superannuation | 7,667.48 | |
| 3,300.00 | Game Development | 1,662.00 | |
| 0.00 | Live Streaming Costs | 0.00 | |
| 874.85 | Government Charges & Fees | 725.85 | |
| 286.22 | Postage & Shipping | 226.78 | |
| 3,373.75 | Club Functions & Meetings | 3,358.12 | |
| 0.00 | Advertising | 1,335.53 | |
| 2,075.27 | Gas | 1,617.57 | |
| 15,063.58 | Electricity | 19,246.05 | |
| 4,007.23 | Computer, Website & Software Expenses | 4,451.38 | |
| 3,100.00 | Audit & Bookkeeping Expenses | 1,200.00 | |
| 161,107.72 | | | 138,284.90 |
| 588,800.51 | Total Operating Expenses | | 538,350.02 |
| 26,049.74 | Operating Surplus / (Deficit) | | 150,143.41 |
| | Depreciation & Amortisation | | |
| 21,821.38 | Depreciation & Amorusation Depreciation | 25 200 10 | |
| | Amortisation | 25,209.10 | |
| 70,415.46 | | 67,391.24 | |
| 0.00 | Loss (Profit) on Disposal of Assets | (4,789.35) | 97 910 00 |
| 92,236.84 | Total Exmanded | | 87,810.99 |
| 681,037.35 | Total Expenses Profit (Loss) Before Abnormal Items | | 626,161.01 |
| (66,187.10) | r rotit (Loss) Defore Abhormai Hems | | 62,332.42 |
| | Abnormal Income | | |
| 204,021.52 | Grants | | 55,671.89 |
| 137,834.42 | Net Surplus / (Deficit) | • | 118,004.31 |

VALLEY DISTRICT CRICKET CLUB INC. BALANCE SHEET AS AT 30 APRIL 2023

| 2022 | | | 2023 |
|--------------|--|--------------|---------------|
| \$ | | | \$ |
| | Current Assets | | |
| | Cash on Hand | | |
| 9,330.88 | Suncorp Cheque Account | 50,202.69 | |
| 303,890.29 | Suncorp - VDCC Special Projects A/c | 136,617.92 | |
| 3,000.00 | Suncorp - Cash Card Account | 3,000.00 | |
| 241.50 | Petty Cash (Woolworth Gift Card) | 241.50 | |
| 316,462.67 | Total Cash on Hand | | 190,062.11 |
| | | | |
| 25,164.45 | Stock | 53,849.63 | |
| 8,454.55 | Prepayments (Anniversary Dinner) | 0.00 | |
| 2,472.73 | Memorabilia Held for Sale | 0.00 | |
| 50,783.69 | Sundry Debtors | 100,505.72 | |
| | | | 154,355.35 |
| 403,338.09 | Total Current Assets | | 344,417.46 |
| | | | |
| | Current Liabilities | | |
| 80,358.02 | Trade Creditors | 57,910.70 | |
| 3,978.79 | Other Creditors | 22,440.68 | |
| 506.87 | Net GST Obligation | 10,787.81 | |
| 84,843.68 | Total Current Liabilities | | 91,139.19 |
| | | | |
| 318,494.41 | Working Capital | | 253,278.27 |
| | | | |
| | Non-Current Assets | | |
| | Buildings & Improvements | | |
| 3,176.84 | Roller Shed at cost | 3,176.84 | |
| 136,222.27 | Groundsman's 6-Bay Shed at cost | 136,222.27 | |
| 94,882.49 | Pavilion (Peter Easton Oval) | 94,882.49 | |
| 184,255.68 | Improvements at cost | 184,255.68 | |
| 0.00 | Clubhouse Redevelopment (2022/23) | 145,089.45 | |
| (193,855.32) | Amortisation - Building & Improvements | (205,065.84) | |
| 224,681.96 | Total Buildings & Improvements | | 358,560.89 |
| | | | |
| | Plant, Machinery & Equipment | | |
| 332,317.84 | Plant, Machinery & Equipment | 398,315.35 | |
| (229,007.60) | Accum. Deprec Plant, Machinery & Equip. | (250,445.55) | = |
| 103,310.24 | Total Plant & Equipment | | 147,869.80 |
| | | | |
| 100.021.00 | Grounds | 400.004.00 | |
| 409,821.88 | Ground Redevelopment (at cost) | 409,821.88 | |
| 208,375.14 | Field Lighting Project (at cost) | 210,205.14 | |
| 125,243.58 | Nets Refurbishment 07/08 (at cost) | 125,243.58 | |
| 117,653.17 | New Nets/Old Groundsman's Shed (at cost) | 117,653.17 | |
| 29,585.45 | New Wicket - Jubilee Park | 29,585.45 | |
| 93,626.36 | Nets Refurbishment 21/22/23 (at cost) | 118,826.36 | |
| 0.00 | Mitchelton Pony Club Redevelopment | 11,264.50 | |
| 0.00 | Mt Maria Redevelopment Amortisation - Grounds | 22,638.18 | |
| (553,622.00) | Total Grounds | (609,802.72) | 125 125 51 |
| 430,683.58 | | • | 435,435.54 |
| 758,675.78 | Total Non-Current Assets | | 941,866.23 |
| | Non Current Liabilities | | |
| 4 407 60 | Non-Current Liabilities Vidler Memorial Trophy Trust | 1 167 60 | |
| 4,497.60 | Vidler Memorial Trophy Trust | 4,467.60 | 4 467 60 |
| 4,497.60 | Total Non-Current Liabilities | | 4,467.60 |
| 1 072 672 50 | Not Assets | | 1 100 676 00 |
| 1,072,672.59 | Net Assets | : | 1,190,676.90 |
| | | | |
| 004.000.17 | Accumulated Funds | | 1.072 (77 = 7 |
| 934,838.17 | Balance 1 May 2022 | | 1,072,672.59 |
| 137,834.42 | Current Year Surplus / (Deficit) | | 118,004.31 |
| 1,072,672.59 | Total Accumulated Funds | : | 1,190,676.90 |

TROPHIES & AWARDS

<u>Keith Dudgeon Sports Goods Trophy - Men's First Grade Champion:</u>

Jack Wildermuth - 555 runs, 3 catches, 9 wickets: 21.15 points

<u>Vanessa Pickering Trophy – Women's First Grade Champion:</u>

Kira Holmes - 865 runs, 26 catches, 11 stumpings: 38.15 points

Gill Chapman Trophy - First Grade Squad Encouragement Award:

Tom Collier Mens: Ladies: Sianna Ginger

Geoff Trivett Trophy - First Grade Limited Over Champion:

Hugh Weibgen – 393 runs, 10 wickets, 8 catches: 18.19 points

A.C. Dibdin Trophy for Lower Grades Champion (male):

Men: Saxon Jeh (331 runs, 66 wickets, 10 catches: 39.33 points)

Maryanne Brandon Trophy for Lower Grades Champion (female):

Ladies: Finley Hoger (152 runs, 28 wickets, 4 catches: 16.96 points)

Peter Easton Trophy for the Foremost Under 18 Grade Players:

Callum Vidler Mens: Ladies: Sianna Ginger

Ken Mossop Memorial Trophy for Most Runs in all Grades:

Kira Holmes - 865 runs in Women's 1st Grade

Norm McMahon Memorial Trophy for Most Wickets in all Grades:

Saxon Jeh - 66 wickets

Ray Heaps Trophy for Highest Score in all Grades:

Adam Lockhart-Krause - 235* runs v Gold Coast in 2nd Grade

C.R. Thorne Memorial Trophy for Highest Partnership all Grades:

Dylan McLachlan and Joshua Neill

324 runs v Toombul in 1st Grade

Doug Thorne Memorial Trophy for Best Bowling Performance:

Kyle Coleman - 7 / 28 v University of Queenland in 5th Grade

Doug Murphy Memorial Trophy - Most Dismissals by Wicket Keeper:

Kira Holmes - 37 (26 catches & 11 stumpings) in Women's First Grade

W. Leggat Memorial Trophies for Most Catches by a Fieldsman:

Fergus Rees and Eleanor Swanepoel - 15 catches

Averages Trophies:

Qualification Rules: (Semi-Finals and Finals are included)

Batting: Senior Grades: Minimum 7 innings and 200 runs

U/17 Lord's Taverners: Minimum 4 innings, or two thirds

of most number of innings, and 100 runs

Senior Grades: Minimum 65 overs and 15 wickets Bowling:

U/17 Lord's Taverners: Minimum 30 overs and 6 wickets Women's 1st Grade Batting: Mikayla Hinkley – 674 runs @ 51.85

Women's 1st Grade Bowling: Sianna Ginger – 36 wickets @ 9.72 Women's 2nd Grade Batting: Kylie White – 216 runs @ 36.00 Women's 2nd Grade Bowling: Finlay Hoger - 21 wickets @ 22.14

1st Grade Batting: Jack Wildermuth - 555 runs @ 111.00 **1st Grade Bowling:** Cameron Boyce - 16 wickets @ 19.88 **2nd Grade Batting:** Finlay McCreath – 428 runs @ 53.50 2nd Grade Bowling: Morgan Galvin - 15 wickets @ 20.27

3rd Grade Batting: Ethan Du Payne – 238 runs @ 47.60 3rd Grade Bowling: Josh Gittins – 23 wickets @ 16.87 4th Grade Batting: Will Garske – 245 runs @ 35.00

4th Grade Bowling: Archie Ramanathan – 28 wickets @ 11.46 5th Grade Batting: Hilton Stephems – 282 runs @ 40.29

5th Grade Bowling: Hayden Bloomfield – 20 wickets @ 6.65 6th (1) Grade Batting: Fergus Rees - 711 runs @ 54.89

6th (1) Grade Bowling: Clinton Kempnich - 30 wickets @ 10.80

6th (2) Grade Batting: Max Clark – 221 runs @ 36.83 6th (2) Grade Bowling: Jack Irwin - 21 wickets @ 12.76

C1 Sub Districts Batting: no qualifiers

C1 Sub Districts Bowling: Steve Gode - 34 wickets @ 14.85 U/17 LT Grade Batting: Harry Frost – 501 runs @ 33.40 U/17 LT Grade Bowling: Saxon Jeh - 23 wickets @ 15.96

Players of the Finals

4th Grade: Saxon Jeh 6th Grade: Fergus Rees U19 (Male): Cooper Mackie

Most Valuable Players

Mel Lowings Cup: Josh Durkin (161 runs, 11 wickets & 1 catch: 9.53 points) Kookaburra Cup: Harry Carrol (106 runs, 4 wickets & 1 catch: 5.08 points) Paul Pink Shield: Chelsea Dale (116 runs, 5 wickets & 2 catches: 6.08 points) Under 19 Women: Ella Harvey (91 runs & 1 wicket: 3.13 points)

Under 19 Men: Hugh Weibgen (284 runs & 4 wickets: 10.12 points)

Frank Flynn Memorial Trophies:

Awarded to special club members who provided outstanding service and

great club spirit: Liz Collier

Col Hoy Memorial Encouragement Award Trophies:

Presented in recognition of the performances, potential and good attitude of these players: Morgan Galvin, Connor Nowlan, Tasmin Gandhi & Charlotte Serisier.

Frank & Noreen Vidler Memorial Trophy:

Awarded to the person who has made the most significant contribution to junior or youth cricket this season: **Brett Sweeney**

Aggregate Awards

Women's 1st Grade Batting: Kira Holmes – 865 runs Women's 1st Grade Bowling: Sianna Ginger – 36 wickets Women's 2nd Grade Batting: Eden Colen – 235 runs Women's 2nd Grade Bowling: Finley Hoger - 21 wickets 1st Grade Two Day Batting: Jack Wildermuth - 555 runs 1st Grade Two Day Bowling: Zanden Jeh - 23 wickets 1st Grade One Day Batting: Hugh Weibgen - 155 runs 1st Grade One Day Bowling: Cameron Boyce - 12 wickets 1st Grade T20 Batting: Hugh Weibgen – 238 runs 1st Grade T20 Bowling: Cameron Boyce - 9 wickets 2nd Grade Two Day Batting: Connor Nowlan - 455 runs 2nd Grade Two Day Bowling: Liam Petersen – 16 wickets 2nd Grade One Day Batting: Tom Collier - 108 runs 2nd Grade One Day Bowling: Damon Gale - 5 wickets **2nd Grade T20 Batting:** Brock McLachlan – 168 runs 2nd Grade T20 Bowling: Joseph Pratt - 6 wickets 3rd Grade Batting: Cooper Mackie - 346 runs 3rd Grade Bowling: Josh Gittins - 23 wickets 4th Grade Batting: Timothy Agapow - 347 runs **4th Grade Bowling:** Archie Ramanathan – 28 wickets 5th Grade Batting: Jason Nowlan - 310 runs 5th Grade Bowling: Henry Harris - 28 wickets 6th (1) Grade Batting: Fergus Rees - 711 runs 6th (1) Grade Bowling: Clinton Kempnich - 30 wickets 6th (2) Grade Batting: Max Clark - 221 runs

6th (2) Grade Bowling: Jack Irwin - 21 wickets C1 Sub Districts Batting: Tristan Tinetti - 165 runs C1 Sub Districts Bowling: Steve Gode – 34 wickets U/19 Grade Batting (male): Hugh Weibgen - 284 runs U/19 Grade Bowling (male): Archie Ramanathan - 10 wickets U/17 LT Grade Batting: Harry Frost – 501 runs

U/17 LT Grade Bowling: Saxon Jeh - 23 wickets

Paul Pink Shield U/15 Girls Batting: Chelsea Dale – 116 runs Paul Pink Shield U/15 Girls Bowling: Chelsea Dale – 5 wickets Kirby Short Cup U/19 Girls Batting: Ella Harvey – 91 runs

Kirby Short Cup U/19 Girls Bowling: Finley Hoger & Billie Ryan – 4 wickets

Over 40's (1) Batting: Matt McFadden - 45 runs Over 40's (1) Bowling: Craig Willis – 3 wickets Over 40's (2) Batting: Owen Gilchrist - 73 runs Over 40's (2) Bowling: Richard Anderson – 9 wickets Mel Lowings Cup Batting: Joshua Durkin - 161 runs Mel Lowings Cup Bowling: Joshua Durkin – 11 wickets Kookaburra Cup Batting: Nicholas Parrott - 120 runs Kookaburra Cup Bowling: Royce Khan – 7 wickets

QSDCA Futures League (Valley Blue) Batting: Braidyn Polich – 91 runs QSDCA Futures League (Valley Blue) Bowling: Leigh Hillier – 5 wickets QSDCA Futures League (Valley White) Batting: Samuel Wilcox - 68 runs **QSDCA Futures League (Valley White) Bowling:** George Philp – 5 wickets

REPRESENTATIVE PLAYERS - 2022/23

| AUSTRALIA (Men) | Usman Khawaja |
|-----------------------------------|--|
| AUSTRALIA (Women) | Jess Jonassen |
| AUSTRALIA UNDER 19 (Women) | Sianna Ginger |
| AUSTRALIA UNDER 19 (Men) | Callum Vidler Hugh Weibgen |
| AUSTRALIA INDIGENOUS TEAM (Women) | Mikayla Hinkley Christina Coulson |
| AUSTRALIA INDIGENOUS TEAM (Men) | Dylan McLachlan |
| QUEENSLAND | Usman Khawaja Jack Wildermuth Mark Steketee |
| QUEENSLAND (Women) | Jess Jonassen Mikayla Hinkley Georgia Prestwidge Kira Holmes Sianna Ginger |
| QUEENSLAND 2 ND XI | Zanden Jeh |





Hugh Weibgen and Sianna Ginger were both selected to captain the Queensland Under 19 sides and then were both selected in the Australian Under 19 sides. Sianna also earned selection for the Queensland Fire.



Dylan McLachlan, Mikayla Hinkley and Christina Coulson ready to represent Queensland at the National Indigenous Cricket Championships.

Dylan and Christina were also selected as captains.

HONOUR BOARD - 2022/23

TOP 10 TABLES

First - Sixth Grades, C1 Sub Districts Grades & Under 16 Lord's Taverners Grade

(Not including performances in some One Day & T20 Competitions such as in First Grade, Over 40's Grade, Mel Lowings Cup & Kookaburra Cup)

TOP 10 RUN-SCORERS

| | Player | Total |
|----|---------------|-------|
| 1 | FL Rees | 741 |
| 2 | HR Frost | 556 |
| 3 | JD Wildermuth | 555 |
| 4 | LM Ward | 546 |
| 5 | TA Collier | 516 |
| 6 | JS Neill | 475 |
| 7 | FDW McCreath | 461 |
| 8 | CJ Nowlan | 455 |
| 9 | CP Mackie | 425 |
| 10 | NA Parrott | 422 |

TOP 10 WICKET-TAKERS

| | Player | Total |
|---|---------------|-------|
| 1 | HG Harris | 65 |
| 2 | S Jeh | 59 |
| 3 | AA Ramanathan | 41 |
| 4 | SJ Gode | 34 |
| 5 | CF Kempnich | 33 |
| | SP Lewis | 33 |
| 7 | JJ Gittins | 31 |
| 8 | ET Shepherd | 30 |
| 9 | KJ Coleman | 26 |
| | MT Stubbings | 26 |

TOP 10 FIELDING DISMISSALS (including 'keepers)

| | Player | Catches | Stumpings | Total |
|----|--------------|---------|-----------|-------|
| 1 | WA Nickelson | 21 | 9 | 30 |
| 2 | WA Garske | 25 | 4 | 29 |
| 3 | JS Johnston | 21 | 5 | 26 |
| 4 | JS Draper | 20 | 3 | 23 |
| | DP McLachlan | 19 | 4 | 23 |
| 6 | JK Joyce | 20 | 1 | 21 |
| | MG Horswill | 16 | 5 | 21 |
| 8 | MJ Sheather | 12 | 6 | 18 |
| 9 | SA Rees | 11 | 4 | 15 |
| 10 | FL Rees | 13 | 0 | 13 |

TOP 10 FIRST GRADE CHAMPION POINT SCORERS

Player **Points**

| 1 | JD Wildermuth | 21.15 |
|----|---------------|-------|
| 2 | DP McLachlan | 19.42 |
| 3 | JS Neill | 15.45 |
| 4 | Z Jeh | 13.7 |
| 5 | HD Weibgen | 13.16 |
| 6 | JH Beath | 11.55 |
| 7 | FS Thomasson | 8.97 |
| 8 | TA Collier | 8.16 |
| 9 | CJ Boyce | 7.63 |
| 10 | BC Floros | 6.82 |
| | | |

| vvomen | | | | | | |
|--------|---------------|--------|--|--|--|--|
| | Player | Points | | | | |
| 1 | KJ Holmes | 38.15 | | | | |
| 2 | SU Ginger | 31.56 | | | | |
| 3 | MC Hinkley | 26.92 | | | | |
| 4 | CR Coulson | 20.63 | | | | |
| 5 | GK Prestwidge | 16.75 | | | | |
| 6 | EJ Swanepoel | 14.95 | | | | |
| 7 | HR Hogan | 13.44 | | | | |
| 8 | LBK Bourke | 12.99 | | | | |
| 9 | MM McCartney | 6.86 | | | | |
| 10 | AL Harris | 6.79 | | | | |

TOP 10 CLUB* CHAMPION POINT SCORERS

| | Player | Points |
|----|--------------|--------|
| 1 | S Jeh | 39.33 |
| 2 | FL Rees | 30.13 |
| 3 | HG Harris | 30.11 |
| 4 | CJ Nowlan | 22.75 |
| 5 | CP Mackie | 21.93 |
| 6 | WA Garske | 21.70 |
| 7 | LM Ward | 19.08 |
| 8 | JL Irwin | 18.87 |
| 9 | WA Nickelson | 18.78 |
| 10 | SP Lewis | 18.66 |

^{*} not including First Grade # Ineligible due to suspension.

(Points system for the above two tables: .03/run, .40/wicket, .30/catch, .40/stumping)

OUTSTANDING PERFORMANCE TABLES

CENTURY SCORERS

| | Player | Score | Grade | Opponents |
|----|--------------------|-------|-----------------|--------------------------|
| 1 | AA Lockhart-Krause | 235* | 2nd Grade | Gold Coast |
| 2 | TA Collier | 194 | 2nd Grade | Toombul |
| 3 | DP McLachlan | 188 | 1st Grade | Toombul |
| 4 | MC Hinkley | 154 | Valley Women | Gold Coast |
| 5 | JS Neill | 140* | 1st Grade | Toombul |
| 6 | KJ Holmes | 139 | Valley Women | Gold Coast |
| 7 | JD Wildermuth | 138* | 1st Grade | South Brisbane |
| 8 | HD Weibgen | 137 | Under 19 (male) | Gold Coast |
| 9 | KJ Holmes | 132 | Valley Women | Western Suburbs |
| 10 | MS Clark | 127 | 6th(2) Grade | University of Queensland |
| 11 | JD Wildermuth | 122 | 1st Grade | Ipswich |
| 12 | TW Agapow | 120 | 4th Grade | University of Queensland |
| 13 | HS Stephens | 114 | 5th Grade | Sandgate-Redcliffe |
| | HR Frost | 114 | Taverners | Sandgate-Redcliffe |
| 15 | JD Wildermuth | 109 | 1st Grade | Northern Suburbs |
| 16 | KS Ezzy | 108 | 4th Grade | Sandgate-Redcliffe |
| 17 | CJ Galvin | 104* | 2nd Grade | Sandgate-Redcliffe |
| 18 | FDW McCreath | 103* | 2nd Grade | Gold Coast |
| 19 | SM Hadfield | 102* | 4th Grade | Gold Coast |

CENTURY PARTNERSHIPS

| | Player | Player | Runs | Wicket | Grade | Opponents |
|----|--------------------|---------------|------|--------|-------------------|---------------------------------|
| 1 | JS Neill | DP McLachlan | 324 | 3 | 1st Grade | Toombul |
| 2 | AA Lockhart-Krause | FDW McCreath | 294* | 5 | 2nd Grade | Gold Coast |
| 3 | MC Hinkley | SU Ginger | 237 | 3 | Valley Women | Gold Coast |
| 4 | CP Mackie | HD Weibgen | 164* | 2 | Under 19 | Northern Suburbs |
| 5 | JD Wildermuth | TA Collier | 152* | 5 | 1st Grade | South Brisbane |
| | KJ Holmes | LBK Bourke | 152 | 1 | Valley Women | Ipswich |
| 7 | WA Garske | CJ Galvin | 143 | 2 | 4th Grade | Redlands |
| 8 | JS Nowlan | HS Stephens | 140 | 4 | 5th Grade | Sandgate-Redcliffe |
| 9 | TA Collier | BD McLachlan | 139 | 3 | 2nd Grade | Toombul |
| 10 | HD Weibgen | DP McLachlan | 138 | 3 | 1st Grade | Wynnum-Manly |
| 11 | HD Weibgen | EG Du Payne | 137 | 4 | Under 19 | Gold Coast |
| | KJ Holmes | LK Taylor | 137 | 1 | Valley Women | Western Suburbs |
| 13 | KJ Holmes | HR Hogan | 132 | 2 | Valley Women | Gold Coast |
| 14 | CJ Nowlan | CP Mackie | 131 | 1 | 2nd Grade | Sunshine Coast |
| | HW Mercer | BT Wilson | 131 | 6 | Futures Blue | University of Queensland |
| 16 | HR Frost | LM Ward | 129 | 1 | Taverners | Wide Bay |
| 17 | CP Mackie | CJ Galvin | 124 | 2 | 3rd Grade | Sandgate-Redcliffe |
| 18 | HD Weibgen | JD Wildermuth | 123 | 3 | 1st Grade | University of Queensland |
| 19 | TA Collier | FDW McCreath | 122 | 4 | 2nd Grade | Toombul |
| 20 | HR Frost | LM Ward | 119 | 1 | Taverners | Sandgate-Redcliffe |
| 21 | TW Agapow | MRJ Pickford | 118 | 7 | 4th Grade | University of Queensland |
| 22 | KA White | EG Harvey | 114 | 1 | Valley Women | Gold Coast |
| 23 | HD Weibgen | JD Wildermuth | 112* | 3 | 1st Grade - 1 Day | Wynnum-Manly |
| 24 | KJ Holmes | LK Taylor | 111 | 1 | Valley Women | Sunshine Coast |
| 25 | LM Ward | HR Frost | 105 | 1 | Taverners | Darling Downs SWQ |
| | AJ Gode | UT Khawaja | 105 | 1 | 1st Grade T20 | Gold Coast |
| | HD Weibgen | JS Neill | 105 | 3 | 1st Grade T20 | Sunshine Coast |
| | OS Gilchrist | GC Brown | 105 | 2 | Over 40(2) | Over 40's |
| 29 | R Royce | BA Ferguson | 103 | 5 | Sub Dist One Day | Brisbane Stallions Cricket Club |
| 30 | LK Taylor | EG Harvey | 102* | 3 | Valley Women | South Brisbane/Northern Suburbs |
| | JS Nowlan | SA Read | 102 | 3 | 5th Grade | University of Queensland |

^{* =} Unbroken Partnership

10 WICKETS OR MORE IN A MATCH

| Player | Figures | Grade | Opponents |
|-----------------|---------|-------|-----------|
| Nil this season | | | |

6 WICKETS OR MORE IN AN INNINGS

| | Player | Figures | Grade | Opponents |
|----|---------------|---------|--------------|--------------------------|
| 1 | KJ Coleman | 7-28 | 5th Grade | University of Queensland |
| 2 | MC Hinkley | 6-2 | Valley Women | Wynnum-Manly |
| 3 | BH Ryan | 6-21 | Valley Women | Sunshine Coast |
| 4 | HG Harris | 6-25 | 6th(2) Grade | Redlands |
| 5 | CM Raisbeck | 6-30 | 4th Grade | Western Suburbs |
| 6 | AA Ramanathan | 6-31 | 4th Grade | Gold Coast |
| 7 | GK Prestwidge | 6-32 | Valley Women | Gold Coast |
| 8 | JM Lait | 6-50 | 2nd Grade | Sunshine Coast |
| 9 | S Jeh | 6-53 | 4th Grade | University of Queensland |
| 10 | CJ Boyce | 6-69 | 1st Grade | Sunshine Coast |
| 11 | JJ Gittins | 6-131 | 4th Grade | South Brisbane |

5 WICKETS IN AN INNINGS

| | Player | Figures | Grade | Opponents |
|----|---------------|---------|-------------------|--------------------------|
| 1 | CJ Boyce | 5-14 | 1st Grade - 1 Day | Toombul |
| | CJ Boyce | 5-14 | 1st Grade | Sandgate-Redcliffe |
| 3 | HG Harris | 5-15 | 6th(2) Grade | Sandgate-Redcliffe |
| 4 | MT Stubbings | 5-16 | 4th Grade | Gold Coast |
| | AA Ramanathan | 5-16 | 4th Grade | South Brisbane |
| 6 | GK Prestwidge | 5-17 | Valley Women | Ipswich |
| | ST McInerney | 5-17 | Sub Dist One Day | Tuskers |
| 8 | AA Ramanathan | 5-20 | Under 19 | University of Queensland |
| | HR Bloomfield | 5-20 | 5th Grade | University of Queensland |
| 10 | CF Kempnich | 5-21 | 6th(1) Grade | South Brisbane |
| | RAJ Anderson | 5-21 | Over 40(2) | Sandgate-Redcliffe |
| 12 | HR Bloomfield | 5-23 | 5th Grade | Toombul |
| 13 | AA Ramanathan | 5-24 | 5th Grade | Wynnum-Manly |
| | JL Irwin | 5-24 | 6th(2) Grade | University of Queensland |
| 15 | CF Kempnich | 5-25 | 6th(1) Grade | Western Suburbs |
| 16 | B Giddy | 5-28 | 5th Grade | Redlands |
| 17 | BC Floros | 5-32 | 1st Grade - 1 Day | Ipswich |
| 18 | SM Hadfield | 5-35 | 4th Grade | Northern Suburbs |
| 19 | S Jeh | 5-37 | 4th Grade | Redlands |
| 20 | MJ Galvin | 5-38 | 2nd Grade | University of Queensland |
| 21 | CW Thomas | 5-42 | 3rd Grade | South Brisbane |
| 22 | JAC Ikin | 5-52 | C1 | Bracken Ridge |
| 23 | JL Irwin | 5-54 | 6th(2) Grade | Toombul |
| | LG Petersen | 5-54 | 2nd Grade | University of Queensland |
| 25 | MT Stubbings | 5-62 | 3rd Grade | Sandgate-Redcliffe |
| 26 | Z Jeh | 5-114 | 1st Grade | University of Queensland |

HAT TRICKS

| Player | Grade | Opponents | Figures |
|-----------------|-------|-----------|---------|
| Nil this season | | | |

SCORES OF 50 TO 99

| Player | Score | Grade | Opponents |
|--------------------------|-------|-------------------|----------------------------|
| AM Balston | 99 | 6th(1) Grade | Redlands |
| LM Ward | 99 | Taverners | Wide Bay |
| WA Garske | 97 | 3rd Grade | Toombul |
| CJ Nowlan | 95 | 2nd Grade | Northern Suburbs |
| JD Wildermuth | 92 | 1st Grade | University of Queensland |
| BC Polich | 91* | Futures Blue | Wynnum-Manly |
| JD Wildermuth | 89 | 1st Grade | Gold Coast |
| CJ Nowlan | 89 | 2nd Grade | Sunshine Coast |
| JH Beath | 87 | 1st Grade | Northern Suburbs |
| EG Du Payne | 87 | 3rd Grade | Western Suburbs |
| DP McLachlan | 86 | 1st Grade | Wynnum-Manly |
| KS Ezzy | 86 | 4th Grade | Redlands |
| FL Rees | 86 | 6th(1) Grade | 6th(2) Grade |
| JS Neill | 85 | 1st Grade | South Brisbane |
| KC Brown | 84 | 5th Grade | Sandgate-Redcliffe |
| FDW McCreath | 82 | 2nd Grade | South Brisbane |
| CB Willis | 81 | 4th Grade | Wynnum-Manly |
| HS Stephens | 81 | 6th(2) Grade | Sandgate-Redcliffe |
| CB Willis | 79* | 4th Grade | South Brisbane |
| FL Rees | 79* | 6th(1) Grade | University of Queensland |
| WA Garske | 78 | 4th Grade | Wynnum-Manly |
| FL Rees | 78 | 6th(1) Grade | Redlands |
| CJ Nowlan | 77 | 2nd Grade | University of Queensland |
| WA Garske | 77 | 4th Grade | Redlands |
| HS Stephens | 77 | 5th Grade | South Brisbane |
| FL Rees | 76* | 6th(1) Grade | 6th(2) Grade |
| CJ Nowlan | 76 | 2nd Grade | Redlands |
| RA Johnston | 76 | 2nd Grade | Wynnum-Manly |
| CP Mackie | 75 | 3rd Grade | Sandgate-Redcliffe |
| TW Agapow | 75 | 4th Grade | Gold Coast |
| TA Collier | 73* | 1st Grade | South Brisbane |
| OS Gilchrist | 73* | 5th Grade | Western Suburbs |
| FL Rees | 73* | 6th(1) Grade | Redlands |
| CJ Galvin | 73 | 4th Grade | Redlands |
| KS Ezzy | 72 | 4th Grade | South Brisbane |
| FDW McCreath | 70 | 2nd Grade | Redlands |
| BD McLachlan | 70 | 2nd Grade | Toombul |
| CP Mackie | 70 | 3rd Grade | South Brisbane |
| DW Hollins | 70 | 6th(2) Grade | Wynnum-Manly |
| EG Du Payne | 69* | 3rd Grade | Sandgate-Redcliffe |
| CP Mackie | 68* | 3rd Grade | Western Suburbs |
| JS Draper | 67 | 4th Grade | University of Queensland |
| S Jeh | 65 | 4th Grade | South Brisbane |
| BE Sweeney | 65 | C1 | Wolston Park |
| LM Ward | 65 | Taverners | Sandgate-Redcliffe |
| WA Nickelson | 64* | Taverners | Wynnum-Manly |
| | 64 | 1st Grade - 1 Day | |
| JH Beath FS Thomasson | 64 | 2nd Grade | Ipswich Sandgate-Redcliffe |
| NA Parrott | 64 | 4th Grade | Western Suburbs |
| NA Parrott | 63 | 4th Grade | Northern Suburbs |
| HD Weibgen | 62* | 1st Grade - 1 Day | Ipswich |
| HF Carroll | 61 | 4th Grade | Gold Coast |
| HD Weibgen | 60* | 1st Grade - 1 Day | Wynnum-Manly |
| CP Mackie | | | |
| Cr iviackie | 60 | 2nd Grade | Sunshine Coast |

| EG Du Payne | 60 | 3rd Grade | Redlands | | |
|------------------------|-----|--------------------------------|--------------------------|--|--|
| BA Ferguson | 60 | 6th(1) Grade | Western Suburbs | | |
| MJ Sheather | 60 | 6th(2) Grade | Redlands | | |
| PJ Marshman | 60 | 6th(2) Grade | South Brisbane | | |
| CIF Rees | 59 | 6th(1) Grade | Northern Suburbs | | |
| MG Makepeace | 59 | 6th(2) Grade | Redlands | | |
| JS Neill | 58* | 1st Grade | Sandgate-Redcliffe | | |
| TC Tinetti | 58* | C1 | Brisbane Saints CC | | |
| CJ Galvin | 58 | 3rd Grade | Sandgate-Redcliffe | | |
| CP Mackie | 58 | 3rd Grade | Gold Coast | | |
| FL Rees | 57* | 6th(1) Grade | Northern Suburbs | | |
| EC Venter | 57 | 2nd Grade | Northern Suburbs | | |
| RA Johnston | 57 | 3rd Grade | Sandgate-Redcliffe | | |
| JS Draper | 57 | 4th Grade | Gold Coast | | |
| DP Gunatilake | 57 | C1 | Bracken Ridge | | |
| LM Ward | 57 | Taverners | Darling Downs SWQ | | |
| HW Mercer | 57 | Futures Blue | University of Queensland | | |
| JD Wildermuth | 56* | | Wynnum-Manly | | |
| | 56 | 1st Grade - 1 Day 1st Grade | Redlands | | |
| FS Thomasson JL Irwin | 56 | 5th Grade | Toombul | | |
| LM Ward | 56 | 5th Grade | Toombul | | |
| | | | | | |
| JA Brandon | 56 | Taverners | Western Suburbs | | |
| CD Corrigan | 55* | 6th(2) Grade | Northern Suburbs | | |
| TA Collier | 55 | 1st Grade | Wynnum-Manly | | |
| RA Johnston | 55 | 2nd Grade | Sunshine Coast | | |
| DJ Malone | 55 | 6th(2) Grade | Toombul | | |
| HE Jones | 55 | C1 | Bracken Ridge | | |
| HR Frost | 55 | Taverners | Northern Suburbs | | |
| TW Morris | 55 | Taverners | Ipswich | | |
| HR Frost | 55 | Taverners | Wide Bay | | |
| BD McLachlan | 54 | 1st Grade | Northern Suburbs | | |
| HD Weibgen | 54 | 1st Grade | Wynnum-Manly | | |
| AA Lockhart- Krause | 54 | 1st Grade | Ipswich | | |
| FS Thomasson | 54 | 1st Grade - 1 Day | Ipswich | | |
| TA Collier | 54 | 2nd Grade | Redlands | | |
| NA Parrott | 54 | 4th Grade | Sandgate-Redcliffe | | |
| ME Coates | 54 | 4th Grade | University of Queensland | | |
| SA Read | 54 | 5th Grade | University of Queensland | | |
| SA Read | 54 | 6th(2) Grade | Sandgate-Redcliffe | | |
| JH Beath | 53 | 1st Grade | Redlands | | |
| WA Garske | 53 | 4th Grade | Sandgate-Redcliffe | | |
| DP McLachlan | 52 | 1st Grade | Northern Suburbs | | |
| JH Beath | 52 | 1st Grade | Wynnum-Manly | | |
| JS Nowlan | 52 | 5th Grade | Sandgate-Redcliffe | | |
| R Royce | 52 | C1 | Bayside Muddies | | |
| SG Wallwork | 51* | C1 | Wellington Point | | |
| SJ Healy | 51 | 5th Grade | South Brisbane | | |
| BA Marshman | 51 | 6th(2) Grade | 6th(1) Grade | | |
| TC Tinetti | 51 | C1 | Bayside Muddies | | |
| HF Carroll | 50* | 3rd Grade | Gold Coast | | |
| TA Collier | 50 | 2nd Grade | Gold Coast | | |
| CJ Nowlan | 50 | 2nd Grade | Toombul | | |
| ET Shepherd | 50 | 6th(1) Grade | Sandgate-Redcliffe | | |
| Li Suchicia | 50 | oui(1) Grade | Sanugaic-Redefine | | |



TEAM & PLAYER STATISTICS, & CAPTAIN'S REPORTS

FIRST GRADE PREMIERSHIP - The Damien Mullins Cup

| Northern Suburbs | 182.25 |
|--------------------------|--------|
| Redlands | 178.00 |
| University of Queensland | 175.25 |
| Western Suburbs | 167.00 |
| Gold Coast | 156.25 |
| South Brisbane | 143.00 |
| Sunshine Coast | 143.00 |
| Valley | 133.50 |
| Toombul | 131.00 |
| Ipswich | 128.50 |
| Wynnum-Manly | 89.50 |
| Sandgate-Redcliffe | 60.25 |

First Grade Captain's Report: Josh Neill

The First-Grade squad played some great cricket in periods, with some areas of inexperience taking over too. It was a season that led to a One-Day semi final, but also to some disappointing results in the T20 Max and Two-Day competitions.

The new season saw the introduction of the T20 Max. A new concept by QLD cricket which all players loved being a part off. The two-week action-packed competition saw many great performances as well as many new experiences for the team – including playing regularly under lights. Going forward this competition will grow and so will our players.

The T20 max saw State players, interstate recruits and the regular Valley boys mixing in together. Hugh Weibgen's season was off to a flyer, dominating with the bat and establishing himself as a core player in the team. Hughy was able to chip in with both bat and ball but we lacked consistency from players around him to make totals defendable. We were lucky to have Cam Boyce keep us in many games, showing why he is one of the best spinners in the country. His wicket taking throughout the comp allowed us to defend small totals. Unfortunately, we were unable to find wins consistently and finished the competition in 10th place. After dominating grade cricket for a long period of time Andrew Gode finished up after the Max. The club is in a better spot thanks to Godes and we wish him all the best in his future endeavours.

Moving to the One-Day games we were able to find some consistency. Wins against Wynnum, Toombul and Ipswich saw the spin trio of Zanden, Hughy and Boycey carry us through to a home semi where Benji Floros took his first Valleys 5-wicket haul. Unfortunately, we were unable to back these results up against a strong Gold Coast, going down by 5 wickets in the semi.

The Two-Day season saw runs galore pre-Christmas, with our batters stacking on the runs against Norths and Toombul, with regular draws. The win against Norths in the dying stages of the day was great and one of the highlights of the season. Dyl started off the season with a flyer, his 180 runs dominating the Toombul attack leading us to a total of 365. A great innings that put us in a strong position, however we were unable to take the last two wickets. A win against Wynnum left us just outside the top 4, but with high hopes leading into the Christmas break.

A win against Souths would be the only time we were really able to celebrate, as we did not find consistent performances across the park. Jack Wildermuth showed why he is one of QLD's best, scoring mountains of runs and averaging 111 to finish the season. Unfortunately we struggled to find partners to go with Jack in long partnerships, making it hard for the bowlers to keep us in the games.

Whilst the season was tough we were able to celebrate many individual performances. Jack scored three 100's and dominated the bowlers with a great display of patience and power. Cameron Boyce took two five wicket hauls showing his great control and why he is one of the best in the country. As mentioned earlier, Dyl's day out against Toombul will be remembered for a long time. After many 4-wicket hauls, Zanden finally got his maiden 5-for in First Grade. After a successful season with 36 wickets, Zanden was selected for a QLD 2nd XI game, which is a great reward for his performances over a long period of time.

We welcomed several new players to the First Grade squad. Benny Lanigan, Conor Nowlan, Callum Vidler, Morgan Galvin, Tom Collier and Finn McCreath all chipped in and gathered great experience from their games.

As a club we have been very lucky to have a coach and a friend in Spud. This team wouldn't be the way it is without the efforts of Spud. We can't thank Spud enough for the opportunities and the hours he has put into the club and us as a team. To have someone like Spud who gives his all to every player at the club and loves cricket the way he does can only benefit the club. The team wouldn't be able to keep improving without the help of Spud's coaching team in Drinno, Tree, and Godes, so thank you. Jimbo and Patty have been the longest servants of the First Grade side and the boys love your managing and scoring efforts.

Despite the results, the club is in a good space because of the efforts of the coaches and staff involved. The team love this club and we hope to achieve some success in the not too distant future. There will be many good times ahead.

Cheers,

Neilly

FIRST GRADE TWO- DAY PREMIERSHIP STATISTICS (The Cam Battersby Cup)

| University of Queensland | 162.25 |
|--------------------------|--------|
| Redlands | 160.00 |
| Northern Suburbs | 153.25 |
| Western Suburbs | 151.00 |
| Gold Coast | 132.50 |
| Sunshine Coast | 132.00 |
| South Brisbane | 120.00 |
| Ipswich | 118.50 |
| Toombul | 118.00 |
| Valley | 111.50 |
| Wynnum-Manly | 86.50 |
| Sandgate-Redcliffe | 56.25 |

| Premiership: | 10th |
|-----------------|--|
| Matches Played: | 11: Won 1st innings 3, Drawn 4, Lost 1st innings 4 |

First Grade Batting – Two Day Matches

| Player | Matches | Innings | Not Outs | Best Score | 100s | 50s | Runs | Average |
|--------------------|---------|---------|-------------|---------------|------|-----|------|---------|
| JD Wildermuth | 7 | 7 | 2 | 138* | 3 | 2 | 555 | 111.00 |
| JS Neill | 11 | 14 | 4 | 140* | 1 | 2 | 475 | 47.50 |
| DP McLachlan | 11 | 11 | 0 | 188 | 1 | 2 | 404 | 36.73 |
| JH Beath | 11 | 14 | 0 | 87 | 0 | 3 | 325 | 23.21 |
| HD Weibgen | 10 | 11 | 2 | 54 | 0 | 1 | 222 | 24.67 |
| TA Collier | 7 | 9 | 3 | 73* | 0 | 2 | 212 | 35.33 |
| FS Thomasson | 10 | 8 | 1 | 56 | 0 | 1 | 159 | 22.71 |
| AA Lockhart-Krause | 9 | 7 | 2 | 54 | 0 | 1 | 115 | 23.00 |
| DM Whyte | 5 | 3 | 2 | 44* | 0 | 0 | 77 | 77.00 |
| BC Floros | 8 | 6 | 2 | 32 | 0 | 0 | 74 | 18.50 |
| Z Jeh | 11 | 8 | 0 | 18 | 0 | 0 | 70 | 8.75 |
| BD McLachlan | 3 | 1 | 0 | 54 | 0 | 1 | 54 | 54.00 |
| EC Venter | 6 | 3 | 1 | 19* | 0 | 0 | 44 | 22.00 |
| CJ Boyce | 6 | 2 | 0 | 41 | 0 | 0 | 41 | 20.50 |
| FDW McCreath | 2 | 2 | 0 | 33 | 0 | 0 | 33 | 16.50 |
| JJ Pratt | 11 | 5 | 1 | 13 | 0 | 0 | 26 | 6.50 |
| MJ Galvin | 2 | 1 | 1 | 0* | 0 | 0 | 0 | - |
| BT Lanigan | 1 | 0 | 0 | 0 | 0 | 0 | 0 | - |
| CJ Nowlan | 1 | 0 | 0 | 0 | 0 | 0 | 0 | - |
| CA Vidler | 2 | 1 | 1 | 0* | 0 | 0 | 0 | - |

First Grade Bowling – Two Day Matches

| Player | Overs | Maidens | Runs | Wickets | Average | Best | 5 Wkts. |
|--------------------|-------|---------|------|---------|---------|-------|---------|
| Z Jeh | 273.4 | 61 | 828 | 23 | 36.00 | 5-114 | 1 |
| CJ Boyce | 123.2 | 30 | 318 | 16 | 19.88 | 6-69 | 2 |
| BC Floros | 127.2 | 32 | 359 | 10 | 35.90 | 2-14 | 0 |
| JJ Pratt | 132 | 24 | 517 | 10 | 51.70 | 3-120 | 0 |
| JD Wildermuth | 53.5 | 14 | 170 | 9 | 18.89 | 3-23 | 0 |
| FS Thomasson | 88 | 14 | 341 | 9 | 37.89 | 2-21 | 0 |
| HD Weibgen | 84.3 | 19 | 264 | 8 | 33.00 | 4-45 | 0 |
| EC Venter | 44 | 6 | 162 | 6 | 27.00 | 3-33 | 0 |
| MJ Galvin | 31 | 10 | 110 | 4 | 27.50 | 3-63 | 0 |
| DM Whyte | 54 | 15 | 154 | 2 | 77.00 | 2-29 | 0 |
| CJ Nowlan | 7 | 1 | 17 | 1 | 17.00 | 1-17 | 0 |
| CA Vidler | 6 | 3 | 9 | 1 | 9.00 | 1-9 | 0 |
| JS Neill | 4 | 1 | 22 | 0 | - | 0-0 | 0 |
| DP McLachlan | 0 | 0 | 0 | 0 | - | - | 0 |
| JH Beath | 0 | 0 | 0 | 0 | - | - | 0 |
| TA Collier | 0 | 0 | 0 | 0 | - | - | 0 |
| AA Lockhart-Krause | 0 | 0 | 0 | 0 | - | - | 0 |
| BD McLachlan | 7 | 1 | 15 | 0 | - | 0-15 | 0 |
| FDW McCreath | 0 | 0 | 0 | 0 | - | - | 0 |
| BT Lanigan | 5 | 0 | 10 | 0 | - | 0-10 | 0 |

$\underline{FIRST\ GRADE\ ONE-DAY\ COMPETITION\ STATISTICS-The\ John\ McKnoulty\ Cup}$

| Team | Points | NRR |
|--------------------------|--------|--------|
| Northern Suburbs | 15 | 1.511 |
| Valley | 15 | 1.423 |
| Gold Coast | 12 | 1.870 |
| South Brisbane | 11 | 0.736 |
| University of Queensland | 9 | 0.478 |
| Redlands | 8 | -1.054 |
| Ipswich | 5 | -0.319 |
| Western Suburbs | 4 | -0.277 |
| Toombul | 4 | -0.758 |
| Sandgate-Redcliffe | 4 | -1.107 |
| Sunshine Coast | 0 | -0.800 |
| Wynnum-Manly | 0 | -1.996 |

| Premiership: | 2nd (lost Semi Final) |
|-----------------|-----------------------|
| Matches played: | 3: Won 3 |

First Grade Batting — One Day Matches

| Player | Matches | Innings | Not Outs | Best Score | 100s | 50s | Runs | Average |
|---------------|---------|---------|-------------|---------------|------|-----|------|---------|
| HD Weibgen | 5 | 5 | 2 | 62* | 0 | 2 | 155 | 51.67 |
| FS Thomasson | 5 | 5 | 0 | 54 | 0 | 1 | 132 | 26.40 |
| JH Beath | 5 | 5 | 0 | 64 | 0 | 1 | 114 | 22.80 |
| JD Wildermuth | 4 | 4 | 1 | 56* | 0 | 1 | 107 | 35.67 |
| DP McLachlan | 5 | 4 | 2 | 38 | 0 | 0 | 71 | 35.50 |
| JS Neill | 5 | 3 | 1 | 41* | 0 | 0 | 53 | 26.50 |
| Z Jeh | 5 | 3 | 0 | 32 | 0 | 0 | 37 | 12.33 |
| UT Khawaja | 1 | 1 | 0 | 19 | 0 | 0 | 19 | 19.00 |
| BD McLachlan | 4 | 2 | 0 | 13 | 0 | 0 | 13 | 6.50 |
| CJ Boyce | 4 | 3 | 1 | 8 | 0 | 0 | 10 | 5.00 |
| MT Steketee | 2 | 2 | 0 | 4 | 0 | 0 | 5 | 2.50 |
| DM Whyte | 5 | 2 | 1 | 1 | 0 | 0 | 1 | 1.00 |
| TA Collier | 1 | 0 | 0 | 0 | 0 | 0 | 0 | - |
| BC Floros | 3 | 1 | 0 | 0 | 0 | 0 | 0 | 0.00 |
| E Venter | 1 | 1 | 0 | 0 | 0 | 0 | 0 | 0.00 |

First Grade Bowling — One Day Matches

| Player | Overs | Maidens | Runs | Wickets | Average | Best | 5 Wkts. |
|---------------|-------|---------|------|---------|---------|------|---------|
| CJ Boyce | 37.2 | 4 | 112 | 12 | 9.33 | 5-14 | 1 |
| BC Floros | 21 | 1 | 104 | 8 | 13.00 | 5-32 | 1 |
| HD Weibgen | 17 | 1 | 58 | 6 | 9.67 | 4-22 | 0 |
| Z Jeh | 40.5 | 6 | 156 | 5 | 31.20 | 3-16 | 0 |
| JD Wildermuth | 14 | 2 | 40 | 4 | 10.00 | 2-19 | 0 |
| MT Steketee | 13 | 2 | 39 | 3 | 13.00 | 2-23 | 0 |
| DM Whyte | 30.4 | 5 | 121 | 3 | 40.33 | 1-11 | 0 |
| FS Thomasson | 3 | 0 | 24 | 0 | - | 0-12 | 0 |



FIRST GRADE T20 COMPETITION - The Tom Veivers Cup

| Team | Points | NRR |
|--------------------------|--------|--------|
| Northern Suburbs | 14 | 2.392 |
| South Brisbane | 12 | 1.230 |
| Western Suburbs | 12 | 1.069 |
| Gold Coast | 12 | 0.634 |
| Sunshine Coast | 11 | -0.756 |
| Redlands | 10 | 0.615 |
| Toombul | 9 | 0.038 |
| Ipswich | 5 | -1.088 |
| University of Queensland | 4 | -0.488 |
| Valley | 4 | -0.680 |
| Wynnum-Manly | 3 | -1.670 |
| Sandgate-Redcliffe | 0 | -1.828 |

| Premiership: | 10th |
|-----------------|---------------------------|
| Matches played: | 8: Won 2, Drawn 0, Lost 6 |

First Grade Batting — Twenty 20 Matches

| Player | Matches | Innings | Not Outs | Best Score | 100s | 50s | Runs | Average |
|---------------|---------|---------|-------------|---------------|------|-----|------|---------|
| HD Weibgen | 8 | 8 | 3 | 60 | 0 | 2 | 238 | 47.60 |
| JS Neill | 8 | 8 | 4 | 53 | 0 | 1 | 159 | 39.75 |
| AJ Gode | 7 | 7 | 0 | 44 | 0 | 0 | 112 | 16.00 |
| JD Wildermuth | 7 | 7 | 0 | 33 | 0 | 0 | 107 | 15.29 |
| JH Beath | 8 | 8 | 0 | 37 | 0 | 0 | 102 | 12.75 |
| DP McLachlan | 8 | 8 | 2 | 24 | 0 | 0 | 81 | 13.50 |
| RE Felsch | 8 | 8 | 0 | 25 | 0 | 0 | 73 | 9.13 |
| FS Thomasson | 6 | 5 | 1 | 23 | 0 | 0 | 62 | 15.50 |
| UT Khawaja | 3 | 3 | 0 | 55 | 0 | 1 | 61 | 20.33 |
| Z Jeh | 8 | 5 | 4 | 20* | 0 | 0 | 28 | 28.00 |
| E Venter | 2 | 1 | 0 | 12 | 0 | 0 | 12 | 12.00 |
| CJ Boyce | 6 | 2 | 0 | 2 | 0 | 0 | 2 | 1.00 |
| DM Whyte | 8 | 2 | 0 | 1 | 0 | 0 | 1 | 0.50 |
| BD McLachlan | 1 | 0 | 0 | 0 | 0 | 0 | 0 | - |

First Grade Bowling — Twenty 20 Matches

| Player | Overs | Maidens | Runs | Wickets | Average | Best | Econ. |
|---------------|-------|---------|------|---------|---------|------|-------|
| CJ Boyce | 24 | 0 | 122 | 9 | 13.56 | 4-14 | 5.08 |
| Z Jeh | 31 | 1 | 236 | 8 | 29.50 | 2-30 | 7.61 |
| AJ Gode | 24.1 | 0 | 178 | 7 | 25.43 | 3-19 | 7.37 |
| RE Felsch | 16.4 | 0 | 138 | 5 | 27.60 | 2-21 | 8.28 |
| DM Whyte | 24.5 | 0 | 226 | 5 | 45.20 | 1-13 | 9.10 |
| HD Weibgen | 20 | 0 | 146 | 4 | 36.50 | 2-29 | 7.30 |
| FS Thomasson | 3 | 0 | 21 | 2 | 10.50 | 1-8 | 7.00 |
| JD Wildermuth | 8 | 0 | 82 | 1 | 82.00 | 1-38 | 10.25 |
| E Venter | 3 | 0 | 29 | 1 | 29.00 | 1-21 | 9.67 |
| BD McLachlan | 0.1 | 0 | 1 | 0 | - | 0-1 | 6.00 |



Dylan McLachlan & Josh Neill after their record 324 run 3rd wicket partnership in First Grade.

SECOND GRADE - The Alan Pettigrew Shield

Overall Championship

| South Brisbane | 190.00 |
|--------------------------|--------|
| Gold Coast | 179.00 |
| Northern Suburbs | 164.00 |
| Redlands | 155.75 |
| Ipswich | 145.50 |
| University of Queensland | 135.50 |
| Sandgate-Redcliffe | 129.25 |
| Wynnum-Manly | 119.25 |
| Valley | 113.50 |
| Toombul | 110.00 |
| Western Suburbs | 104.75 |
| Sunshine Coast | 83.75 |

Second Grade Report: Eduard Venter

Another up-and-down year for the Second Grade men. However, there were improvements on the year before from individuals who were another year older and more experienced, along with some great performances from our overseas contingent.

From last season, the team lost the experienced heads of former captain Luke and all-rounder Jacques, which left big holes in the team. However, this allowed for some youngsters to step up.

There were plenty of highlights during the year. As a team, this included the one-day quarter-final. Unfortunately, we went down in a rain-affected game to Norths. Additionally, big wins against teams including Norths (second year in a row), Toombul and Sunshine Coast, including two 400-plus scores, were testament to the side's growth in the last 12 months and the growth of our younger players.

The batting group learned to bat more time, which resulted in some big individual scores. Guys like Connor Nowlan, Tom Collier, and Finlay McCreath saw the value in batting time; their scores reflected this. Connor's 94 and 90-odd, with a couple of big fifties, saw Connor top the Second Grade run-scoring list and establish himself as one to watch for the future. Tom, who entered his 3rd season as a second-grade player, showed why he's one of the best batsmen at the club. Tom scored 3 fifties and one big ton (196) at an average of 46.50 during 12 games in Second Grade, which saw him called up to make his debut in First Grade. He scored another 2 fifties there, to establish his position in First Grade.

The club was spoiled with great overseas players during the season, none better than the "Great White" Finley McCreath. Fin slotted in seamlessly and was the anchor in our batting line-up. Fin scored 2 fifties and one hundred, along with multiple 40s. Fin ended the season with an average of 53.50.

A special mention to Adam Lockhart-Krause, who, in his first game back at the club, scored 235 not out. Without doubt one of the best Second Grade performances in club history.

The bowling group had another strong year, continuing on from last season's strong performance. The group learned to bowl to their plans and build pressure whilst bowling in partnerships. This led to the team bowling out all but 3 teams under 200. As with the batting, we had some outstanding individual seasons with the ball in hand. Guys like Morgan Galvin, Callum Vidler, Ben Lanigan, Eduard Venter, Josh Lait and Liam Petersen were standout performers this season. Morgan, Liam and Josh all raised the ball with 5 wicket halls, with Morgan finishing atop the wickets column with 23 wickets at 18.57. Morgan, Callum and Ben all went on to make their debuts for First Grade.

As with every Second Grade side, an often-overlooked achievement is how many players transition into First Grade and who can add value. We had five debutants this year who did not look out of place moving up the grades. Congratulations to Tom Collier, Finley McCreath, Callum Vidler, Ben Lanigan, Connor Nowlan and Morgan Calvin, who all earned their maiden First Grade cap. A special mention to Callum Vidler, who also went on to represent his country at the U19 series against England. Additionally, congratulations to those boys who began their Second Grade careers and will feature heavily next season.

Lastly, a massive thank you to our scorer, Gregory Ball. Your time is very much appreciated, and I have certainly valued your input around the group.

No doubt there will be more First Grade debutants to come through, and a top-four result is around the corner. As is a grand final.

Eduard

SECOND GRADE TWO-DAY PREMIERSHIP STATISTICS

| Team | Points |
|--------------------------|--------|
| South Brisbane | 184.00 |
| Gold Coast | 156.00 |
| Northern Suburbs | 141.00 |
| Redlands | 140.75 |
| Ipswich | 131.50 |
| Sandgate-Redcliffe | 129.25 |
| Wynnum-Manly | 117.25 |
| University of Queensland | 110.50 |
| Valley | 109.50 |
| Western Suburbs | 96.75 |
| Toombul | 95.00 |
| Sunshine Coast | 75.75 |

| Premiership: | 9th |
|-----------------|--|
| Matches played: | 11: Won 1st innings 3, Drawn 3, Lost 1st innings 5 |

Second Grade Batting – Two Day Matches

| Second Grade Batting - I wo Bay Materies | | | | | | | | |
|--|---------|---------|-------------|---------------|------|-----|------|---------|
| Player | Matches | Innings | Not Outs | Best Score | 100s | 50s | Runs | Average |
| CJ Nowlan | 10 | 11 | 0 | 95 | 0 | 5 | 455 | 41.36 |
| FDW McCreath | 11 | 9 | 1 | 103* | 1 | 2 | 428 | 53.50 |
| TA Collier | 4 | 5 | 0 | 194 | 1 | 2 | 304 | 60.80 |
| AA Lockhart-Krause | 1 | 1 | 1 | 235* | 1 | 0 | 235 | - |
| RA Johnston | 8 | 8 | 0 | 76 | 0 | 2 | 233 | 29.13 |
| BD McLachlan | 9 | 10 | 1 | 70 | 0 | 1 | 204 | 22.67 |
| MJ Toolis | 8 | 9 | 1 | 26* | 0 | 0 | 145 | 18.13 |
| CJ Galvin | 6 | 6 | 1 | 104* | 1 | 0 | 139 | 27.80 |
| EC Venter | 8 | 4 | 1 | 57 | 0 | 1 | 115 | 38.33 |
| JK Joyce | 11 | 9 | 2 | 46 | 0 | 0 | 95 | 13.57 |
| LG Petersen | 10 | 8 | 1 | 47 | 0 | 0 | 93 | 13.29 |
| MJ Galvin | 7 | 4 | 0 | 32 | 0 | 0 | 87 | 21.75 |
| CP Mackie | 3 | 3 | 0 | 60 | 0 | 1 | 79 | 26.33 |
| FS Thomasson | 1 | 1 | 0 | 64 | 0 | 1 | 64 | 64.00 |
| CW Thomas | 4 | 4 | 1 | 21 | 0 | 0 | 59 | 19.67 |
| LS Green | 6 | 4 | 2 | 14 | 0 | 0 | 39 | 19.50 |
| JM Lait | 9 | 6 | 3 | 18 | 0 | 0 | 33 | 11.00 |
| EG Du Payne | 2 | 2 | 1 | 19* | 0 | 0 | 28 | 28.00 |
| CA Vidler | 3 | 2 | 0 | 18 | 0 | 0 | 25 | 12.50 |
| NA Parrott | 2 | 2 | 0 | 18 | 0 | 0 | 18 | 9.00 |
| BT Lanigan | 5 | 2 | 0 | 5 | 0 | 0 | 5 | 2.50 |
| CD Murphy | 2 | 1 | 0 | 5 | 0 | 0 | 5 | 5.00 |
| JJ Gittins | 1 | 0 | 0 | 0 | 0 | 0 | 0 | - |
| SM Hadfield | 2 | 0 | 0 | 0 | 0 | 0 | 0 | - |
| S Jeh | 1 | 0 | 0 | 0 | 0 | 0 | 0 | - |
| WA Nickelson | 1 | 0 | 0 | 0 | 0 | 0 | 0 | - |
| HG Whyte | 2 | 0 | 0 | 0 | 0 | 0 | 0 | - |

Second Grade Bowling - Two Day Matches

| Player | Overs | Maidens | Runs | Wickets | Best | Average | 5 Wkts. |
|--------------|-------|---------|------|---------|------|---------|---------|
| LG Petersen | 144.3 | 39 | 387 | 16 | 5-54 | 24.19 | 1 |
| MJ Galvin | 108 | 29 | 304 | 15 | 5-38 | 20.27 | 1 |
| JM Lait | 113.4 | 28 | 343 | 14 | 6-50 | 24.50 | 1 |
| BT Lanigan | 84 | 17 | 235 | 10 | 4-37 | 23.50 | 0 |
| EC Venter | 91.2 | 31 | 166 | 9 | 4-26 | 18.44 | 0 |
| BD McLachlan | 88.1 | 31 | 227 | 8 | 3-43 | 28.38 | 0 |
| CJ Nowlan | 50.3 | 13 | 138 | 5 | 3-42 | 27.60 | 0 |
| CW Thomas | 59.3 | 14 | 205 | 5 | 2-31 | 41.00 | 0 |
| CA Vidler | 44 | 14 | 110 | 5 | 4-32 | 22.00 | 0 |
| MJ Toolis | 16 | 3 | 84 | 3 | 2-8 | 28.00 | 0 |
| FDW McCreath | 27 | 5 | 95 | 2 | 1-19 | 47.50 | 0 |
| LS Green | 18.5 | 3 | 86 | 2 | 1-18 | 43.00 | 0 |
| CJ Galvin | 12 | 3 | 34 | 1 | 1-26 | 34.00 | 0 |
| JJ Gittins | 8.1 | 2 | 15 | 1 | 1-15 | 15.00 | 0 |
| S Jeh | 20 | 5 | 63 | 0 | 0-63 | - | 0 |
| HG Whyte | 13 | 2 | 31 | 0 | 0-5 | - | 0 |
| FS Thomasson | 6 | 1 | 15 | 0 | 0-15 | - | 0 |



Morgan Galvin receives his medallion for the season's best bowling average in 2nd Grade from Jack Wildermuth.

SECOND GRADE ONE-DAY COMPETITION STATISTICS

| Team | Points | NRR |
|--------------------------|--------|--------|
| Gold Coast | 15 | 1.835 |
| Northern Suburbs | 15 | 1.677 |
| University of Queensland | 15 | 1.620 |
| Toombul | 9 | 0.732 |
| Ipswich | 8 | -0.537 |
| Redlands | 5 | 0.291 |
| Valley | 4 | -0.039 |
| Sunshine Coast | 4 | -0.491 |
| Western Suburbs | 4 | -0.697 |
| South Brisbane | 4 | -0.904 |
| Wynnum-Manly | 0 | -1.400 |
| Sandgate-Redcliffe | 0 | -1.877 |

| Premiership | 7th |
|-----------------|------------------|
| Matches played: | 3: Won 1, Lost 2 |

Second Grade Batting – One Day Matches

| Player | Matches | Innings | Not Outs | Best Score | 100s | 50s | Runs | Average |
|--------------|---------|---------|-------------|---------------|------|-----|------|---------|
| TA Collier | 3 | 3 | 0 | 83 | 0 | 1 | 108 | 36.00 |
| JK Joyce | 3 | 3 | 0 | 39 | 0 | 0 | 88 | 29.33 |
| MJ Galvin | 2 | 2 | 0 | 45 | 0 | 0 | 62 | 31.00 |
| JJ Pratt | 3 | 3 | 2 | 48* | 0 | 0 | 62 | 62.00 |
| KA Horan | 1 | 1 | 0 | 46 | 0 | 0 | 46 | 46.00 |
| LG Petersen | 3 | 3 | 0 | 20 | 0 | 0 | 40 | 13.33 |
| MJ Toolis | 2 | 2 | 0 | 18 | 0 | 0 | 31 | 15.50 |
| BD McLachlan | 1 | 1 | 0 | 29 | 0 | 0 | 29 | 29.00 |
| E Venter | 2 | 2 | 0 | 27 | 0 | 0 | 27 | 13.50 |
| BC Floros | 2 | 2 | 0 | 24 | 0 | 0 | 24 | 12.00 |
| BE Gale | 1 | 1 | 0 | 22 | 0 | 0 | 22 | 22.00 |
| CJ Nowlan | 3 | 3 | 0 | 12 | 0 | 0 | 18 | 6.00 |
| DP Gale | 3 | 3 | 2 | 8* | 0 | 0 | 11 | 11.00 |
| CA Vidler | 2 | 2 | 2 | 2* | 0 | 0 | 3 | - |
| RA Johnston | 1 | 1 | 0 | 1 | 0 | 0 | 1 | 1.00 |
| HG Whyte | 1 | 1 | 0 | 0 | 0 | 0 | 0 | 0.00 |

Second Grade Bowling - One Day Matches

| Player | Overs | Maidens | Runs | Wickets | Average | Best | 5 Wkts. |
|--------------|-------|---------|------|---------|---------|------|---------|
| DP Gale | 28 | 3 | 105 | 5 | 21.00 | 2-26 | 0 |
| JJ Pratt | 27.2 | 5 | 106 | 4 | 26.50 | 4-26 | 0 |
| CA Vidler | 18.5 | 2 | 77 | 4 | 19.25 | 2-38 | 0 |
| MJ Galvin | 13 | 3 | 49 | 3 | 16.33 | 3-32 | 0 |
| E Venter | 17 | 1 | 78 | 2 | 39.00 | 2-40 | 0 |
| LG Petersen | 26 | 3 | 95 | 1 | 95.00 | 1-32 | 0 |
| KA Horan | 6 | 0 | 24 | 0 | - | 0-24 | 0 |
| BC Floros | 4 | 0 | 23 | 0 | - | 0-23 | 0 |
| BD McLachlan | 2 | 0 | 7 | 0 | - | 0-7 | 0 |
| CJ Nowlan | 1 | 0 | 6 | 0 | - | 0-6 | 0 |

SECOND GRADE T20 COMPETITION STATISTICS

| North/East Pool | Points | NRR |
|--------------------|--------|--------|
| Redlands | 10 | 1.541 |
| Northern Suburbs | 8 | 3.450 |
| Toombul | 6 | -0.475 |
| Sunshine Coast | 4 | -0.424 |
| Wynnum-Manly | 2 | -0.528 |
| Sandgate-Redcliffe | 0 | -3.450 |

| South/West Pool | Points | NRR | | |
|--------------------------|--------|--------|--|--|
| University of Queensland | 10 | 2.355 | | |
| Gold Coast | 8 | -0.274 | | |
| Ipswich | 6 | -0.131 | | |
| Western Suburbs | 4 | -0.285 | | |
| South Brisbane | 2 | -0.458 | | |
| Valley | 0 | -1.154 | | |

| Premiership | 6th in South/West Pool |
|-----------------|------------------------|
| Matches played: | 5: Won 0, Lost 5 |

Second Grade Batting – Twenty 20 Matches

| Player | Matches | Innings | Not Outs | Best Score | 100s | 50s | Runs | Average |
|--------------|---------|---------|-------------|---------------|------|-----|------|---------|
| BD McLachlan | 5 | 5 | 1 | 55* | 0 | 1 | 168 | 42.00 |
| TA Collier | 5 | 5 | 1 | 43 | 0 | 0 | 146 | 36.50 |
| CJ Nowlan | 5 | 5 | 0 | 46 | 0 | 0 | 105 | 21.00 |
| FS Thomasson | 2 | 2 | 0 | 26 | 0 | 0 | 26 | 13.00 |
| LG Petersen | 2 | 2 | 0 | 17 | 0 | 0 | 23 | 11.50 |
| E Venter | 4 | 4 | 0 | 15 | 0 | 0 | 22 | 5.50 |
| J Badenhorst | 4 | 4 | 0 | 14 | 0 | 0 | 18 | 4.50 |
| LR Stutter | 1 | 1 | 0 | 18 | 0 | 0 | 18 | 18.00 |
| JJ Pratt | 5 | 3 | 1 | 7* | 0 | 0 | 17 | 8.50 |
| MJ Galvin | 3 | 3 | 3 | 12* | 0 | 0 | 13 | - |
| DP Gale | 4 | 1 | 0 | 11 | 0 | 0 | 11 | 11.00 |
| JK Joyce | 5 | 5 | 1 | 5 | 0 | 0 | 11 | 2.75 |
| RB Sanders | 1 | 1 | 1 | 8* | 0 | 0 | 8 | - |
| MT Stubbings | 1 | 1 | 0 | 7 | 0 | 0 | 7 | 7.00 |
| JM Lait | 3 | 1 | 1 | 6* | 0 | 0 | 6 | - |
| JWW Gardner | 3 | 0 | 0 | 0 | 0 | 0 | 0 | - |
| CA Vidler | 2 | 0 | 0 | 0 | 0 | 0 | 0 | - |
| HG Whyte | 1 | 0 | 0 | 0 | 0 | 0 | 0 | - |

Second Grade Bowling – Twenty 20 Matches

| Player | Overs | Maidens | Runs | Wickets | Average | Best | Econ |
|--------------|-------|---------|------|---------|---------|------|------|
| JJ Pratt | 17 | 0 | 129 | 6 | 21.50 | 3-29 | 7.59 |
| MJ Galvin | 11 | 0 | 74 | 5 | 14.80 | 3-21 | 6.73 |
| JWW Gardner | 10 | 0 | 82 | 4 | 20.50 | 2-28 | 8.20 |
| FS Thomasson | 7 | 0 | 63 | 2 | 31.50 | 2-18 | 9.00 |
| E Venter | 10 | 0 | 61 | 2 | 30.50 | 1-10 | 6.10 |
| CA Vidler | 5 | 0 | 25 | 2 | 12.50 | 1-12 | 5.00 |
| HG Whyte | 3 | 0 | 14 | 2 | 7.00 | 2-14 | 4.67 |
| BD McLachlan | 11.5 | 0 | 89 | 1 | 89.00 | 1-33 | 7.52 |
| LG Petersen | 7 | 0 | 41 | 1 | 41.00 | 1-17 | 5.86 |
| DP Gale | 8 | 0 | 64 | 1 | 64.00 | 1-15 | 8.00 |
| JM Lait | 5 | 0 | 28 | 1 | 28.00 | 1-18 | 5.60 |
| J Badenhorst | 2 | 0 | 14 | 0 | - | 0-14 | 7.00 |
| RB Sanders | 1 | 0 | 3 | 0 | - | 0-3 | 3.00 |

THIRD GRADE - The Norm McMahon Shield

Third Grade Captain's Report: Kade Horan

Much like the previous season, the 2022/23 season presented a great opportunity for the club's developing players to go one better and compete for the flag this summer. The club's depth was again tested in the grade, with 37 players used across the Third Grade side this season.

Despite a long build up, with several players being utilised in the Second Grade KFC T20 Max we found ourselves 0-2 after losses to eventual winners Norths and last year's Premiers Redlands. The batting group was put on notice following these losses and a better response than I could have expected came into action the following week, dominating Wynnum on Day 1 before rain intervened on Day 2. From there, strong wins against Western Suburbs and Sandgate-Redcliffe, set up by our flying batting unit in the form of Cooper Mackie, Ethan Du Payne, Rory Johnston and co., ensured we had regained momentum for the One-Dayers.

After a first round loss in the one-dayers to UQCC, we had one of those rare perfect days against Western Suburbs, steam-rolling them for 80 and chasing that total down in under 20 overs to claim two bonus points, putting us firmly in contention for finals. Wins over the Gold Coast and Souths in the following weeks ensured a Semi Final berth against Sandgate-Redcliffe on their turf.

Some difficult selection decisions brought about a clear game plan to attack the young Gators unit, however unfortunately the Semi Final didn't go to plan. Opting to bowl first, Sandgate were 5-80 after a brilliant spell by Josh Gittins who was backed up well by a strong fielding effort, but we were undone by a classy and chanceless middle order hundred from a Sandgate young gun who steered them to approximately 240 at the end of their 40 overs. One of the best individual performances I have seen in a long time. Still carrying the belief we could chase anything, our boys came out of the blocks hard, but losing wickets in clumps to spinners was quickly becoming a trend. We finished 60 runs short of the total, and Sandgate went on to defeat Norths two weeks later in the final.

Shifting our attention back to two-day cricket, a strong win against Gold Coast on an awful wicket gave us a really simple equation for the last two games of the summer: win both and we play finals cricket again.

Unfortunately it was not to be for us in the penultimate round against Toombul. Forced to bowl first against Toombul on a beautiful batting wicket at home, we restricted them to 254. Despite a gutsy 97 from stand-in captain Will Garske, we ultimately fell just short and faced the prospect of having to outright UQ, who were the competition's minor premiers, to play in the finals.

Due to some rain in the week of the final round, our season came to a close with a draw against the eventual grand finalists. Considering we had lost just one 2-day match since October, we finished in 6th place. Despite missing the 2-day semi-finals this summer, this is a group of players that have the shirt-first mentality instilled in them and we will continue to challenge for silverware in coming years.

On a personal note, it was a frustrating year missing extended amounts of cricket through injury. A serious rib cartilage injury in Round 2 was not ideal and I applaud the senior players in this group who stood up in my absence and led from the front.

I'm stoked for people like Morgan Galvin on his First Grade debut and Callum Galvin, Cooper Mackie, Ethan Du Payne and Nick Parrott who made their Second Grade debuts and prospered. Third Grade is a critical development step for these players and it's an exciting time at VDCC to see these players develop further.

Finally, I wanted to congratulate our VDCC State and National representatives this summer at both professional, pathway and community cricket levels. Kira Holmes and Sianna Ginger on their well-deserved Queensland Fire debuts. Hugh Weibgen and Callum Vidler on their performances in the QLD U19's & the Australian U19 Ashes; and Dylan McLachlan and Christina Coulson on their Australian selection for the upcoming First Nations Tour to Vanuatu.

It's near unheard of to have two QLD U19 Captains in Hugh & Sianna in the same year being from the same club and just further demonstrates the incredible level of talent we have at Valley District Cricket Club.

Kade Horan

THIRD GRADE TWO-DAY PREMIERSHIP STATISTICS

| Team | Points |
|--------------------------|--------|
| Northern Suburbs | 127.71 |
| University of Queensland | 124.74 |
| Redlands | 121.16 |
| South Brisbane | 113.29 |
| Toombul | 95.44 |
| Valley | 89.84 |
| Gold Coast | 80.64 |
| Western Suburbs | 67.87 |
| Sandgate-Redcliffe | 66.03 |
| Wynnum-Manly | 56.61 |

| Premiership: | 6th |
|-----------------|--|
| Matches Played: | 9: Won 1st innings 3, Drawn 3, Lost 1st innings 2, Lost Outright 1 |

THIRD GRADE ONE-DAY COMPETITION STATISTICS

| North/East Pool | Points | NRR |
|--------------------|--------|--------|
| Sandgate-Redcliffe | 20 | 1.098 |
| Northern Suburbs | 17 | 0.666 |
| Redlands | 10 | -0.375 |
| Toombul | 7 | -0.382 |
| Wynnum-Manly | 2 | -1.067 |

| South/West Pool | Points | NRR |
|--------------------------|--------|--------|
| University of Queensland | 21 | 1.324 |
| Valley | 17 | 0.899 |
| South Brisbane | 13 | 0.463 |
| Gold Coast | 8 | -0.004 |
| Western Suburbs | 2 | -2.723 |

| Premiership: | 2nd in South/West Pool (lost Semi Final) |
|-----------------|--|
| Matches Played: | 4: Won 3, Lost 1 |



Ethan Du Payne receives his medallion for the best batting average in 3rd Grade.

Third Grade Batting – All Matches

| | | | | An Mai | | | r | r |
|----------------|---------|---------|-------------|---------------|------|-----|------|---------|
| Player | Matches | Innings | Not Outs | Best Score | 100s | 50s | Runs | Average |
| CP Mackie | 9 | 10 | 1 | 75 | 0 | 4 | 346 | 38.44 |
| EG Du Payne | 6 | 7 | 2 | 87 | 0 | 3 | 238 | 47.60 |
| NA Parrott | 10 | 8 | 1 | 46 | 0 | 0 | 176 | 25.14 |
| WA Garske | 11 | 8 | 0 | 97 | 0 | 1 | 175 | 21.88 |
| CJ Galvin | 6 | 7 | 1 | 58 | 0 | 1 | 155 | 25.83 |
| RA Johnston | 5 | 5 | 0 | 57 | 0 | 1 | 148 | 29.60 |
| HF Carroll | 8 | 7 | 2 | 50* | 0 | 1 | 146 | 29.20 |
| KA Horan | 10 | 9 | 1 | 40 | 0 | 0 | 131 | 16.38 |
| HG Whyte | 10 | 9 | 0 | 42 | 0 | 0 | 128 | 14.22 |
| MJ Toolis | 3 | 3 | 1 | 30* | 0 | 0 | 70 | 35.00 |
| LS Green | 8 | 5 | 2 | 27* | 0 | 0 | 62 | 20.67 |
| S Jeh | 8 | 5 | 2 | 15* | 0 | 0 | 51 | 17.00 |
| JH Welsh | 5 | 3 | 0 | 42 | 0 | 0 | 42 | 14.00 |
| JWW Gardner | 3 | 3 | 2 | 27 | 0 | 0 | 37 | 37.00 |
| WA Nickelson | 6 | 5 | 0 | 28 | 0 | 0 | 36 | 7.20 |
| ME Coates | 2 | 1 | 0 | 33 | 0 | 0 | 33 | 33.00 |
| KS Ezzy | 2 | 2 | 0 | 21 | 0 | 0 | 33 | 16.50 |
| CW Thomas | 3 | 2 | 0 | 21 | 0 | 0 | 32 | 16.00 |
| BRJA Donker | 2 | 3 | 0 | 14 | 0 | 0 | 30 | 10.00 |
| MT Stubbings | 3 | 2 | 0 | 19 | 0 | 0 | 27 | 13.50 |
| JJ Gittins | 11 | 6 | 3 | 12* | 0 | 0 | 25 | 8.33 |
| CB Willis | 4 | 3 | 0 | 23 | 0 | 0 | 25 | 8.33 |
| BE Gale | 7 | 6 | 0 | 10 | 0 | 0 | 23 | 3.83 |
| JM Lait | 1 | 2 | 1 | 10 | 0 | 0 | 19 | 19.00 |
| KC Brown | 1 | 1 | 0 | 10 | 0 | 0 | 10 | 10.00 |
| BT Lanigan | 3 | 1 | 1 | 10* | 0 | 0 | 10 | - |
| HP Willmington | 1 | 1 | 1 | 10* | 0 | 0 | 10 | - |
| SM Hadfield | 8 | 4 | 0 | 6 | 0 | 0 | 9 | 2.25 |
| RJ Harten | 3 | 1 | 1 | 3* | 0 | 0 | 3 | - |
| AA Ramanathan | 3 | 1 | 0 | 1 | 0 | 0 | 1 | 1.00 |
| TJ Casey | 1 | 0 | 0 | 0 | 0 | 0 | 0 | - |
| JS Draper | 1 | 0 | 0 | 0 | 0 | 0 | 0 | - |
| MJ Galvin | 2 | 2 | 1 | 0* | 0 | 0 | 0 | 0.00 |
| B Giddy | 5 | 2 | 0 | 0 | 0 | 0 | 0 | 0.00 |
| SJ Healy | 1 | 0 | 0 | 0 | 0 | 0 | 0 | - |
| SP Loch | 1 | 0 | 0 | 0 | 0 | 0 | 0 | - |

Third Grade Bowling - All Matches

| Player | Overs | Maidens | Runs | Wickets | Average | Best | 5 Wkts. |
|---------------|-------|---------|------|---------|---------|------|---------|
| JJ Gittins | 104.5 | 16 | 388 | 23 | 16.87 | 4-15 | 0 |
| KA Horan | 74 | 9 | 321 | 14 | 22.93 | 4-11 | 0 |
| LS Green | 65.3 | 15 | 193 | 13 | 14.85 | 4-21 | 0 |
| S Jeh | 80.1 | 23 | 242 | 11 | 22.00 | 3-31 | 0 |
| BT Lanigan | 49.1 | 13 | 93 | 11 | 8.45 | 4-11 | 0 |
| HG Whyte | 60.1 | 12 | 169 | 8 | 21.13 | 3-18 | 0 |
| CW Thomas | 24 | 4 | 118 | 8 | 14.75 | 5-42 | 1 |
| MT Stubbings | 40.5 | 6 | 112 | 8 | 14.00 | 5-62 | 1 |
| JWW Gardner | 34 | 5 | 121 | 5 | 24.20 | 2-29 | 0 |
| JH Welsh | 17 | 9 | 24 | 4 | 6.00 | 4-22 | 0 |
| JM Lait | 17 | 1 | 42 | 3 | 14.00 | 3-42 | 0 |
| AA Ramanathan | 21.2 | 5 | 78 | 3 | 26.00 | 3-6 | 0 |
| MJ Galvin | 19 | 3 | 59 | 3 | 19.67 | 2-40 | 0 |
| B Giddy | 44 | 14 | 108 | 3 | 36.00 | 2-18 | 0 |
| SP Loch | 11.2 | 0 | 62 | 3 | 20.67 | 3-62 | 0 |
| CB Willis | 10.5 | 1 | 33 | 2 | 16.50 | 2-16 | 0 |
| SM Hadfield | 84.1 | 23 | 233 | 2 | 116.50 | 1-51 | 0 |
| RJ Harten | 18 | 2 | 81 | 1 | 81.00 | 1-24 | 0 |
| CJ Galvin | 5 | 2 | 17 | 0 | - | 0-3 | 0 |
| NA Parrott | 4 | 0 | 41 | 0 | - | 0-41 | 0 |

FOURTH GRADE - The Bob Spence Shield

Fourth Grade Captain's Report: Mitch Pickford

Starting the season as a new captain, I was given the task of bringing a guiding hand to some of Valleys talented young brigade. After being out of the game for a while it was wonderful to have the help and support of our wonderful coaches, captains and committee in what could otherwise have been a daunting task. At the start of the season, their guidance and knowledge helped me greatly in identifying players' skills, strengths, areas to grow and mentality. This led to us being able to create a strong plan to get our team ready for a positive and progressive season.

Something I set out for the guys right from the get-go was attitude, responsibility and patience. The onus was on them to take the responsibility when it falls to them and not to think someone else will get the job done for you. Play the game with the right attitude. Be positive, proactive and supportive in all areas. Be patient, be consistent, don't get frustrated and success will come.

We started the Two-Day season well out at Norths, restricting the hosts to 195 with new English recruit Sammy Hadfield the stand out, taking 5-35 off 19.2 overs straight. We unfortunately fell 13 runs short in the chase and this seemed to be the theme for our first half of the season. We then moved on to a convincing 140 run win against Redlands, with Saxon Jeh taking 5-37 off 10, Will Garske scoring 77, Cal Galvin 73 and Kristiaan Ezzy rounding out a fine batting performance with 86.

Out at Wynnum we had a washout in the next round, but great batting in the first innings by Will Garske 78 and Cam Willis 81 saw us post 286. Against Wests we went back to that theme of not quite getting over the line, restricting them to 162 but falling 5 runs short. Chris Raisbeck was the star with the ball taking 6-30 off 13.4 overs. Against Sandgate we bucked this trend, posting 155 and then bowling them out for 139 to get the win. Archie Ramanathan started his domination of the Two-Day competition with 3-24 off 14 overs straight. This match was made even better by the second innings 108 off 89 balls by Kristiaan Ezzy.

Souths gave us a bit of a hiding at home in the next game where we struggled, but an outstanding display by Josh Gittins who took 6-131 off 34 overs straight kept us in the game. We fell just short again, with multiple people getting starts but not going on with it for a big score. This game finished up the Two-Day comp for the first half, with us sitting in fifth place.

We then headed into the One-Dayers. With wins over Uni and Gold Coast and losses to Wests and Souths we didn't quite get into finals contention. We had some notable batting performances by Jayden Draper with 67 and 57, Harry Carroll with a quickfire 39 and 61, Miles Coates with 54 and Cam Willis with 79 not out. Despite these good performances, we never really got going.

Heading into the second half of the Two-Day season we refocused on our plan from the start of the season. On multiple occasions we had disappointed ourselves after being in complete control of a match and not getting over the line. The moment had come for the team to learn from those mistakes/losses and push for finals.

The first game back was against Gold Coast and our bowling unit took full toll. Bowling GC out for 92 and 103 we came away with an outright win. Archie Ramanathan continued where he left off, taking 6-31 off 16 in the first innings. Mitch Stubbings and Sam Hadfield took 5-16 off 13 and 4-39 off 11 respectively to do the damage in the second. Sam capped off an outstanding individual day by scoring a blazing 102 off 69 balls to go with his wickets. He was well supported by Tim Agapow who scored 75.

We took that momentum into Toombul and our bowling unit once again did the damage, bundling Toombul out for 114 with Archie Ramanathan and Chris Raisbeck both taking 4-20. We stumbled over the line mostly thanks to some lower order hitting from Kaidyn Brown 29 and Mitch Stubbings 49 not out. This win saw us sitting fourth on the ladder with one game left and knowing we just needed a win to secure a finals berth.

We headed to Uni and the return of Saxon Jeh lifted the bowling line up on a wicket that wasn't offering much. Saxon took 6-53 off 16 overs with some searing pace and accuracy, to bowl Uni out for 207. We once again stumbled but recovered, with a 7th wicket partnership of 118 between myself and Tim Agapow getting us over the line and into finals. Tim Agapow scored a brilliant 120 off 185 balls, which I got to view from the best seat in the house.

All three games after the break show just how much belief these guys had in each other and the plans we had. They learned from their mistakes and in each game multiple players stood up when the game was on the line. We knew we could beat anyone and could win from every situation which boded well for our finals run.

Our next step was to face minor premiers Souths away in the Semi Final. This team had gotten the better of us twice, so we were ready for some revenge. We started slowly with the bat and got ourselves into a tough position but proactive play from Saxon Jeh and Kristiaan Ezzy who scored 65 and 72 respectively got us to a respectable total of 224. From there it was one way traffic, Souths had no answers for Archie Ramanathan who took a stunning 5-16 off 15 overs to send us to the final. He was well supported by Saxon, Stubbo and Chris who took all 10 wickets between them.

In the final we met a very experienced Norths side who were defending Premiers in the Two-Day comp. We couldn't quite find our groove with the bat, posting totals of 112 and 119 with myself scoring 25 and 37 to lead the run scoring for us. We had contributions from Saxon Jeh 27, Mitch Stubbings 26, Will Garske 22 and Tim Agapow 31, but in the end we just couldn't quite get the runs we required. With the ball we toiled hard and restricted Norths to 195 in the first innings, with Chris Raisbeck and Saxon Jeh being the standouts with 3-33 off 23 overs and 4-58 off 37 overs respectively. Unfortunately we didn't come away with the win but it was a great team effort to get to the final.

With a lot of younger guys in our team (most of the season our team was made up of 15-21 year olds, with a few let's say "more experienced" players sprinkled in) something that really highlighted our play was just having fun. Cricket is meant to be fun and sometimes that is forgotten, but this team definitely did not forget it. I was so fortunate to see all of these guys be the best versions of themselves throughout the season. It was amazing to see the progression and talent of young stars like Saxon Jeh, Luke Ward, Jayden Draper and Will Nickelson, who faced every challenge with a smile, determination and drive.

A huge thank you to all the coaches, support staff and volunteers for all their work during the season. The biggest thank you from Fourths is to our main man Neil Stubbings, who showed up week in and week out to look after, support and score for us. A great club man who is truly, truly valued.

Looking forward to next season.

Picky.

FOURTH GRADE TWO-DAY PREMIERSHIP STATISTICS

| Team | Points |
|--------------------------|--------|
| South Brisbane | 127.10 |
| Northern Suburbs | 125.64 |
| Western Suburbs | 122.84 |
| Valley | 119.32 |
| Toombul | 113.61 |
| Redlands | 93.16 |
| University of Queensland | 89.30 |
| Wynnum-Manly | 77.56 |
| Gold Coast | 60.21 |
| Sandgate-Redcliffe | 43.51 |

| Premiership: | 4th |
|-----------------|--|
| Matches played: | 9: Won outright 1, Won on 1st innings 4, Drawn 1, Lost 1st innings 3 |

FOURTH GRADE ONE-DAY COMPETITION STATISTICS

| North/East Pool | Points | NRR |
|--------------------|--------|--------|
| Toombul | 17 | 0.991 |
| Redlands | 16 | 1.122 |
| Northern Suburbs | 14 | 1.182 |
| Wynnum-Manly | 7 | -1.398 |
| Sandgate-Redcliffe | 6 | -1.834 |

| South/West Pool | Points | NRR |
|--------------------------|--------|--------|
| Western Suburbs | 17 | 1.097 |
| University of Queensland | 15 | 0.110 |
| Valley | 11 | 0.317 |
| South Brisbane | 6 | -0.572 |
| Gold Coast | 6 | -1.125 |

| Premiership: | 3rd in South/West Pool |
|-----------------|------------------------|
| Matches played: | 4: Won 2, Lost 2 |

Fourth Grade Batting – All Matches


| Player | Matches | Innings | Not Outs | Best Score | 100s | 50s | Runs | Average |
|---------------|---------|---------|-------------|---------------|------|-----|------|---------|
| TW Agapow | 13 | 13 | 0 | 120 | 1 | 1 | 347 | 26.69 |
| KS Ezzy | 9 | 11 | 0 | 108 | 1 | 2 | 332 | 30.18 |
| ME Coates | 12 | 12 | 1 | 54 | 0 | 1 | 253 | 23.00 |
| CB Willis | 11 | 12 | 1 | 81 | 0 | 2 | 251 | 22.82 |
| WA Garske | 7 | 7 | 0 | 78 | 0 | 3 | 245 | 35.00 |
| SJ Healy | 12 | 13 | 0 | 43 | 0 | 0 | 237 | 18.23 |
| NA Parrott | 7 | 10 | 1 | 64 | 0 | 3 | 228 | 25.33 |
| JS Draper | 5 | 6 | 1 | 67 | 0 | 2 | 193 | 38.60 |
| MT Stubbings | 10 | 11 | 1 | 49* | 0 | 0 | 189 | 18.90 |
| MRJ Pickford | 11 | 11 | 1 | 37 | 0 | 0 | 182 | 18.20 |
| S Jeh | 6 | 8 | 3 | 65 | 0 | 1 | 147 | 29.40 |
| HF Carroll | 6 | 7 | 0 | 61 | 0 | 1 | 121 | 17.29 |
| SM Hadfield | 2 | 2 | 1 | 102* | 1 | 0 | 108 | 108.00 |
| CJ Galvin | 1 | 1 | 0 | 73 | 0 | 1 | 73 | 73.00 |
| KC Brown | 9 | 8 | 2 | 29 | 0 | 0 | 69 | 11.50 |
| LS Green | 3 | 4 | 1 | 20 | 0 | 0 | 47 | 15.67 |
| RJ Harten | 7 | 6 | 2 | 13 | 0 | 0 | 45 | 11.25 |
| AA Ramanathan | 9 | 9 | 2 | 13 | 0 | 0 | 44 | 6.29 |
| LM Ward | 5 | 4 | 0 | 21 | 0 | 0 | 42 | 10.50 |
| CM Raisbeck | 8 | 8 | 4 | 21 | 0 | 0 | 28 | 7.00 |
| B Giddy | 5 | 4 | 3 | 11* | 0 | 0 | 24 | 24.00 |
| BM Wright | 4 | 4 | 0 | 14 | 0 | 0 | 23 | 5.75 |

Fourth Grade Batting – All Matches (continued)

| 1 out in Grade Batting 1 in Matteries (continued) | | | | | | | | |
|---|---------|---------|-------------|---------------|------|-----|------|---------|
| Player | Matches | Innings | Not Outs | Best Score | 100s | 50s | Runs | Average |
| JJ Gittins | 2 | 2 | 1 | 8 | 0 | 0 | 13 | 13.00 |
| LJG McRae | 5 | 3 | 0 | 7 | 0 | 0 | 13 | 4.33 |
| MG Makepeace | 2 | 1 | 0 | 9 | 0 | 0 | 9 | 9.00 |
| HR Frost | 1 | 1 | 0 | 3 | 0 | 0 | 3 | 3.00 |
| HS Stephens | 3 | 3 | 0 | 2 | 0 | 0 | 2 | 0.67 |
| JW Tazzyman | 2 | 1 | 1 | 2* | 0 | 0 | 2 | - |
| GC Brown | 1 | 1 | 0 | 0 | 0 | 0 | 0 | 0.00 |
| TJ Casey | 2 | 1 | 0 | 0 | 0 | 0 | 0 | 0.00 |
| SP Loch | 2 | 1 | 0 | 0 | 0 | 0 | 0 | 0.00 |
| WA Nickelson | 1 | 0 | 0 | 0 | 0 | 0 | 0 | - |
| SA Read | 1 | 1 | 0 | 0 | 0 | 0 | 0 | 0.00 |
| JH Welsh | 1 | 0 | 0 | 0 | 0 | 0 | 0 | - |

Fourth Grade Bowling - All Matches

| | Tourth Grade Downing Tim Matteries | | | | | | | |
|---------------|------------------------------------|---------|------|---------|---------|-------|---------|--|
| Player | Overs | Maidens | Runs | Wickets | Average | Best | 5 Wkts. | |
| AA Ramanathan | 138 | 40 | 321 | 28 | 11.46 | 6-31 | 2 | |
| S Jeh | 126 | 28 | 294 | 25 | 11.76 | 6-53 | 2 | |
| CM Raisbeck | 123 | 39 | 301 | 20 | 15.05 | 6-30 | 1 | |
| MT Stubbings | 120.4 | 34 | 323 | 18 | 17.94 | 5-16 | 1 | |
| KC Brown | 28.2 | 4 | 106 | 12 | 8.83 | 3-10 | 0 | |
| TW Agapow | 52.3 | 0 | 255 | 10 | 25.50 | 3-37 | 0 | |
| SM Hadfield | 38.1 | 13 | 98 | 10 | 9.80 | 5-35 | 1 | |
| CB Willis | 45.1 | 6 | 232 | 7 | 33.14 | 2-9 | 0 | |
| JJ Gittins | 42 | 11 | 153 | 7 | 21.86 | 6-131 | 1 | |
| LS Green | 30.4 | 4 | 115 | 5 | 23.00 | 2-28 | 0 | |
| B Giddy | 45 | 8 | 187 | 5 | 37.40 | 2-51 | 0 | |
| LJG McRae | 33 | 5 | 119 | 4 | 29.75 | 2-24 | 0 | |
| RJ Harten | 40 | 4 | 151 | 3 | 50.33 | 2-31 | 0 | |
| SJ Healy | 2.3 | 0 | 9 | 2 | 4.50 | 2-9 | 0 | |
| SP Loch | 20.3 | 4 | 57 | 2 | 28.50 | 1-27 | 0 | |
| ME Coates | 2 | 1 | 8 | 1 | 8.00 | 1-8 | 0 | |
| NA Parrott | 16.5 | 4 | 64 | 1 | 64.00 | 1-6 | 0 | |
| HF Carroll | 13 | 0 | 79 | 0 | - | 0-7 | 0 | |
| LM Ward | 11 | 1 | 52 | 0 | - | 0-18 | 0 | |
| JW Tazzyman | 9 | 1 | 42 | 0 | - | 0-12 | 0 | |
| CJ Galvin | 3 | 1 | 5 | 0 | - | 0-5 | 0 | |
| KS Ezzy | 1 | 0 | 5 | 0 | - | 0-5 | 0 | |
| MG Makepeace | 1 | 0 | 3 | 0 | - | 0-3 | 0 | |



Will Garske had the best batting average in 4th Grade.

FIFTH GRADE - The Roy Tanner Shield

Fifth Grade Captain's Report: Jim Johnston

From a cricket perspective, season 2022/23 was much more enjoyable than the previous two with society seeing out the restrictions of Covid 19 two seasons ago and no carry on affect of last year's La Niña that caused Jase Nowlan and me to spend far too many pre-game hours on the sopper hoping to get a game.

The season started off on a sour note with a solid defeat at the hands of eventual Grand Finalists Norths. Whilst soundly defeated, the emergence of several fast/medium pace bowlers within the club was very pleasing to see. The bowling line up of Ryan Harten, Lachie McRae, Archie Ramanathan and Ben Giddy looked, on paper, to be far too good for 5th Grade and whilst we didn't get a win on the day many of these fellows didn't spend much time in 5s. I've been around cricket for a long time and have kept to a few sharp bowlers over the years, but Lachie's second over before sustaining a side strain was as sharp as I have kept to in a long time. Ben was a surprise packet in his first game at the club and Archie, our resident Englishman, played his first game for Valleys but struggled to adjust to the length required to successfully play in Australian conditions.

In game two at Redlands we set a modest target of 114 with Harry Frost the only upper order bat amongst the runs with 33. Archie and Ryan saved us with solid contributions late in the day giving the bowlers something to defend. The bowling line up starred, with Ben taking 5/28 and Hilton Stephen in his first game in 5s taking 3/17. Whilst not amongst the higher wicket takers, Archie's 1/11 off 10 showed that he'd adjusted to the length issues of the previous game and made life particularly difficult for the bayside batters which ultimately led to a Valleys victory.

Archie backed this performance up in game three with 5/24 against Wynnum in the only rain affected drawn game of the season. Round four was a defeat to a solid Wests outfit and we simply weren't good enough on the day.

Round 5 against Sandgate saw the Gators put on an impressive total of 305 off 90 overs after continuing to bat into day two. A first 5th Grade century to Hilton and a 50 by captain Jason led VDCC to 6/197, still well behind the target. Enter Kaidyn Brown. 84 runs off 64 delivers with 15 boundaries had the Sandgate skipper abusing his team mates in an epic melt down rarely seen in Grade cricket. Browny fell just short of the total and Josh Tazzyman and Henry Harris managed to hold on for a draw at 9/297.

A loss to Souths ended the 2 day fixtures for 2022 and saw us sitting in the lower part of the ladder prior to the commencement of the one day competition. A solid win over Uni (1) in the first of the one day games was largely due to Elliot Shepherd's 4 fa and solid contributions with the bat from Scott Read and Jason. Game two saw us soundly defeat Wests with Jack Irwin the highlight with the bat and Charlie Thomas and Henry Harris taking three each with the ball. Two from two in the one dayers.

The following one dayer against Uni (2) saw us easily defend a total of 187 scored largely by Jack (29) and your's truly with 39. The Uni batters struggled and were ultimately bowled out for 136 with Henry and Alex Balston each taking 3 wickets. Three from three.

We were comfortably beaten by Souths in the last of the one day games. Chasing a total of 171 we were bowled out for 146. Highlights were Kyle Coleman and Henry with 3 wickets each.

This led us to the one day semi final where we took on Toombul at Toombul. In blustery conditions the Toombul sides ground fielding was exceptional and kept us to 155 mainly due to Jason's knock of 34 and Jack's demolition innings of 56 off 42 that included 2 fours and 4 sixes. Our bowlers were fantastic in this game with Archie taking 3/30 off 8 and Henry spinning us to a win with 4/39. Off to the One Day GF we went. The only highlight of that game was Hilton's 77 and Lachie's 37. Other than that, we saved our worst to last and were soundly defeated by a very solid Souths outfit.

Difficult, rain affected conditions faced us in the next two day game at Uni where we ultimately lost by 7 runs, with the highlight being Kyle's 7/28 off 10.

In the second last two day fixture of the season we played Toombul at home against a vastly different outfit to the one faced in the one day semi. A complete bowling performance led by Hayden Bloomfield's 5/23 led to us rolling Toombul for 70 in their first innings. A quick fire 5/188 off 55 overs led by Hilton with 45* and Luke Ward's impressive 56 put us in the position to push for an outright which we ultimately did. Kyle and Henry both taking 4 fa in the second innings.

Desperately needing an outright in the last game to make the finals we were sent in to bat on a typical rubbish Mitchy High wicket that is vastly below Grade cricket standard. Modest contributions through the order enabled us to put 126 on the board. We rolled Uni for 68 before putting one some runs and setting them a target for victory which ultimately they didn't chase ending up at 4/34 when rain stopped play. If the rain had held off for another hour I think we'd have made finals.

Thanks to all the players who played in 5s this season, I hope you enjoyed it.

Lastly, a special thanks to Jason who did the bulk of the captaining this season and Matt Du Payne for another tireless effort putting teams on the field each week.

Jim.

FIFTH GRADE TWO-DAY PREMIERSHIP STATISTICS

| Team | Points |
|------------------------------|--------|
| Northern Suburbs | 149.33 |
| South Brisbane | 115.43 |
| University of Queensland [2] | 113.87 |
| Western Suburbs | 106.30 |
| Valley | 93.57 |
| University of Queensland [1] | 82.37 |
| Redlands | 79.83 |
| Wynnum-Manly | 79.14 |
| Sandgate-Redcliffe | 65.58 |
| Toombul | 64.90 |

| Premiership: | 5th |
|-----------------|--|
| Matches played: | 9: Won outright 1, Won on 1st innings 2, Drawn 2, Lost 1st innings 4 |

FIFTH GRADE ONE-DAY COMPETITION STATISTICS

| North/East Pool | Points | NRR |
|--------------------|--------|--------|
| Toombul | 18 | 0.833 |
| Northern Suburbs | 12 | 0.282 |
| Wynnum-Manly | 11 | -0.013 |
| Redlands | 10 | -0.560 |
| Sandgate-Redcliffe | 6 | -0.515 |

| South/West Pool | Points | NRR |
|------------------------------|--------|--------|
| South Brisbane | 17 | 0.683 |
| Valley | 16 | 0.900 |
| University of Queensland [1] | 8 | -0.152 |
| Western Suburbs | 7 | -0.720 |
| University of Queensland [2] | 6 | -0.953 |

| Premiership: | 2nd in South/West Pool (lost Semi Final) |
|-----------------|--|
| Matches played: | 4: Won 3, Lost 1 |

Fifth Grade Batting – All Matches

| Player | Matches | Innings | Not Outs | Best Score | 100s | 50s | Runs | Average |
|--------------|---------|---------|-------------|---------------|------|-----|------|---------|
| JS Nowlan | 14 | 15 | 2 | 52 | 0 | 1 | 310 | 23.85 |
| HS Stephens | 9 | 8 | 1 | 114 | 1 | 1 | 282 | 40.29 |
| SA Read | 13 | 15 | 1 | 54 | 0 | 1 | 208 | 14.86 |
| JS Johnston | 14 | 12 | 1 | 39 | 0 | 0 | 189 | 17.18 |
| JL Irwin | 6 | 6 | 1 | 56 | 0 | 1 | 143 | 28.60 |
| MG Makepeace | 7 | 9 | 1 | 32* | 0 | 0 | 127 | 15.88 |
| KC Brown | 3 | 3 | 0 | 84 | 0 | 1 | 112 | 37.33 |
| LM Ward | 6 | 7 | 0 | 56 | 0 | 1 | 86 | 12.29 |
| TJ Casey | 4 | 5 | 0 | 36 | 0 | 0 | 82 | 16.40 |
| OS Gilchrist | 1 | 1 | 1 | 73* | 0 | 1 | 73 | - |
| KJ Coleman | 9 | 8 | 0 | 16 | 0 | 0 | 69 | 8.63 |
| LJG McRae | 7 | 6 | 0 | 37 | 0 | 0 | 58 | 9.67 |
| HR Frost | 3 | 5 | 0 | 33 | 0 | 0 | 52 | 10.40 |
| SJ Healy | 2 | 2 | 0 | 51 | 0 | 1 | 51 | 25.50 |
| JS Draper | 2 | 2 | 0 | 33 | 0 | 0 | 49 | 24.50 |
| KS Ezzy | 1 | 2 | 1 | 36* | 0 | 0 | 44 | 44.00 |
| K Karki | 2 | 3 | 0 | 38 | 0 | 0 | 44 | 14.67 |
| TW Agapow | 4 | 3 | 2 | 22 | 0 | 0 | 42 | 42.00 |
| CR Willis | 5 | 4 | 2 | 18 | 0 | 0 | 37 | 18.50 |
| RJ Harten | 3 | 2 | 0 | 33 | 0 | 0 | 33 | 16.50 |
| JW Tazzyman | 5 | 3 | 2 | 12* | 0 | 0 | 30 | 30.00 |
| HG Harris | 12 | 9 | 6 | 7* | 0 | 0 | 26 | 8.67 |
| GC Brown | 1 | 2 | 1 | 21 | 0 | 0 | 24 | 24.00 |

Fifth Grade Batting – All Matches (continued)

| - | Thin Grade Datting – An Matches (continued) | | | | | | | |
|---------------|---|---------|-------------|---------------|------|-----|------|---------|
| Player | Matches | Innings | Not Outs | Best Score | 100s | 50s | Runs | Average |
| AA Ramanathan | 6 | 5 | 4 | 11* | 0 | 0 | 24 | 24.00 |
| CM Raisbeck | 2 | 2 | 1 | 22 | 0 | 0 | 22 | 22.00 |
| LEH Mackay | 2 | 1 | 0 | 20 | 0 | 0 | 20 | 20.00 |
| PJ Marshman | 1 | 1 | 0 | 20 | 0 | 0 | 20 | 20.00 |
| BM Wright | 2 | 3 | 1 | 12 | 0 | 0 | 20 | 10.00 |
| ET Shepherd | 3 | 1 | 1 | 18* | 0 | 0 | 18 | - |
| CW Thomas | 2 | 1 | 0 | 16 | 0 | 0 | 16 | 16.00 |
| HK Hunter | 3 | 3 | 0 | 12 | 0 | 0 | 15 | 5.00 |
| CD Corrigan | 1 | 2 | 0 | 10 | 0 | 0 | 13 | 6.50 |
| HR Bloomfield | 4 | 3 | 0 | 5 | 0 | 0 | 10 | 3.33 |
| MS Clark | 2 | 2 | 0 | 10 | 0 | 0 | 10 | 5.00 |
| FL Rees | 2 | 2 | 0 | 5 | 0 | 0 | 10 | 5.00 |
| AM Balston | 3 | 2 | 0 | 6 | 0 | 0 | 9 | 4.50 |
| BA Ferguson | 2 | 1 | 0 | 6 | 0 | 0 | 6 | 6.00 |
| BA Marshman | 1 | 1 | 0 | 5 | 0 | 0 | 5 | 5.00 |
| B Giddy | 2 | 2 | 0 | 1 | 0 | 0 | 2 | 1.00 |
| MR Hrstich | 1 | 1 | 0 | 2 | 0 | 0 | 2 | 2.00 |
| SP Lewis | 2 | 2 | 0 | 1 | 0 | 0 | 2 | 1.00 |
| RAJ Anderson | 2 | 1 | 1 | 1* | 0 | 0 | 1 | - |
| TL Davies | 1 | 0 | 0 | 0 | 0 | 0 | 0 | - |
| MT Gant | 1 | 0 | 0 | 0 | 0 | 0 | 0 | - |
| DW Hollins | 1 | 0 | 0 | 0 | 0 | 0 | 0 | - |
| SP Loch | 1 | 0 | 0 | 0 | 0 | 0 | 0 | - |

Fifth Grade Bowling – All Matches

| Player | Overs | Maidens | Runs | Wickets | Average | Best | 5 Wkts. |
|---------------|-------|---------|------|---------|---------|------|---------|
| HG Harris | 115.3 | 24 | 388 | 28 | 13.86 | 4-31 | 0 |
| KJ Coleman | 83.3 | 24 | 249 | 24 | 10.38 | 7-28 | 1 |
| HR Bloomfield | 75.3 | 29 | 133 | 20 | 6.65 | 5-20 | 2 |
| HS Stephens | 66.3 | 24 | 134 | 10 | 13.40 | 3-17 | 0 |
| AA Ramanathan | 64.1 | 18 | 173 | 10 | 17.30 | 5-24 | 1 |
| LJG McRae | 64 | 10 | 284 | 8 | 35.50 | 3-89 | 0 |
| ET Shepherd | 32.2 | 4 | 100 | 6 | 16.67 | 4-22 | 0 |
| AM Balston | 37 | 1 | 118 | 6 | 19.67 | 3-25 | 0 |
| B Giddy | 29 | 4 | 76 | 6 | 12.67 | 5-28 | 1 |
| RJ Harten | 40.4 | 8 | 73 | 4 | 18.25 | 2-26 | 0 |
| CM Raisbeck | 22 | 6 | 60 | 4 | 15.00 | 2-22 | 0 |
| CW Thomas | 11.3 | 0 | 31 | 4 | 7.75 | 3-21 | 0 |
| JL Irwin | 22 | 3 | 80 | 3 | 26.67 | 2-5 | 0 |
| LM Ward | 31 | 12 | 83 | 3 | 27.67 | 2-23 | 0 |
| CR Willis | 15 | 4 | 44 | 3 | 14.67 | 2-13 | 0 |
| LEH Mackay | 13 | 2 | 35 | 3 | 11.67 | 2-26 | 0 |
| BA Ferguson | 26 | 5 | 84 | 3 | 28.00 | 2-55 | 0 |
| RAJ Anderson | 23 | 7 | 53 | 3 | 17.67 | 2-33 | 0 |
| KC Brown | 11.4 | 3 | 27 | 2 | 13.50 | 1-3 | 0 |
| JW Tazzyman | 55 | 13 | 190 | 2 | 95.00 | 1-50 | 0 |
| MT Gant | 12 | 4 | 28 | 2 | 14.00 | 2-19 | 0 |
| SA Read | 7.1 | 3 | 22 | 1 | 22.00 | 1-19 | 0 |
| SP Lewis | 8 | 2 | 24 | 1 | 24.00 | 1-3 | 0 |
| K Karki | 8 | 1 | 43 | 0 | - | 0-43 | 0 |
| SP Loch | 8 | 0 | 23 | 0 | - | 0-23 | 0 |
| TW Agapow | 5 | 1 | 15 | 0 | - | 0-6 | 0 |
| FL Rees | 5 | 0 | 16 | 0 | - | 0-16 | 0 |
| TL Davies | 5 | 0 | 28 | 0 | - | 0-28 | 0 |
| BA Marshman | 1 | 1 | 0 | 0 | - | 0-0 | 0 |

SIXTH GRADE (No. 1) - The WEP Harris Shield

Sixth Grade (No. 1) Captain's Report: Fergus Rees

During the 2022-23 season, the 6(1) team displayed remarkable determination. Amidst the brilliance of some individual feats, it was the unyielding strength of the team that held it all together, the determination to scrap for every last run with the bat and the fight to save every last run in the field. For a team of average cricketers yet extraordinary people, we learned from last year's season of 'nearlys' and 'almosts' to win it all, managing to go undefeated in the two-day fixtures (we won't talk about the one-day competition).

Old faces and new faces came together to complete the 6(1) outfit. The VDCC stalwarts of Clinton (George) Kempnich, Brett Sweeney, Stuart Rees, Conor Rees, Alex Balston, Harry Hunter, and Matt Gant all contributed to shaping the culture of this team. For me to have their talent and expertise at hand was nothing short of a blessing.

Despite being left out of the side for some of the first few rounds of the season to facilitate the influx of new players, George and Brett were constants in the ever-shifting lower grade talent pool. They both display a love for the game that few can emulate: George's offers in our group chat to provide coaching or throw downs and Brett's no-questions-asked approach to covering the pitch during the week were refreshing, allowing me to focus on my role as captain. On the field, they were also vital to the team's performances, with George taking 30 wickets at an average of 10, surpassing the grade record of 932 wickets in the process.

Brett was a rock at the top of the order, dominating Souths' opening bowlers in both our two-day clashes, including the semi-final where he batted for 154 balls for his 36 runs to blunt their opening attack and provide us a platform to bat them out of the game.

Having my father and older brother – Stuart and Conor – helping me out once again was more than I could ask for. We have been playing grade together for nearly 10 years and I think this premiership win must be our most satisfying. Stuart took the gloves as our regular keeper and had a clean year behind the stumps, taking 12 catches and 6 stumpings. The highlight of his glovework was a one-handed blinder, down low against Souths in the semi-final to remove a dangerous batter and maintain our momentum through their line-up. Not bad for a bloke with 1 hip and a finger he had broken at the start of the semi-final without telling anyone.

Conor's batting and bowling returns were vital to the team's success, bookending the season with two vital performances. In our first game against Norths, Conor came in at 7-115 and blasted 59 (34 balls) to take our total to 193 in a game where we ended up winning by 40 runs, depositing the bowlers at whim. In the grand final, Redlands had slumped to 3/6 and were trailing by 176, but managed to put on an 84-run partnership across nearly 60 overs, gritting out the run chase. Conor affected a run-out from behind point to remove their defiant number 3 batter. In the very next over, he trapped their dangerous number 5 batter on 65 with a superb googly, sealing Redlands' fate (see them both for yourself on YouTube: KFC QLD Prem - Men's Sixth Grade Competition - GRAND FINAL - Redlands v Valley - Day 3 @1:34:00 and 7 minutes later @1:41:00).

Alex Balston and Harry Hunter steadied our line-up, adding balance to the skillsets and some much needed on-field support. Alex's first highlight of the season came against Redlands in round 2, crafting his innings of 99 with many marvellous hacks over cow corner from their 15-year-old leggie. His apathetic attitude when he fell one short of the individual milestone was exactly why Alex is such an outstanding teammate: he was just in it for the team, looking to put runs on the board as quickly as possible. His 13 wickets at an average of 15 were also vital to the performance of our team this year.

Harry's enthusiasm and willingness to do whatever is required for the team is an incredible asset. If you are being sent in to bat with 5 overs left in the day, he is the guy you want out there with the bat. And he'd be the first person volunteering for it too. Despite having an unusually lean run with the bat, Harry frustrated many attacks throughout the season simply by being at the crease, crabbing across the stumps, shouldering arms, and screaming no before the ball had hit the keeper's gloves. There is no better sight as a captain, especially one not wanting to go in next before the end of day's play.

Matt Gant came across from the 6(2) side just before Christmas and made an immediate impact. In our regular season game against Souths, the opposition were sent in to bat about 10 overs before the close of play in their first innings. Combining with George, Souths crumbled to 4/10 overnight, with Matt taking 2. He finished the game with figures of 3/26 from 21 overs, after scoring 17* from 27 balls with the bat himself. Matt continued to have an impact on our team all the way up until the end of the regular season, where we had failed to qualify him for semi-finals, being one day short. Matt took the news like a champ and continued to be our 12th man, running drinks, updating scoreboards, and pushing the vibes to an all-time high.

Despite being entirely new to the club, Elliott Shepherd and Josh Tazzyman fitted into our team seamlessly, even enhancing the culture we had established last year of being average cricketers but good blokes. Elliott's aggression towards the opposition was ever present, but two specific occasions which catapulted our position in the game forward spring to mind. Coming out to bat against his former club Sandgate at number 8 and being told he's useless with the stick, Elliott took it personally and decided to clip the first ball for 4 and proceeded to launch 50 runs from 32 balls. In another game against Toombul where he was again told he could not bat, they were right, but he came out in their batting innings with a vengeance. He took 4 wickets for 42 runs off 21 overs and gobbed off to almost every player, trying to bowl so quick that he strained his side in the process.

Josh Tazzyman on the other hand, despite the colour of his hair, was much calmer in nature. He still had the same effect on games, putting in match-winning performances against Norths and Redlands in the first two rounds of the year, with returns of 4/35 and 3/35 respectively, eventually earning him some time in Fourth Grade. Some handy knocks as nightwatchman also saw him challenge Harry for the title of most frustrating batter to bowl to. The juxtaposition against Elliott was exactly what the balance of the side required.

Up and comers at the club Max Hrstich and Tom Small played in this side for the first time, after both having a role in the 6(2) side last year. Max didn't get the returns he would have liked this year, but he always had a smile on his face and was willing to be a part of this team, helping with 12th man duties during the grand final.

His most pivotal moment in the season was a seemingly innocuous one wicket against Norths in the first game of the season. This wicket was a crucial partnership breaker when all others had failed to get the wicket and Norths were cruising to the total, leading to the batting implosion we needed.

Tom also didn't quite have the returns he would have hoped for this year, but he continued to fight hard for his wicket at the top of the order and combined nicely with Brett Sweeney on occasions to blunt the opposition attack. His fielding was also vital to the team's success, snagging some sharp catches in the cordon and backing up his bowlers by keeping batters on strike. Both young men will undoubtedly find their feet and get the returns they deserve for the training they have put in.

Quite possibly the most satisfying part of the season for me was having Jude Seton, Tom Wex, and Ted Challenor return to the team after all playing a role last year, building upon those experiences to better themselves as cricketers and as people. Jude had a quiet year with the bat up until when it mattered most. His grand final performances were exceptional. With our regular keeper Stuart out with a broken finger from the semi-final, Jude was given the job for the big dance, taking two catches in our only bowling innings of the game, and finishing off Conor's crucial run out to break open the match. He also stepped up with the bat, scoring an important 22 in the first innings and a ball-crushing 49 not out in the second, which led to the opposition locking themselves in the dressing room at tea on day 4, resigned to their fate, before hands were shaken. Arguably more important, however, was the soul-crushing confidence and chat he was throwing at the opposition keeper and bowlers every time they tried getting under his skin, their only hope being for him to make a mistake.

Tom likewise saved his best for last. His 22 in the first innings and 39 in the second allowed us to take control of our batting innings, wrestling momentum back in our favour on both occasions.

His development and maturity as a cricketer was clear to see, summarising the situation perfectly by keeping out the good balls while pumping poor bowling over cow corner like they were lambs to the slaughter. His eagerness to be sent out to the boundary in the field and run all quick singles that were on offer showed his selflessness to the team and willingness to contribute to something bigger than himself.

Ted has been my passion project over the past two years. After coaching him in under 12s cricket 5 years ago at the Rainworth State School nets, seeing his development over the past two years has been so pleasing. The confidence to trust your skills and understand your mistakes is exactly what this team has tried to instil and is exactly what he now has. Ted's season started off brightly with a magnificent 4/25 against Sandgate. He then continued with steady and economical returns until he left the side for school cricket after Christmas. Like Jude and Tom, Ted saved his best for last. Even though the figures don't show it, Ted bowled the best spell I have ever seen him bowl late on day 2 in the grand final. Every ball was full and challenging the batter with swing and seam. He managed to take 1/6 off his 6 overs and certainly played his part in getting this team over the line.

It is difficult to put in words how satisfying this season has been, mostly due to the time I have been able to spend enjoying cricket with people I genuinely like. This report is mainly just a thank you to all who were involved in our success this year, including Mark Small as our regular scorer and all other players who contributed along the way that didn't find their way into this report. I am sure that no matter where these players find themselves in cricket or in life, they will remember this season fondly for the enjoyable time that it was. They will remember being teammates. They will remember being world champions (of 6th Grade cricket).

Fergus Rees.



Clinton "George" Kempnich celebrates his record 933rd wicket in Grade cricket.

SIXTH GRADE (No. 1) TWO-DAY PREMIERSHIP STATISTICS

| Team | Points |
|--------------------------|--------|
| Redlands | 132.47 |
| Valley [1] | 127.57 |
| South Brisbane | 122.98 |
| Northern Suburbs | 120.98 |
| Western Suburbs | 120.49 |
| Toombul | 78.53 |
| Valley [2] | 78.28 |
| Wynnum-Manly | 76.33 |
| University of Queensland | 55.60 |
| Sandgate-Redcliffe | 45.24 |

| Premiership: | 2nd. Won Grand Final |
|-----------------|--------------------------------|
| Matches played: | 9: Won 1st innings 6, Drawn 3. |

SIXTH GRADE (No. 1) ONE-DAY COMPETITION STATISTICS

| North/East Pool | Points | NRR |
|--------------------|--------|--------|
| Northern Suburbs | 17 | 1.486 |
| Wynnum-Manly | 14 | 0.393 |
| Toombul | 11 | -0.271 |
| Sandgate-Redcliffe | 7 | -0.397 |
| Redlands | 6 | -1.233 |

| South/West Pool | Points | NRR |
|--------------------------|--------|--------|
| South Brisbane | 19 | 1.616 |
| Western Suburbs | 15 | 0.710 |
| Valley [2] | 11 | -0.236 |
| University of Queensland | 7 | -1.178 |
| Valley [1] | 6 | -0.870 |

| Premiership: | 5th in South/West Pool |
|-----------------|------------------------|
| Matches played: | 4: Won 1, Lost 3. |



Fergus Rees received the trophy for 6th Grade Player of the Final from Clinton Kempnich.

Sixth Grade (No. 1) Batting – All Matches

| | DIAMI G | 1 auc (110. | I) Duti | | 1 IVIUC | 1105 | | |
|--------------|---------|-------------|-------------|---------------|---------|------|------|---------|
| Player | Matches | Innings | Not Outs | Best Score | 100s | 50s | Runs | Average |
| FL Rees | 15 | 17 | 4 | 86 | 0 | 6 | 711 | 54.69 |
| JG Seton | 15 | 17 | 2 | 49* | 0 | 0 | 234 | 15.60 |
| AM Balston | 11 | 10 | 0 | 99 | 0 | 1 | 214 | 21.40 |
| HK Hunter | 12 | 13 | 1 | 44 | 0 | 0 | 173 | 14.42 |
| CIF Rees | 9 | 10 | 1 | 59 | 0 | 1 | 157 | 17.44 |
| TC Wex | 9 | 9 | 0 | 39 | 0 | 0 | 147 | 16.33 |
| TA Small | 11 | 13 | 2 | 33 | 0 | 0 | 140 | 12.73 |
| ET Shepherd | 11 | 10 | 0 | 50 | 0 | 1 | 131 | 13.10 |
| BE Sweeney | 12 | 14 | 0 | 45 | 0 | 0 | 128 | 9.14 |
| BA Ferguson | 2 | 2 | 0 | 60 | 0 | 1 | 76 | 38.00 |
| SA Rees | 11 | 10 | 3 | 23 | 0 | 0 | 73 | 10.43 |
| JW Tazzyman | 9 | 10 | 5 | 26 | 0 | 0 | 61 | 12.20 |
| MR Hrstich | 9 | 9 | 2 | 18 | 0 | 0 | 48 | 6.86 |
| KJ Coleman | 2 | 2 | 0 | 30 | 0 | 0 | 36 | 18.00 |
| JS Draper | 2 | 2 | 1 | 30* | 0 | 0 | 32 | 32.00 |
| TJ Challenor | 10 | 7 | 2 | 7* | 0 | 0 | 23 | 4.60 |
| MT Gant | 5 | 4 | 1 | 17* | 0 | 0 | 20 | 6.67 |
| CF Kempnich | 15 | 7 | 4 | 6 | 0 | 0 | 6 | 2.00 |
| HE Jones | 2 | 3 | 0 | 3 | 0 | 0 | 3 | 1.00 |
| JW Durkin | 4 | 3 | 0 | 2 | 0 | 0 | 2 | 0.67 |
| SG Wallwork | 2 | 1 | 0 | 1 | 0 | 0 | 1 | 1.00 |
| MA Friend | 1 | 0 | 0 | 0 | 0 | 0 | 0 | - |
| K Karki | 1 | 0 | 0 | 0 | 0 | 0 | 0 | - |

Sixth Grade (No. 1) Bowling – All Matches

| Player | Overs | Maidens | Runs | Wickets | Average | Best | 5 Wkts. |
|--------------|-------|---------|------|---------|---------|------|---------|
| CF Kempnich | 199 | 91 | 324 | 30 | 10.80 | 5-21 | 2 |
| ET Shepherd | 133 | 35 | 349 | 24 | 14.54 | 4-42 | 0 |
| CIF Rees | 141.4 | 36 | 328 | 18 | 18.22 | 3-27 | 0 |
| AM Balston | 84.2 | 26 | 196 | 13 | 15.08 | 3-16 | 0 |
| JW Tazzyman | 87.2 | 21 | 193 | 11 | 17.55 | 4-35 | 0 |
| FL Rees | 54.3 | 18 | 139 | 10 | 13.90 | 2-4 | 0 |
| TJ Challenor | 69.4 | 18 | 201 | 9 | 22.33 | 4-25 | 0 |
| MT Gant | 46 | 8 | 139 | 9 | 15.44 | 3-26 | 0 |
| BA Ferguson | 12.1 | 1 | 41 | 2 | 20.50 | 2-40 | 0 |
| KJ Coleman | 29 | 13 | 41 | 2 | 20.50 | 1-17 | 0 |
| MR Hrstich | 6 | 0 | 31 | 1 | 31.00 | 1-4 | 0 |
| HE Jones | 11 | 3 | 64 | 1 | 64.00 | 1-59 | 0 |
| K Karki | 9 | 2 | 13 | 0 | - | 0-13 | 0 |
| HK Hunter | 2 | 0 | 9 | 0 | - | 0-9 | 0 |
| TC Wex | 1 | 0 | 9 | 0 | - | 0-9 | 0 |
| BE Sweeney | 1 | 0 | 6 | 0 | - | 0-6 | 0 |
| JW Durkin | 1 | 0 | 11 | 0 | - | 0-11 | 0 |



Clinton Kempnich received the medallion for best bowling average in 6th (1) Grade from Jack Wildermuth.

SIXTH GRADE FINAL VALLEY (1) v REDLANDS

25, 26 March & 1, 2 April 2023, Peter Burge Oval, Wellington Point

| Valley Batting | First Innings | Runs | Second Innings | Runs |
|----------------|------------------------------|------|-----------------------------------|------|
| BE Sweeney | c. J Prosper b. K Ahpene | 4 | lbw b. H Legg | 6 |
| TA Small | b. H Legg | 8 | c. K Ahpene b. JD Williams | 3 |
| FL Rees | not out | 73 | b. H Legg | 16 |
| AM Balston | lbw b. JD Williams | 3 | c. & b. CJ Rodgers | 15 |
| HK Hunter | b. JD Williams | 4 | c. J Matthews b. K Ahpene | 9 |
| TC Wex | c. K McClymont b. T Rae | 22 | c. H Legg b. K Ahpene | 39 |
| JG Seton | b. K Ahpene | 22 | not out | 49 |
| ET Shepherd | c. K Ahpene b. H Legg | 4 | c. J Matthews b. K Ahpene | 9 |
| CJ Rees | c. J Orbell b. H Legg | 13 | dnb | |
| CF Kempnich | lbw b. H Legg | 0 | dnb | |
| TJ Challenor | c. K McClymont b. CJ Rodgers | 2 | dnb | |
| JW Tazzyman | dnb | | not out | 4 |
| | | | | |
| | Extrac (nh 8 w 1 h 11 lh 7) | 27 | Extrac (nh 3 w 7 h 10 lh 1 nan 5) | 35 |

| Extras (nb 8, w 1, b 11, lb 7) | | 27 | Extras (nb 3, w 7, b 19, lb 1, pen 5) | | 35 |
|--------------------------------|-------------|-----|---------------------------------------|-------|-----|
| | All out for | 182 | | 7 for | 185 |

| Redlands Bowling | | First Innings | | | Second Inning | s | | |
|------------------|-------|---------------|------|-------|---------------|-------|------|-------|
| | Overs | Mdns. | Runs | Wkts. | Overs | Mdns. | Runs | Wkts. |
| K Ahpene | 17.0 | 5 | 29 | 2 | 16.0 | 5 | 32 | 3 |
| T Rae | 14.0 | 6 | 15 | 1 | | | | |
| H Legg | 37.0 | 18 | 46 | 4 | 22.0 | 10 | 39 | 2 |
| JD Williams | 25.0 | 8 | 58 | 2 | 23.0 | 12 | 24 | 1 |
| W Whatmore | 7.0 | 2 | 9 | 0 | | | | |
| CJ Rodgers | 6.3 | 3 | 7 | 1 | 26.0 | 10 | 42 | 1 |
| PE Stenhouse | | | | | 8.0 | 5 | 11 | 0 |
| J Prosper | | | | | 5.0 | 0 | 12 | 0 |

| Redlands Batting | First Innings | Runs | Second Innings | Runs |
|------------------|-------------------------------|-----------------|----------------|------|
| J Matthews | c. JG Seton b. TJ Challenor | 1 | _ | |
| B Nair | c. HK Hunter b. ET Shepherd | 0 | | |
| J Orbell | run out (JG Seton, CI Rees) | 12 | | |
| W Whatmore | c. JG Seton b. ET Shepherd | 2 | | |
| J Prosper | lbw b. CI Rees | 65 | | |
| CJ Rodgers | c. HK Hunter b. ET Shepherd | 11 | | |
| H Legg | b. JW Tazzyman | 5 | | |
| K McClymont | c. FL Rees b. CF Kempnich | 0 | | |
| PE Stenhouse | c. BE Sweeney b. CI Rees | 1 | | |
| K Ahpene | c. Am Balston b. CF Kempnich | 1 | | |
| JD Williams | not out | 0 | | |
| HG Morton | dnb | | | |
| T Rae | dnb | | | |
| | Extras (nb 3, w 3, b 5, lb 3) | 14 | | |
| | | All out for 112 | - | |

| Valley Bowling | | First Innings | | | Second Inning | s | | |
|----------------|-------|---------------|------|-------|---------------|-------|------|-------|
| | Overs | Mdns. | Runs | Wkts. | Overs | Mdns. | Runs | Wkts. |
| ET Shepherd | 19.0 | 6 | 36 | 3 | | | | |
| TJ Challenor | 6.0 | 2 | 6 | 1 | | | | |
| CI Rees | 16.0 | 5 | 27 | 3 | | | | |
| CF Kempnich | 16.2 | 9 | 13 | 2 | | | | |
| AM Balston | 10.0 | 3 | 10 | 0 | | | | |
| JW Tazzyman | 6.0 | 1 | 12 | 1 | | | | |
| FL Rees | 1.0 | 1 | 0 | 0 | | | | |

Match Result:Valley won on first inningsToss Won by:Redlands (elected to bowl first)

Captains: FL Rees (VDCC) & PE Stenhouse (Redlands)

Valley Man of Match: FL Rees

Umpires: Tom Logan & Neil McKinnon

SIXTH GRADE (No. 2) - The WEP Harris Shield

Sixth Grade (No. 2) Captain's Report: Matthew Sheather

The 22/23 season was one of development and progress both on and off the field. I would like to start by thanking every single person that makes this great club what it is and makes it possible for us to take the field each week.

What a fantastic season. Not always the result we were looking for in 6 2's, but the culture within the team and the way we played our cricket each and every week was first class.

22/23 saw many familiar faces join the 6 2's group once again, but throughout the season we had 7 Valleys Juniors make their grade debut and another 7 players new to the club also debut with 6 2's, many of whom went on to play in higher grades.

We kicked off the season with a win over Sandgate, with highlights of Hilton Stephens hitting an impressive 81 and Scott Read contributing 54 with the bat. Henry Harris shined with the ball, taking 5 for 15 off 11.3 overs, which wouldn't be his last for the season. This was a great way to start the season and have everyone back together again.

As stated earlier we didn't always get the result we were looking for. Unfortunately we sometimes let ourselves down with the bat, which will be a huge opportunity for us in the season ahead. In saying that, our bowlers stood strong all season and put in some very impressive sessions that always had us in the game.

Some notable bowling performances throughout the year included Henry Harris (5/25 of 12) against Redlands and Jack Irwin's performances against Toombul (5/54 off 18) and Uni (5/24 off 9).

Although our batting required some improvement, Max Clarke consistently contributed runs opening the batting and looked to have a big score on the horizon early in the season. It all came together for him against Uni, where he made 124 from 180. It was a fantastic innings from a young man with a big future and I was extremely proud him.

Wrapping up with a story from the season. In the game 9 one-dayer against Uni at home on Norm McMahon Oval, Uni batted first and set us 194 to win. We hit the target 9 down with one over to spare, with every spectator from both Valleys and Uni on the edge of their seats thanks to Henry Harris (8 no) and a heroic knock beyond his years from Harrison Willis (45 no). Harrison showed courage as he played shots and took his chances, and it was a huge effort to get us across the line (we won't talk about the runout though). Making the day even better for Harrison, he bowled two fantastic spells taking 2/37. It was a memorable day for all of us.

Captaincy has its challenges, such as when we lose our school boys post-Christmas, but this year we were bolstered post-Christmas by some great new additions to the club and a couple of our juniors stepping up into grade.

Thanks everyone for a great season and I was honoured to captain this great side.

Cheers everyone and bring on the 23/24 season...

Matt Sheather



Peter Easton presents Eleanor Swanepoel and Fergus Rees with the W Leggat Memorial Trophies for most catches by a fielder.

SIXTH GRADE (No. 2) TWO-DAY PREMIERSHIP STATISTICS

| Team | Points |
|--------------------------|--------|
| Redlands | 132.47 |
| Valley [1] | 127.57 |
| South Brisbane | 122.98 |
| Northern Suburbs | 120.98 |
| Western Suburbs | 120.49 |
| Toombul | 78.53 |
| Valley [2] | 78.28 |
| Wynnum-Manly | 76.33 |
| University of Queensland | 55.60 |
| Sandgate-Redcliffe | 45.24 |

| Premiership: | 7th |
|-----------------|---|
| Matches played: | 9: Won outright 1, Won 1st innings 1, Drawn 2, Lost 1st innings 4, Lost outright 1. |

SIXTH GRADE (No. 2) ONE-DAY COMPETITION STATISTICS

| North/East Pool | Points | NRR |
|--------------------|--------|--------|
| Northern Suburbs | 17 | 1.486 |
| Wynnum-Manly | 14 | 0.393 |
| Toombul | 11 | -0.271 |
| Sandgate-Redcliffe | 7 | -0.397 |
| Redlands | 6 | -1.233 |

| South/West Pool | Points | NRR |
|--------------------------|--------|--------|
| South Brisbane | 19 | 1.616 |
| Western Suburbs | 15 | 0.710 |
| Valley [2] | 11 | -0.236 |
| University of Queensland | 7 | -1.178 |
| Valley [1] | 6 | -0.870 |

| Premiership: | 3rd in South/West Pool |
|-----------------|------------------------|
| Matches played: | 4: Drawn 2, Lost 2. |

Sixth Grade (No. 2) Batting – All Matches

| Player | Matches | Innings | Not Outs | Best Score | 100s | 50s | Runs | Average |
|--------------|---------|---------|-------------|---------------|------|-----|------|---------|
| MS Clark | 5 | 7 | 1 | 127 | 1 | 0 | 221 | 36.83 |
| MJ Sheather | 13 | 15 | 0 | 60 | 0 | 1 | 214 | 14.27 |
| JL Irwin | 8 | 10 | 2 | 41* | 0 | 0 | 146 | 18.25 |
| CD Corrigan | 3 | 4 | 1 | 55* | 0 | 1 | 140 | 46.67 |
| MG Makepeace | 3 | 5 | 0 | 59 | 0 | 1 | 108 | 21.60 |
| HR Willis | 12 | 12 | 2 | 45* | 0 | 0 | 108 | 10.80 |
| CR Willis | 12 | 12 | 2 | 20 | 0 | 0 | 107 | 10.70 |
| GL Coates | 7 | 9 | 1 | 46 | 0 | 0 | 103 | 12.88 |
| DW Hollins | 4 | 3 | 1 | 70 | 0 | 1 | 103 | 51.50 |
| BA Marshman | 3 | 4 | 0 | 51 | 0 | 1 | 103 | 25.75 |
| MJ Malone | 9 | 8 | 0 | 26 | 0 | 0 | 96 | 12.00 |
| DJ Malone | 6 | 9 | 1 | 55 | 0 | 1 | 89 | 11.13 |
| JA Brandon | 3 | 3 | 0 | 39 | 0 | 0 | 84 | 28.00 |
| HS Stephens | 1 | 1 | 0 | 81 | 0 | 1 | 81 | 81.00 |
| PJ Marshman | 1 | 2 | 1 | 60 | 0 | 1 | 77 | 77.00 |
| SA Read | 2 | 2 | 0 | 54 | 0 | 1 | 70 | 35.00 |
| MJ Deen | 7 | 8 | 2 | 25* | 0 | 0 | 62 | 10.33 |
| A Ghuge | 4 | 5 | 0 | 46 | 0 | 0 | 60 | 12.00 |
| TC Tinetti | 2 | 2 | 0 | 29 | 0 | 0 | 55 | 27.50 |
| LJ Harrold | 4 | 4 | 0 | 25 | 0 | 0 | 49 | 12.25 |

Sixth Grade (No. 2) Batting – All Matches (continued)

| Player | Matches | Innings | Not Outs | Best Score | 100s | 50s | Runs | Average |
|---------------|---------|---------|-------------|---------------|------|-----|------|---------|
| MD Cook | 4 | 4 | 0 | 33 | 0 | 0 | 48 | 12.00 |
| CC Bauman | 3 | 2 | 1 | 27 | 0 | 0 | 35 | 35.00 |
| TJ Casey | 1 | 1 | 0 | 33 | 0 | 0 | 33 | 33.00 |
| LEH Mackay | 4 | 4 | 0 | 27 | 0 | 0 | 30 | 7.50 |
| SP Lewis | 7 | 6 | 1 | 15 | 0 | 0 | 26 | 5.20 |
| TL Davies | 8 | 7 | 1 | 6 | 0 | 0 | 13 | 2.17 |
| HG Harris | 5 | 5 | 3 | 8* | 0 | 0 | 11 | 5.50 |
| JAC Ikin | 1 | 1 | 0 | 9 | 0 | 0 | 9 | 9.00 |
| KB St Hill | 1 | 1 | 1 | 8* | 0 | 0 | 8 | - |
| LH Bryan | 2 | 2 | 0 | 6 | 0 | 0 | 7 | 3.50 |
| MT Gant | 3 | 3 | 1 | 3* | 0 | 0 | 7 | 3.50 |
| HP Smalley | 3 | 3 | 1 | 5 | 0 | 0 | 5 | 2.50 |
| EK Van Gorp | 1 | 1 | 0 | 4 | 0 | 0 | 4 | 4.00 |
| HR Bloomfield | 1 | 1 | 0 | 2 | 0 | 0 | 2 | 2.00 |
| TR Hallion | 1 | 1 | 0 | 2 | 0 | 0 | 2 | 2.00 |
| DM Khan | 1 | 1 | 0 | 0 | 0 | 0 | 0 | 0.00 |
| CR Plackett | 1 | 0 | 0 | 0 | 0 | 0 | 0 | - |

Sixth Grade (No. 2) Bowling – All Matches

| Player | Overs | Maidens | Runs | Wickets | Average | Best | 5 Wkts. |
|---------------|-------|---------|------|---------|---------|------|---------|
| JL Irwin | 88.2 | 18 | 268 | 21 | 12.76 | 5-24 | 2 |
| HG Harris | 42.4 | 8 | 106 | 15 | 7.07 | 6-25 | 2 |
| HR Willis | 99 | 28 | 251 | 12 | 20.92 | 3-19 | 0 |
| SP Lewis | 85.3 | 26 | 247 | 11 | 22.45 | 4-41 | 0 |
| TL Davies | 60 | 13 | 203 | 7 | 29.00 | 2-19 | 0 |
| MJ Deen | 36.5 | 4 | 136 | 6 | 22.67 | 2-30 | 0 |
| LEH Mackay | 27 | 7 | 62 | 5 | 12.40 | 3-17 | 0 |
| CR Willis | 50.4 | 10 | 154 | 4 | 38.50 | 2-22 | 0 |
| DW Hollins | 21 | 4 | 39 | 4 | 9.75 | 2-10 | 0 |
| CC Bauman | 34 | 8 | 111 | 3 | 37.00 | 1-20 | 0 |
| BA Marshman | 27 | 8 | 68 | 2 | 34.00 | 1-8 | 0 |
| PJ Marshman | 12 | 0 | 60 | 2 | 30.00 | 2-60 | 0 |
| MT Gant | 25 | 5 | 72 | 2 | 36.00 | 1-22 | 0 |
| GL Coates | 9.4 | 1 | 38 | 1 | 38.00 | 1-12 | 0 |
| HS Stephens | 6 | 2 | 11 | 1 | 11.00 | 1-11 | 0 |
| A Ghuge | 26 | 5 | 79 | 1 | 79.00 | 1-17 | 0 |
| LH Bryan | 21.3 | 6 | 66 | 1 | 66.00 | 1-6 | 0 |
| HP Smalley | 14 | 1 | 67 | 1 | 67.00 | 1-13 | 0 |
| TR Hallion | 12 | 4 | 20 | 0 | - | 0-1 | 0 |
| CR Plackett | 8 | 2 | 15 | 0 | - | 0-15 | 0 |
| JAC Ikin | 6 | 0 | 12 | 0 | - | 0-12 | 0 |
| HR Bloomfield | 5 | 1 | 14 | 0 | - | 0-14 | 0 |
| MD Cook | 2.1 | 0 | 17 | 0 | - | 0-1 | 0 |
| EK Van Gorp | 1 | 0 | 12 | 0 | - | 0-12 | 0 |

C1 SUB DISTRICTS COMPETITION

| Team | Points |
|--------------------|--------|
| Bracken Ridge | 128.27 |
| Wellington Point | 115.86 |
| Valley | 69.47 |
| Muddies | 65.94 |
| Brisbane Saints CC | 62.59 |
| WPC Cricket Club | 58.28 |

| Premiership: | 3 rd (lost Semi Final) |
|-----------------|--|
| Matches played: | 14: Won 1st innings 6, Drawn 1, Lost 1st innings 4, Lost outright 3. |

C1 Sub Districts Report: Steve Gode

Well third time proved a charm, as C1 Subbies made the semifinals after falling agonisingly short the previous 2 years. Sadly however we were to proceed no further, falling short again in a modest run chase despite best efforts from all.

The Subbies season however was defined by so much more.

This year we fielded 2 teams in the "Futures League", a half season competition where the focus is on player development and opportunity which fitted our purposes ideally. This competition allowed the light to be shone on some of our future stars in a 2-day format where the team bats and bowls each day.

Though we failed to reach any finals, the positives of this experience far outweighed the short-term on-field outcomes. We saw so many young players step out of juniors and announce themselves in a big way.

This would not have been possible without the great support of Clinton and the JMC, plus our senior lads who captained and managed these teams (Allan Meincke, Phil Tinetti and Leigh Hillier). We also used this competition to give some of our older junior players the opportunity to develop their captaincy skills, which was a very worthwhile exercise as we look to the future.

Your club's Subbies team was always in and about the top 4, talking very much to the consistency of the team and our players. This year we fielded 46 players, many of whom earned promotion to grade and stayed there.

It was heartening to see young gun Tristan Tinetti as the top run scorer, just ahead of veteran keeper Mark "Horse" Horswill who himself was just ahead of Hayden Jones, another Valley junior with a great career ahead of him.

This very much encapsulates our team: young lads playing good cricket with a steady hand always nearby to lend the support as needed.

With the ball Joey Ikin was standout again for the team, with great outswing opening bowling. He was ably supported by allrounder Jack "Sorry I'm lates Godes, I thought we were playing tomorrow" Mann.

I look to the coming season with great expectation and will be pushing hard for some of our great young Valley talent to take the next step forward in their careers.

Godes

IST GRADE
CHAMPION
WILDERMUTH

KEITH DUDGEON SPORTS GOODS TROPHY

555 RUNS
9 WICKETS
3 CATCHES
3 CATCHES
21.15 POINTS

KEITH DUDGEON SPORTS GOODS TROPHY

C1 Sub Districts Batting

| C1 Sub Districts Batting | | | | | | | | |
|----------------------------------|---------|---------|-------------|---------------|------|-----|------|---------|
| Player | Matches | Innings | Not Outs | Best Score | 100s | 50s | Runs | Average |
| TC Tinetti | 9 | 10 | 1 | 58* | 0 | 2 | 165 | 18.33 |
| MG Horswill | 13 | 10 | 1 | 36 | 0 | 0 | 134 | 14.89 |
| HE Jones | 7 | 10 | 1 | 55 | 0 | 1 | 129 | 14.33 |
| DM Khan | 6 | 7 | 1 | 35* | 0 | 0 | 122 | 20.33 |
| JO Mann | 11 | 10 | 1 | 42 | 0 | 0 | 116 | 12.89 |
| R Royce | 5 | 7 | 0 | 52 | 0 | 1 | 104 | 14.86 |
| BE Sweeney | 3 | 4 | 1 | 65 | 0 | 1 | 103 | 34.33 |
| MJ Malone | 8 | 7 | 1 | 37 | 0 | 0 | 99 | 16.50 |
| DP Gunatilake | 4 | 3 | 0 | 57 | 0 | 1 | 96 | 32.00 |
| JGF Horswill | 9 | 9 | 1 | 39 | 0 | 0 | 88 | 11.00 |
| WR Hamburger | 5 | 3 | 2 | 38* | 0 | 0 | 76 | 76.00 |
| JAC Ikin | 11 | 9 | 2 | 18* | 0 | 0 | 65 | 9.29 |
| SJ Gode | 15 | 15 | 8 | 12 | 0 | 0 | 61 | 8.71 |
| HW Mercer | 6 | 8 | 2 | 16 | 0 | 0 | 61 | 10.17 |
| LH Bryan | 5 | 5 | 0 | 37 | 0 | 0 | 54 | 10.17 |
| CD Corrigan | 1 | 2 | 0 | 48 | 0 | 0 | 52 | 26.00 |
| SG Wallwork | 1 | 1 | 1 | 51* | 0 | 1 | 51 | - |
| AA Meincke | 9 | 11 | 1 | 17 | 0 | 0 | 44 | 4.40 |
| HT Marshall | 2 | 2 | 0 | 23 | 0 | 0 | 37 | 18.50 |
| HC Edwards | 6 | 3 | 1 | 14* | 0 | 0 | 29 | 14.50 |
| JR Whyte | 2 | 2 | 0 | 24 | 0 | 0 | 28 | 14.00 |
| MR Hrstich | 2 | 3 | 0 | 16 | 0 | 0 | 26 | 8.67 |
| MJ Garske | 3 | 3 | 0 | 19 | 0 | 0 | 24 | 8.00 |
| DJ Malone | 2 | 2 | 0 | 18 | 0 | 0 | 23 | 11.50 |
| RGS Cochrane | 5 | 6 | 1 | 8* | 0 | 0 | 21 | 4.20 |
| PT Jayesekara Liyana Patabendige | 2 | 2 | 1 | 20 | 0 | 0 | 20 | 20.00 |
| FL Rees | 1 | 1 | 0 | 20 | 0 | 0 | 20 | 20.00 |
| TC Wex | 2 | 3 | 0 | 9 | 0 | 0 | 19 | 6.33 |
| CD Atchison | 5 | 7 | 0 | 5 | 0 | 0 | 12 | 1.71 |
| A Ghuge | 1 | 1 | 0 | 11 | 0 | 0 | 11 | 11.00 |
| RA Jones | 2 | 3 | 0 | 7 | 0 | 0 | 10 | 3.33 |
| HP Smalley | 7 | 8 | 2 | 4 | 0 | 0 | 9 | 1.50 |
| RAJ Anderson | 2 | 1 | 0 | 9 | 0 | 0 | 9 | 9.00 |
| BP Conway | 1 | 1 | 0 | 8 | 0 | 0 | 8 | 8.00 |
| BC Polich | 1 | 1 | 0 | 8 | 0 | 0 | 8 | 8.00 |
| NA Scott | 1 | 1 | 1 | 7* | 0 | 0 | 7 | - |
| LJ Harrold | 1 | 1 | 0 | 7 | 0 | 0 | 7 | 7.00 |
| CD Sim | 1 | 1 | 1 | 7* | 0 | 0 | 7 | 7.00 |
| AC Larcom | 2 | 3 | 0 | 6 | 0 | 0 | 6 | 2.00 |
| AD Perrin | 3 | 3 | 0 | 3 | 0 | 0 | 3 | 1.00 |
| CF Kempnich | 1 | 1 | 1 | 2* | 0 | 0 | 2 | |
| KB St Hill | 1 | 1 | 0 | 2 | 0 | 0 | 2 | 2.00 |
| | 1 | 1 | 0 | | 0 | 0 | 1 | |
| HR Willis MD Banvill | 2 | 1 | 0 | 0 | | 0 | 0 | 0.00 |
| JM Girolami | | | 0 | 0 | 0 | 0 | 0 | 0.00 |
| JG Seton | 1 | 1 | | | | | | |
| PM Tinetti | 1 | 1 | 0 | 0 | 0 | 0 | 0 | 0.00 |
| | 1 | 0 | 0 | 0 | 0 | 0 | 0 | - |
| IK Bhardwaj | 1 | 0 | 0 | 0 | 0 | 0 | 0 | - |
| HP Burke | 1 | 0 | 0 | 0 | 0 | 0 | 0 | - |
| A Kerr | 1 | 0 | 0 | 0 | 0 | 0 | 0 | - |
| JH Lloyd | 1 | 0 | 0 | 0 | 0 | 0 | 0 | - |

C1 Sub Districts Bowling

| C1 Sub Districts Bowling | | | | | | | | | |
|----------------------------------|-------|---------|------|---------|---------|------|---------|--|--|
| Player | Overs | Maidens | Runs | Wickets | Average | Best | 5 Wkts. | | |
| SJ Gode | 153 | 22 | 505 | 34 | 14.85 | 4-39 | 0 | | |
| JAC Ikin | 107.5 | 27 | 331 | 22 | 15.05 | 5-52 | 1 | | |
| JO Mann | 64.2 | 11 | 218 | 12 | 18.17 | 3-21 | 0 | | |
| LH Bryan | 44 | 12 | 109 | 11 | 9.91 | 4-25 | 0 | | |
| HE Jones | 73 | 14 | 252 | 10 | 25.20 | 3-5 | 0 | | |
| HW Mercer | 24.2 | 1 | 108 | 8 | 13.50 | 3-4 | 0 | | |
| HP Smalley | 42 | 8 | 93 | 7 | 13.29 | 3-14 | 0 | | |
| MJ Malone | 16 | 3 | 61 | 4 | 15.25 | 1-10 | 0 | | |
| NA Scott | 11 | 4 | 20 | 4 | 5.00 | 4-16 | 0 | | |
| MD Banvill | 19 | 2 | 65 | 4 | 16.25 | 3-17 | 0 | | |
| DM Khan | 20 | 3 | 64 | 3 | 21.33 | 2-23 | 0 | | |
| R Royce | 15 | 1 | 73 | 3 | 24.33 | 1-2 | 0 | | |
| HC Edwards | 20.4 | 2 | 101 | 3 | 33.67 | 2-47 | 0 | | |
| CD Atchison | 21.1 | 2 | 131 | 3 | 43.67 | 2-44 | 0 | | |
| TC Tinetti | 14 | 1 | 55 | 3 | 18.33 | 2-17 | 0 | | |
| CF Kempnich | 6 | 2 | 6 | 3 | 2.00 | 3-6 | 0 | | |
| JR Whyte | 13.3 | 0 | 56 | 2 | 28.00 | 2-27 | 0 | | |
| RAJ Anderson | 14 | 5 | 14 | 2 | 7.00 | 2-9 | 0 | | |
| JM Girolami | 17.2 | 6 | 35 | 2 | 17.50 | 1-16 | 0 | | |
| BE Sweeney | 7 | 1 | 20 | 1 | 20.00 | 1-11 | 0 | | |
| DP Gunatilake | 11 | 4 | 40 | 1 | 40.00 | 1-11 | 0 | | |
| PT Jayesekara Liyana Patabendige | 9 | 1 | 36 | 1 | 36.00 | 1-25 | 0 | | |
| AC Larcom | 2 | 0 | 10 | 1 | 10.00 | 1-10 | 0 | | |
| AD Perrin | 11 | 1 | 46 | 1 | 46.00 | 1-17 | 0 | | |
| KB St Hill | 4 | 2 | 3 | 1 | 3.00 | 1-3 | 0 | | |
| PM Tinetti | 7 | 3 | 16 | 1 | 16.00 | 1-11 | 0 | | |
| HR Willis | 7 | 0 | 33 | 0 | - | 0-33 | 0 | | |
| IK Bhardwaj | 7 | 1 | 14 | 0 | - | 0-14 | 0 | | |
| JH Lloyd | 7 | 2 | 17 | 0 | - | 0-17 | 0 | | |
| MR Hrstich | 5 | 1 | 11 | 0 | - | 0-11 | 0 | | |
| LJ Harrold | 5 | 0 | 32 | 0 | - | 0-32 | 0 | | |
| A Ghuge | 4 | 0 | 9 | 0 | - | 0-9 | 0 | | |
| CD Sim | 4 | 0 | 11 | 0 | - | 0-11 | 0 | | |
| DJ Malone | 3.2 | 0 | 12 | 0 | | 0-2 | 0 | | |
| CD Corrigan | 2 | 0 | 12 | 0 | - | 0-12 | 0 | | |
| AA Meincke | 2 | 0 | 8 | 0 | | 0-8 | 0 | | |
| BC Polich | 2 | 0 | 29 | 0 | | 0-29 | 0 | | |
| TC Wex | 1 | 0 | 4 | 0 | - | 0-4 | 0 | | |
| RA Jones | 1 | 0 | 16 | 0 | | 0-16 | 0 | | |



Steve Gode receives the medallion for best bowling average in C1 from Jack Wildermuth.

SUB-DISTRICTS - 50 OVER COMPETITION (Mel Lowings Cup)

| Team | Points | NRR |
|---------------------------------|--------|--------|
| Mansfield Lions Cricket Club | 29 | 0.283 |
| Tuskers | 27 | 1.023 |
| Brisbane Stallions Cricket Club | 22 | 0.144 |
| Brisbane Legends Lions | 22 | 0.118 |
| Queensland Falcons | 21 | 0.261 |
| Valley | 8 | -2.264 |

| Championship: | 6th |
|-----------------|----------------------------|
| Matches played: | 10: Won 1, Drawn 2, Lost 7 |

Mel Lowings Cup Batting

| Mei Lowings Cup Batting | | | | | | | | | |
|-------------------------|---------|---------|-------------|---------------|------|-----|------|---------|--|
| Player | Matches | Innings | Not Outs | Best Score | 100s | 50s | Runs | Average | |
| JW Durkin | 7 | 7 | 1 | 61 | 0 | 1 | 161 | 26.83 | |
| NA Parrott | 5 | 5 | 0 | 39 | 0 | 0 | 105 | 21.00 | |
| BA Ferguson | 1 | 1 | 0 | 75 | 0 | 1 | 75 | 75.00 | |
| FD White | 3 | 3 | 0 | 51 | 0 | 1 | 63 | 21.00 | |
| KS Crighton | 1 | 1 | 1 | 62* | 0 | 1 | 62 | - | |
| R Royce | 3 | 3 | 0 | 50 | 0 | 1 | 53 | 17.67 | |
| JW Tazzyman | 2 | 2 | 2 | 28* | 0 | 0 | 33 | - | |
| HP Smalley | 3 | 3 | 0 | 17 | 0 | 0 | 30 | 10.00 | |
| MJ Sheather | 2 | 2 | 1 | 25* | 0 | 0 | 27 | 27.00 | |
| BE Gale | 3 | 3 | 0 | 12 | 0 | 0 | 25 | 8.33 | |
| DJ Malone | 2 | 1 | 0 | 25 | 0 | 0 | 25 | 25.00 | |
| MM Hughes | 3 | 2 | 0 | 14 | 0 | 0 | 21 | 10.50 | |
| HG Harris | 1 | 1 | 1 | 19* | 0 | 0 | 19 | - | |
| CB Willis | 1 | 1 | 0 | 17 | 0 | 0 | 17 | 17.00 | |
| SJ Healy | 2 | 2 | 0 | 9 | 0 | 0 | 15 | 7.50 | |
| A Ghuge | 2 | 2 | 0 | 11 | 0 | 0 | 14 | 7.00 | |
| HF Carroll | 3 | 3 | 0 | 7 | 0 | 0 | 13 | 4.33 | |
| GT Adams | 2 | 2 | 1 | 12 | 0 | 0 | 12 | 12.00 | |
| MJ Deen | 2 | 2 | 0 | 6 | 0 | 0 | 11 | 5.50 | |
| KJ Coleman | 1 | 1 | 0 | 9 | 0 | 0 | 9 | 9.00 | |
| R Khan | 1 | 1 | 0 | 8 | 0 | 0 | 8 | 8.00 | |
| RJ Bailey | 4 | 3 | 0 | 3 | 0 | 0 | 6 | 2.00 | |
| HR Willis | 1 | 1 | 0 | 4 | 0 | 0 | 4 | 4.00 | |
| JM Girolami | 1 | 1 | 0 | 4 | 0 | 0 | 4 | 4.00 | |
| MJ Malone | 1 | 1 | 0 | 3 | 0 | 0 | 3 | 3.00 | |
| KM Nair | 1 | 1 | 0 | 2 | 0 | 0 | 2 | 2.00 | |
| RD Gittins | 1 | 1 | 0 | 2 | 0 | 0 | 2 | 2.00 | |
| CD Atchison | 6 | 5 | 1 | 1 | 0 | 0 | 1 | 0.25 | |
| LD Eaglestone | 1 | 1 | 0 | 1 | 0 | 0 | 1 | 1.00 | |
| HK Hunter | 1 | 1 | 0 | 1 | 0 | 0 | 1 | 1.00 | |
| PTJL Patabendige | 1 | 1 | 0 | 1 | 0 | 0 | 1 | 1.00 | |
| ST McInerney | 1 | 1 | 0 | 0 | 0 | 0 | 0 | 0.00 | |
| MS Clark | 1 | 1 | 0 | 0 | 0 | 0 | 0 | 0.00 | |
| S Garg | 1 | 1 | 0 | 0 | 0 | 0 | 0 | 0.00 | |
| BJ Hollins | 1 | 1 | 0 | 0 | 0 | 0 | 0 | 0.00 | |
| FJ King | 2 | 2 | 0 | 0 | 0 | 0 | 0 | 0.00 | |
| SM Millott | 1 | 1 | 0 | 0 | 0 | 0 | 0 | 0.00 | |
| BC Polich | 1 | 1 | 0 | 0 | 0 | 0 | 0 | 0.00 | |
| TC Wex | 1 | 1 | 0 | 0 | 0 | 0 | 0 | 0.00 | |
| CR Willis | 1 | 1 | 0 | 0 | 0 | 0 | 0 | 0.00 | |

Mel Lowings Cup Bowling

| Mei Lowings Cup Bowling | | | | | | | | | | | |
|-------------------------|-------|---------|------|---------|---------|------|---------|--|--|--|--|
| Player | Overs | Maidens | Runs | Wickets | Average | Best | 5 Wkts. | | | | |
| JW Durkin | 47.4 | 6 | 219 | 11 | 19.91 | 4-12 | 0 | | | | |
| MM Hughes | 22 | 3 | 102 | 6 | 17.00 | 3-49 | 0 | | | | |
| ST McInerney | 8.1 | 2 | 17 | 5 | 3.40 | 5-17 | 1 | | | | |
| HF Carroll | 22 | 1 | 121 | 4 | 30.25 | 2-44 | 0 | | | | |
| NA Parrott | 23.1 | 1 | 130 | 3 | 43.33 | 1-25 | 0 | | | | |
| JW Tazzyman | 8 | 0 | 54 | 2 | 27.00 | 2-25 | 0 | | | | |
| A Ghuge | 9 | 0 | 54 | 2 | 27.00 | 2-18 | 0 | | | | |
| MJ Deen | 13 | 3 | 67 | 2 | 33.50 | 1-21 | 0 | | | | |
| HR Willis | 8 | 0 | 30 | 2 | 15.00 | 2-30 | 0 | | | | |
| CD Atchison | 13.1 | 0 | 92 | 2 | 46.00 | 2-21 | 0 | | | | |
| LD Eaglestone | 4 | 0 | 15 | 2 | 7.50 | 2-15 | 0 | | | | |
| FD White | 18 | 2 | 87 | 1 | 87.00 | 1-33 | 0 | | | | |
| R Royce | 5 | 0 | 34 | 1 | 34.00 | 1-34 | 0 | | | | |
| HP Smalley | 7 | 1 | 41 | 1 | 41.00 | 1-41 | 0 | | | | |
| HG Harris | 10 | 0 | 32 | 1 | 32.00 | 1-32 | 0 | | | | |
| GT Adams | 4 | 0 | 25 | 1 | 25.00 | 1-25 | 0 | | | | |
| KM Nair | 7 | 0 | 40 | 1 | 40.00 | 1-40 | 0 | | | | |
| CB Willis | 10 | 0 | 62 | 0 | - | 0-62 | 0 | | | | |
| SM Millott | 9 | 1 | 7 | 0 | - | 0-7 | 0 | | | | |
| BC Polich | 8 | 4 | 22 | 0 | - | 0-22 | 0 | | | | |
| BA Ferguson | 5 | 1 | 19 | 0 | - | 0-19 | 0 | | | | |
| BE Gale | 4 | 0 | 35 | 0 | - | 0-8 | 0 | | | | |
| JM Girolami | 4 | 0 | 27 | 0 | - | 0-27 | 0 | | | | |
| MJ Malone | 3 | 0 | 21 | 0 | - | 0-21 | 0 | | | | |
| RD Gittins | 3 | 0 | 30 | 0 | - | 0-30 | 0 | | | | |
| PTJL Patabendige | 3 | 0 | 22 | 0 | - | 0-22 | 0 | | | | |
| SJ Healy | 2 | 0 | 18 | 0 | - | 0-18 | 0 | | | | |
| R Khan | 2 | 0 | 12 | 0 | - | 0-12 | 0 | | | | |
| BJ Hollins | 1 | 0 | 2 | 0 | - | 0-2 | 0 | | | | |



Joes Dawes presents Callum Vidler with his First Grade cap.

SUB-DISTRICTS – TWENTY20 COMPETITION (Kookaburra Cup)

| Team | Points | NRR |
|------------------------------|--------|--------|
| Brisbane Legends Lions | 26 | 1.493 |
| Maratha Warriors | 26 | 1.250 |
| Super Demons | 26 | 0.136 |
| Weekend Warriors | 22 | -0.130 |
| Aust-Ind | 20 | 0.810 |
| Brisbane Legends Royals | 18 | 0.599 |
| Mankadia Cricket Academy | 18 | 0.345 |
| Ashgrove | 17 | 0.486 |
| Mansfield Lions Cricket Club | 16 | 0.340 |
| Saints-Northern Lions | 15 | -1.697 |
| Valley | 11 | -1.310 |
| Bracken Ridge | 5 | -3.618 |

| Championship: | 11th |
|-----------------|---------------------------|
| Matches played: | 9: Won 2, Drawn 1, Lost 6 |

Kookaburra Cup Report: Michael Cook

The third instalment of the Kookaburra Cup T20 saw a further expansion of teams and a lift in the quality of the competition. A bunch of mixed results saw Valley miss out on the finals run this time around, but overall it was another enjoyable season which also had some strong individual results.

It's a pleasure to host a platform that provides some game time for our newest members to Valley Senior Cricket and for some of us "not so young" to test their skills in the T20 environment. One standout highlight was the round selection with a big thanks to Walts that saw the return of Owen Lynch, Nick Ryall, Brodie Saw and Matt himself! If we had returns like that every round it would be a captains dream!

Thanks to all that put your hands up to play this season. For the 2023/24 competition I would like the luxury of starting with a "squad" of players that can commit to the season to make it slightly easier come selection time. Anyways, again, thanks for your efforts and see you next season.

Cookie.



Harry Carroll (R) receives the medallion for Most Valuable Player in the Kookaburra Cup from Cameron Boyce.

<u>SUB-DISTRICTS – TWENTY20 COMPETITION STATISTICS (Kookaburra Cup)</u>

Kookaburra Cup Batting

| Kookaburra Cup Datting | | | | | | | | | |
|------------------------|---------|---------|-------------|---------------|------|-----|------|---------|--|
| Player | Matches | Innings | Not Outs | Best Score | 100s | 50s | Runs | Average | |
| NA Parrott | 2 | 2 | 1 | 81* | 0 | 1 | 120 | 120 | |
| HF Carroll | 4 | 4 | 0 | 35 | 0 | 0 | 106 | 26.5 | |
| MD Cook | 5 | 5 | 0 | 30 | 0 | 0 | 68 | 13.6 | |
| KJ Coleman | 1 | 1 | 1 | 67* | 0 | 1 | 67 | - | |
| TC Tinetti | 4 | 3 | 0 | 32 | 0 | 0 | 62 | 20.67 | |
| RD Gittins | 2 | 2 | 0 | 29 | 0 | 0 | 45 | 22.5 | |
| A Ghuge | 1 | 1 | 1 | 40* | 0 | 0 | 40 | - | |
| BA Saw | 1 | 1 | 0 | 28 | 0 | 0 | 28 | 28 | |
| HE Jones | 2 | 2 | 0 | 14 | 0 | 0 | 23 | 11.5 | |
| R Khan | 5 | 4 | 2 | 13* | 0 | 0 | 22 | 11 | |
| RA Jones | 1 | 1 | 0 | 20 | 0 | 0 | 20 | 20 | |
| RGS Cochrane | 4 | 2 | 2 | 10* | 0 | 0 | 19 | - | |
| MJ Sheather | 1 | 1 | 0 | 19 | 0 | 0 | 19 | 19 | |
| ON Lynch | 1 | 1 | 0 | 18 | 0 | 0 | 18 | 18 | |
| BE Gale | 3 | 3 | 0 | 14 | 0 | 0 | 17 | 5.67 | |
| MJ Garske | 1 | 1 | 1 | 15* | 0 | 0 | 15 | - | |
| HP Smalley | 1 | 1 | 0 | 14 | 0 | 0 | 14 | 14 | |
| DP Gunatilake | 2 | 2 | 0 | 10 | 0 | 0 | 13 | 6.5 | |
| NJ Ryall | 1 | 1 | 0 | 13 | 0 | 0 | 13 | 13 | |
| CD Atchison | 6 | 3 | 1 | 6 | 0 | 0 | 12 | 6 | |
| R Royce | 2 | 2 | 0 | 10 | 0 | 0 | 12 | 6 | |
| JS Johnston | 1 | 1 | 0 | 7 | 0 | 0 | 7 | 7 | |
| S Garg | 2 | 2 | 1 | 4* | 0 | 0 | 6 | 6 | |
| RJ Gandhi | 6 | 3 | 0 | 2 | 0 | 0 | 4 | 1.33 | |
| TC Wex | 1 | 1 | 0 | 4 | 0 | 0 | 4 | 4 | |
| ET Shepherd | 1 | 1 | 1 | 4* | 0 | 0 | 4 | - | |
| DC Johnson | 1 | 1 | 0 | 2 | 0 | 0 | 2 | 2 | |
| AA Meincke | 1 | 1 | 0 | 2 | 0 | 0 | 2 | 2 | |
| HJ Swanepoel | 1 | 1 | 0 | 2 | 0 | 0 | 2 | 2 | |
| MM Hughes | 3 | 2 | 1 | 1* | 0 | 0 | 1 | 1 | |
| ME Wheeley | 1 | 1 | 0 | 1 | 0 | 0 | 1 | 1 | |
| MD Banvill | 1 | 0 | 0 | 0 | 0 | 0 | 0 | - | |
| MG Walter | 1 | 0 | 0 | 0 | 0 | 0 | 0 | - | |
| ST McInerney | 1 | 0 | 0 | 0 | 0 | 0 | 0 | - | |
| MJ Deen | 1 | 0 | 0 | 0 | 0 | 0 | 0 | - | |
| BA Ferguson | 1 | 0 | 0 | 0 | 0 | 0 | 0 | - | |
| LJ Hillier | 1 | 0 | 0 | 0 | 0 | 0 | 0 | - | |
| MG Horswill | 1 | 0 | 0 | 0 | 0 | 0 | 0 | - | |
| YN Perera | 1 | 0 | 0 | 0 | 0 | 0 | 0 | - | |
| JJD Pope | 1 | 0 | 0 | 0 | 0 | 0 | 0 | - | |
| SF Wilcox | 1 | 0 | 0 | 0 | 0 | 0 | 0 | - | |

Kookaburra Cup Bowling

| Kookabui ta Cup Downing | | | | | | | | | | | |
|-------------------------|-------|---------|------|---------|---------|------|---------|--|--|--|--|
| Player | Overs | Maidens | Runs | Wickets | Average | Best | 5 Wkts. | | | | |
| R Khan | 13 | 0 | 96 | 7 | 13.71 | 4-25 | 0 | | | | |
| RJ Gandhi | 14 | 0 | 82 | 5 | 16.4 | 2-19 | 0 | | | | |
| HF Carroll | 11 | 0 | 68 | 4 | 17 | 3-17 | 0 | | | | |
| MD Banvill | 4 | 1 | 22 | 3 | 7.33 | 3-22 | 0 | | | | |
| MG Walter | 4 | 0 | 27 | 3 | 9 | 3-27 | 0 | | | | |
| NA Parrott | 4 | 0 | 15 | 2 | 7.5 | 2-15 | 0 | | | | |
| KJ Coleman | 4 | 0 | 46 | 2 | 23 | 2-46 | 0 | | | | |
| TC Tinetti | 9.5 | 0 | 67 | 2 | 33.5 | 1-13 | 0 | | | | |
| CD Atchison | 9 | 0 | 89 | 2 | 44.5 | 2-17 | 0 | | | | |
| ST McInerney | 4 | 0 | 15 | 2 | 7.5 | 2-15 | 0 | | | | |
| RD Gittins | 3 | 0 | 24 | 1 | 24 | 1-10 | 0 | | | | |
| TC Wex | 4 | 0 | 31 | 1 | 31 | 1-31 | 0 | | | | |
| MM Hughes | 9 | 0 | 91 | 0 | - | 0-24 | 0 | | | | |
| A Ghuge | 4 | 0 | 26 | 0 | - | 0-26 | 0 | | | | |
| ET Shepherd | 4 | 0 | 29 | 0 | - | 0-29 | 0 | | | | |
| DC Johnson | 4 | 0 | 27 | 0 | - | 0-27 | 0 | | | | |
| S Garg | 3 | 0 | 32 | 0 | - | 0-11 | 0 | | | | |
| YN Perera | 3 | 0 | 38 | 0 | - | 0-38 | 0 | | | | |
| MJ Deen | 2 | 0 | 6 | 0 | - | 0-6 | 0 | | | | |
| BA Ferguson | 2 | 0 | 12 | 0 | - | 0-12 | 0 | | | | |
| LJ Hillier | 2 | 0 | 26 | 0 | - | 0-26 | 0 | | | | |
| RGS Cochrane | 1 | 0 | 14 | 0 | - | 0-14 | 0 | | | | |
| BE Gale | 1 | 0 | 9 | 0 | - | 0-9 | 0 | | | | |
| HP Smalley | 1 | 0 | 16 | 0 | - | 0-16 | 0 | | | | |
| DP Gunatilake | 0.3 | 0 | 3 | 0 | - | 0-3 | 0 | | | | |

UNDER 19 GRADE (Male) – ONE DAY COMPETITION

| North/East Zone | Points | NRR |
|--------------------|--------|--------|
| Northern Suburbs | 23 | 1.486 |
| Toombul | 14 | 0.163 |
| Sandgate-Redcliffe | 12 | 0.298 |
| Sunshine Coast | 11 | -0.082 |
| Wynnum-Manly | 7 | -0.125 |
| Redlands | 2 | -1.646 |

| South/West Zone | Points | NRR |
|--------------------------|--------|--------|
| Valley | 17 | 1.418 |
| University of Queensland | 13 | 0.099 |
| Ipswich | 11 | -0.167 |
| Western Suburbs | 11 | -0.361 |
| Gold Coast | 11 | -0.434 |
| South Brisbane | 6 | -0.823 |

| Premiership: | 1st in South/West Zone. Won Grand Final |
|-----------------|---|
| Matches played: | 5: Won 3, Drawn 1, Lost 1. |

Under 19 Grade Captain's Report: Hugh Weibgen

The 2022/23 Under 19's squad was very excited to try and build on the last years success of winning the premiership against Toombul in the final.

First Grade captain Josh Neill and former winning Under 19's captain Zanden Jeh were the two coaches for the season. Both coaches played a crucial role in the success of the squad being able to connect and communicate with all the players brilliantly.

This season saw many existing and new players come together with one goal, which was to win the premiership. A goal that was reinforced constantly by head coach Neilly, who would start his pre-game speech with "I don't coach on Sundays to lose".

With only 5 games in a season, it was disappointing that the first game of the season against Wests was completely washed out without a ball being bowled, resulting in a draw. However the next few fixtures were very successful for the side, with very convincing wins against South's, Gold Coast and Uni. Notable performances include Callum Galvin 54 (67), Ethan Du Payne's explosive 88 (66), Cooper Mackie's 52 (53) and Archie Ramanathan 5 for 20.

Unfortunately, the last regular fixture didn't go our way and we lost narrowly to Ipswich. Samuel Hadfield (34*) and Charlie Thomas (35) fought hard towards the end of the innings to get the score to a competitive total of 244, however Ipswich were too good chasing down the total 5 wickets down in the last over.

Despite the loss to Ipswich, dominant displays earlier in the season ensured we still had a spot in the Grand Final against Norths.

Finishing second on the ladder meant it was an away day/night game at Norths, which was a new experience for majority of the team. Winning the toss, Norths elected to bat and were off to a promising start of 0/53 before Archie Ramanathan (4 for 27) and Saxon Jeh (2 for 23) broke the shackles, jolting Norths score to 4/105. Another one of our Pommy imports, Samuel Hadfield was instrumental to our success through the middle, with figures of 2/18 off 10 overs. Norths were bowled out for 168, putting us in a great position at the halfway point.

Cooper Mackie was the star of the show in the chase, with a knock of 86* that was a class above the rest and included 8 boundaries and 2 great sixes. This ultimately acted as a catalyst for Valleys reaching the total 1 down off just 30 overs.

It was an awesome day with so many Valleys supporters there to witness the win and celebrate with us afterwards. The Under 19s squad was thrilled to go back-to-back and can't wait to have the opportunity to try and do it all again this upcoming season.

Cheers,

Bert

UNDER 19 GRADE STATISTICS

Under 19 Grade Batting

| Player | Matches | Innings | Not Outs | Best Score | 100s | 50s | Runs | Average |
|---------------|---------|---------|-------------|---------------|------|-----|------|---------|
| HD Weibgen | 3 | 3 | 1 | 137 | 1 | 2 | 284 | 142.00 |
| CP Mackie | 5 | 5 | 1 | 86* | 0 | 2 | 246 | 61.50 |
| EG Du Payne | 4 | 3 | 0 | 88 | 0 | 1 | 127 | 42.33 |
| CJ Nowlan | 5 | 5 | 0 | 43 | 0 | 0 | 100 | 20.00 |
| CJ Galvin | 5 | 4 | 0 | 54 | 0 | 1 | 86 | 21.50 |
| JK Joyce | 4 | 3 | 1 | 30 | 0 | 0 | 71 | 35.50 |
| HF Carroll | 5 | 4 | 1 | 36 | 0 | 0 | 59 | 19.67 |
| SM Hadfield | 5 | 3 | 1 | 34* | 0 | 0 | 49 | 24.50 |
| CW Thomas | 3 | 2 | 0 | 35 | 0 | 0 | 38 | 19.00 |
| CB Willis | 2 | 1 | 0 | 31 | 0 | 0 | 31 | 31.00 |
| JH Welsh | 2 | 2 | 0 | 26 | 0 | 0 | 30 | 15.00 |
| ME Coates | 1 | 1 | 0 | 26 | 0 | 0 | 26 | 26.00 |
| WA Nickelson | 2 | 2 | 0 | 14 | 0 | 0 | 18 | 9.00 |
| S Jeh | 4 | 3 | 3 | 8* | 0 | 0 | 11 | - |
| AA Ramanathan | 4 | 1 | 0 | 3 | 0 | 0 | 3 | 3.00 |
| CA Vidler | 2 | 1 | 1 | 3* | 0 | 0 | 3 | - |
| RJ Harten | 4 | 0 | 0 | 0 | 0 | 0 | 0 | - |

Under 19 Grade Bowling

| | | | | 0 | | | |
|---------------|-------|---------|------|---------|---------|------|---------|
| Player | Overs | Maidens | Runs | Wickets | Average | Best | 5 Wkts. |
| AA Ramanathan | 28 | 2 | 118 | 10 | 11.80 | 5-20 | 1 |
| S Jeh | 27 | 2 | 134 | 7 | 19.14 | 2-16 | 0 |
| CJ Nowlan | 15 | 0 | 77 | 5 | 15.40 | 4-30 | 0 |
| SM Hadfield | 37 | 3 | 157 | 5 | 31.40 | 2-18 | 0 |
| HD Weibgen | 27 | 3 | 129 | 4 | 32.25 | 2-45 | 0 |
| RJ Harten | 23.1 | 0 | 117 | 4 | 29.25 | 2-20 | 0 |
| CJ Galvin | 12 | 1 | 44 | 2 | 22.00 | 2-27 | 0 |
| JH Welsh | 0.5 | 0 | 3 | 2 | 1.50 | 2-3 | 0 |
| CW Thomas | 16 | 2 | 83 | 1 | 83.00 | 1-27 | 0 |
| CA Vidler | 18.1 | 1 | 96 | 1 | 96.00 | 1-43 | 0 |



Cooper Mackie (L) Under 19 Player of the Final with Josh Neill.

UNDER 19 (MALE) ONE DAY COMPETITION FINAL VALLEY v NORTHERN SUBURBS

26 February 2023, Ian Healy Oval, Kedron

| Northern Subur | bs Batting | Runs | Balls | 4 s | 6s |
|----------------|---------------------------------|------|----------|------------|----|
| RD Forrester | b. AA Ramanathan | 63 | 122 | 2 | 0 |
| H Tzannes | c. CJ Nowlan b. AA Ramanathan | 30 | 39 | 3 | 1 |
| T Campbell | b. SM Hadfield | 11 | 35 | 0 | 0 |
| A Procopis | lbw b. S Jeh | 13 | 23 | 2 | 0 |
| O Lunt | b. S Jeh | 3 | 9 | 0 | 0 |
| C Payne | c. AA Ramanathan b. SM Hadfield | 14 | 29 | 2 | 0 |
| J Ryan | b. AA Ramanathan | 3 | 5 | 0 | 0 |
| H Dutton | run out (JK Joyce) | 1 | 7 | 0 | 0 |
| M Bean | c. JK Joyce b. CA Vidler | 6 | 8 | 0 | 0 |
| PW Draheim | b. AA Ramanathan | 13 | 10 | 1 | 0 |
| H Fortescue | not out | 1 | 2 | 0 | 0 |
| B Dowsett | dnb | | | | |
| F McFadyen | dnb | | | | |
| | extras (nb 0, w 7, b 1, lb 2) | 10 | (48.1 ov | ers) | |
| | All out for | 168 | = | | |
| | | | | | |

FOW

1-53 (H Tzannes), 2-75 (T Campbell), 3-98 (A Procopis), 4-105 (O Lunt), 5-126 (C Payne), 6-135 (J Ryan), 7-147 (H Dutton), 8-148 (RD Forrester), 9-164 (M Bean), 10-168 (PW Draheim).

| Valley Bowling | | 0 | M | \mathbf{W} | R | Nb | Wd |
|-----------------|-------------------------------|-----------|----------|--------------|----|----|----|
| CW Thomas | | 5.0 | 0 | 0 | 24 | 0 | 1 |
| CA Vidler | | 9.1 | 1 | 1 | 43 | 0 | 5 |
| S Jeh | | 5.0 | 1 | 2 | 23 | 0 | 1 |
| AA Ramanathan | | 9.1 | 1 | 4 | 27 | 0 | 0 |
| HD Weibgen | | 10.0 | 1 | 0 | 30 | 0 | 0 |
| SM Hadfield | | 10.0 | 2 | 2 | 18 | 0 | 0 |
| Valley Batting | | R | Balls | 4 s | 6s | | |
| CJ Nowlan | b. A Procopis | 3 | 11 | 0 | 0 | | |
| CP Mackie | not out | 86 | 88 | 8 | 2 | | |
| HD Weibgen | not out | 68 | 86 | 5 | 2 | | |
| CW Thomas | dnb | | | | | | |
| S Jeh | dnb | | | | | | |
| CJ Galvin | dnb | | | | | | |
| EG Du Payne | dnb | | | | | | |
| JK Joyce | dnb | | | | | | |
| HF Carroll | dnb | | | | | | |
| CA Vidler | dnb | | | | | | |
| AA Ramanathan | dnb | | | | | | |
| SM Hadfield | dnb | | | | | | |
| | extras (nb 0, w 6, b 4, lb 2) | 12 | | | | | |
| | | 1 for 169 | (30.5 ov | ers) | | | |
| FOW | | | _ | • | | | |
| 1-5 (CI Nowlan) | | | | | | | |

1-5 (CJ Nowlan).

| Northern Suburbs Bowling | O | \mathbf{M} | \mathbf{W} | R | Nb | Wd |
|--------------------------|-----|--------------|--------------|----|----|----|
| M Bean | 5.5 | 0 | 0 | 29 | 0 | 2 |
| A Procopis | 7.0 | 0 | 1 | 33 | 0 | 2 |
| PW Draheim | 4.0 | 0 | 0 | 25 | 0 | 0 |
| T Campbell | 8.1 | 0 | 0 | 47 | 0 | 0 |
| B Dowsett | 1.0 | 0 | 0 | 11 | 0 | 1 |
| H Fortescue | 5.0 | 0 | 0 | 18 | 0 | 1 |

Match Result: Valley won

Toss Won by: Northern Suburbs (elected to bat first)

Captains: HD Weibgen (Valley) & T Campbell (Northern Suburbs)

Umpires: Simon Bussey & Mattheus Wessels

UNDER 17 LORD'S TAVERNERS GRADE

| Team | Points | NRR |
|-------------------------------|--------|--------|
| Western Suburbs | 39 | 0.750 |
| Sunshine Coast | 37 | 0.289 |
| Valley | 34 | 0.526 |
| Gold Coast | 31 | 0.172 |
| Northern Suburbs | 30 | 0.402 |
| Redlands | 29 | -0.264 |
| Sandgate-Redcliffe | 28 | 0.521 |
| South Brisbane | 28 | 0.351 |
| University of Queensland | 28 | 0.295 |
| Toombul | 28 | -0.197 |
| Ipswich | 24 | -0.075 |
| Wynnum-Manly | 22 | -0.081 |
| Wide Bay | 8 | -0.976 |
| Darling Downs & SW Queensland | 8 | -2.028 |

| Premiership: | 3rd |
|--------------|---------------------------------|
| Matches Play | ed: 14: Won 9, Drawn 1, Lost 4. |

U17 Lord's Taverners Captain's Report: Jayden Draper

The 2022 Lord Taverners season was the most enjoyable cricket team to be a part of and was certainly a season that I'll look back on fondly. As the saying goes, "A champion team will always beat a team of champions." Despite coming up short in the Grand Final, the boys were all able to hold their heads up high. We had a young team and weren't considered one of the threats of the competition, yet we were still able to knock off some of the more fancied teams with big name players, which earned us a shot at premiership glory.

Whilst on-field was a great success, off-field was even better. With the pre-season commencing in the coldest parts of winter, the team bought in to the values and goals our teams set, and it was clear that as a team we were willing to go the extra mile to improve and learn more about the game. The culture of the squad was the best I've ever been a part, and whilst we the lads were great cricket players, they were even better people. Every player was treated as an equal and we were all great mates on and off the park, which I believe led to our great on-field success.

The privilege of playing on some of the best first grade grounds is something that we cherished. The support we received from senior members of the cricketing community as well as past, and future Taverners players helped us get over the line in some tight matches and our thanks cannot be said enough.

Thank you to all the ground staff and players who helped make sure the pitches, sight screens, covers and boundary markers were set up. More thanks must go out to all the parents and supporters, for the long drives up to Bundaberg and being there for each and every one of the lads, none of this can be done without you. And a special thanks to Brad, for doing the majority of the scoring through the season (although I think he enjoyed it).

To our coach Derek, assistant coach Gibbo and manager Tony, your expertise and hard work to help the team run effectively and cohesively doesn't go unnoticed. Thank you also to Dave Walker for supporting the lads and having our kits prepped every week, your warm presence and helping hand is well appreciated by all the boys.

Finally, I'd like to thank the entire Taverners squad for an awesome season. Having the opportunity to share the field and represent the club alongside some of my best mates is a privilege in itself. Next season looks to be another highly successful one and hopefully we'll be able to go one step further and win the premiership next time round!

Kind regards,

Jayden Draper



Harry Frost receives the Taverners batting average award from Jack Wildermuth

Under 17 Lord's Taverners Grade Batting – All Matches

| Player | Matches | Innings | Not Outs | Best Score | 100s | 50s | Runs | Average |
|---------------|---------|---------|-------------|---------------|------|-----|------|---------|
| HR Frost | 15 | 15 | 0 | 114 | 1 | 2 | 501 | 33.40 |
| LM Ward | 14 | 14 | 0 | 99 | 0 | 3 | 418 | 29.86 |
| TW Morris | 15 | 14 | 3 | 55 | 0 | 1 | 265 | 24.09 |
| WA Nickelson | 13 | 13 | 4 | 64* | 0 | 1 | 242 | 26.89 |
| JA Brandon | 15 | 13 | 1 | 56 | 0 | 1 | 173 | 14.42 |
| S Jeh | 14 | 10 | 4 | 34* | 0 | 0 | 114 | 19.00 |
| IS Perera | 11 | 9 | 1 | 23 | 0 | 0 | 78 | 9.75 |
| SP Lewis | 15 | 10 | 3 | 26 | 0 | 0 | 74 | 10.57 |
| JS Draper | 10 | 9 | 0 | 38 | 0 | 0 | 61 | 6.78 |
| TR Hallion | 14 | 6 | 0 | 16 | 0 | 0 | 36 | 6.00 |
| DP Gunatilake | 2 | 2 | 2 | 11* | 0 | 0 | 12 | - |
| SG Wallwork | 1 | 1 | 1 | 10* | 0 | 0 | 10 | - |
| YN Perera | 5 | 2 | 1 | 5 | 0 | 0 | 6 | 6.00 |
| A Ghuge | 5 | 2 | 2 | 2* | 0 | 0 | 2 | - |
| HG Harris | 15 | 0 | 0 | 0 | 0 | 0 | 0 | - |
| TL Davies | 13 | 6 | 4 | 0* | 0 | 0 | 0 | 0.00 |
| CR Plackett | 2 | 0 | 0 | 0 | 0 | 0 | 0 | - |
| TJ Challenor | 1 | 0 | 0 | 0 | 0 | 0 | 0 | - |

Under 17 Lord's Taverners Grade Bowling – All Matches

| | | | | | 0 | | |
|--------------|-------|---------|------|---------|---------|------|---------|
| Player | Overs | Maidens | Runs | Wickets | Average | Best | 5 Wkts. |
| S Jeh | 96.5 | 11 | 367 | 23 | 15.96 | 3-20 | 0 |
| HG Harris | 117 | 10 | 415 | 22 | 18.86 | 3-24 | 0 |
| SP Lewis | 100.2 | 9 | 411 | 21 | 19.57 | 4-17 | 0 |
| IS Perera | 81 | 16 | 258 | 11 | 23.45 | 2-12 | 0 |
| TR Hallion | 63 | 8 | 285 | 11 | 25.91 | 3-13 | 0 |
| TL Davies | 57.5 | 3 | 289 | 10 | 28.90 | 2-22 | 0 |
| TW Morris | 49 | 6 | 154 | 5 | 30.80 | 1-9 | 0 |
| CR Plackett | 6 | 0 | 33 | 2 | 16.50 | 1-10 | 0 |
| A Ghuge | 1 | 0 | 8 | 1 | 8.00 | 1-8 | 0 |
| LM Ward | 4 | 0 | 28 | 0 | - | 0-28 | 0 |
| TJ Challenor | 2 | 0 | 11 | 0 | - | 0-11 | 0 |



Saxon Jeh receives the Taverners bowling average award from Jack Wildermuth

OVER 40's (No. 1) GRADE ONE-DAY COMPETITION

| Team | Points | NRR |
|--------------------------|--------|--------|
| Ipswich | 26 | 3.193 |
| University of Queensland | 20 | 1.041 |
| South Brisbane | 19 | 0.403 |
| Sandgate-Redcliffe | 16 | 0.115 |
| Valley [2] | 15 | 1.565 |
| Western Suburbs | 13 | 0.496 |
| Valley [1] | 10 | -1.737 |
| Redlands | 8 | -0.320 |
| Toombul | 4 | 0.000 |

Matches Played: 4: Won 1, Lost 3

Over 40's (No. 1) Grade Batting

| | | CI 70 8 (11 | | | B | | | 1 |
|---------------|---------|-------------|-------------|---------------|------|-----|------|---------|
| Player | Matches | Innings | Not Outs | Best Score | 100s | 50s | Runs | Average |
| MG McFadden | 1 | 1 | 1 | 45* | 0 | 0 | 45 | - |
| DM Khan | 2 | 2 | 0 | 34 | 0 | 0 | 34 | 17.00 |
| MD Banvill | 1 | 1 | 0 | 28 | 0 | 0 | 28 | 28.00 |
| KH Kretschmer | 1 | 1 | 0 | 28 | 0 | 0 | 28 | 28.00 |
| AA Meincke | 2 | 2 | 1 | 18 | 0 | 0 | 28 | 28.00 |
| JS Neville | 1 | 1 | 0 | 20 | 0 | 0 | 20 | 20.00 |
| MG Horswill | 2 | 2 | 0 | 7 | 0 | 0 | 13 | 6.50 |
| WR Hamburger | 1 | 1 | 0 | 12 | 0 | 0 | 12 | 12.00 |
| M Hipworth | 1 | 1 | 0 | 5 | 0 | 0 | 5 | 5.00 |
| CR Willis | 1 | 1 | 0 | 3 | 0 | 0 | 3 | 3.00 |
| B Whitaker | 1 | 1 | 0 | 3 | 0 | 0 | 3 | 3.00 |
| SJ Gode | 2 | 1 | 0 | 2 | 0 | 0 | 2 | 2.00 |
| J Malone | 1 | 1 | 1 | 2* | 0 | 0 | 2 | - |
| M Van Vugt | 1 | 0 | 0 | 0 | 0 | 0 | 0 | - |
| BT Wilson | 1 | 1 | 0 | 0 | 0 | 0 | 0 | 0.00 |
| KJ Coleman | 1 | 0 | 0 | 0 | 0 | 0 | 0 | - |
| MJ Ryan | 1 | 1 | 0 | 0 | 0 | 0 | 0 | 0.00 |
| RD Spain | 1 | 1 | 0 | 0 | 0 | 0 | 0 | 0.00 |
| HJ Swanepoel | 1 | 0 | 0 | 0 | 0 | 0 | 0 | - |

Over 40's (No. 1) Grade Bowling

| Player | Overs | Maidens | Runs | Wickets | Average | Best |
|---------------|-------|---------|------|---------|---------|------|
| CR Willis | 7 | 2 | 22 | 3 | 7.33 | 3-22 |
| SJ Gode | 13 | 1 | 78 | 2 | 39.00 | 1-38 |
| DM Khan | 7 | 0 | 26 | 1 | 26.00 | 1-26 |
| B Whitaker | 1.2 | 0 | 8 | 1 | 8.00 | 1-8 |
| M Van Vugt | 1 | 0 | 12 | 1 | 12.00 | 1-12 |
| BT Wilson | 0.4 | 0 | 5 | 1 | 5.00 | 1-5 |
| KH Kretschmer | 5 | 0 | 25 | 0 | - | 0-25 |
| KJ Coleman | 4.4 | 0 | 27 | 0 | - | 0-27 |
| M Hipworth | 4 | 0 | 35 | 0 | - | 0-35 |
| MD Banvill | 3 | 0 | 29 | 0 | - | 0-29 |
| JS Neville | 2 | 0 | 16 | 0 | - | 0-16 |
| MJ Ryan | 2 | 0 | 29 | 0 | - | 0-29 |
| J Malone | 1 | 0 | 6 | 0 | - | 0-6 |

OVER 40's (No. 2) GRADE ONE-DAY COMPETITION

| Team | Points | NRR |
|--------------------------|--------|--------|
| Ipswich | 26 | 3.193 |
| University of Queensland | 20 | 1.041 |
| South Brisbane | 19 | 0.403 |
| Sandgate-Redcliffe | 16 | 0.115 |
| Valley [2] | 15 | 1.565 |
| Western Suburbs | 13 | 0.496 |
| Valley [1] | 10 | -1.737 |
| Redlands | 8 | -0.320 |
| Toombul | 4 | 0.000 |

| Matches Played: | 4: Won 2, Lost 2 |
|-----------------|------------------|
| | |

Over 40's (No. 2) Captain's Report: Anthony Brown

Not sure how I ended up skipper again but apparently it went to a vote. The result was an unanimous 10-2 vote in favour of me. A big vote of confidence but confusing as we only had 11 players. (I'm sure Lannas voted twice against me).

Game 1 was the local derby against Valley (1). We held them to 7-127 after 35 overs. Lannas got a 4 for and Ando got 3 wickets. We had no trouble chasing them down with Big Kev and Gilly both retiring on 50. First gamer, Cam Proudlove, had to bat in his Grosby loafers after his 15 year old cricket spikes had fallen apart when we fielded.

Game 2 vs Redlands and we provided a poor batting performance on a great wicket and outfield. We could only get to 9-139 after our 35 over allotment, Mitch and Delly being the only ones to get 20 odd. Our bowling innings started poorly, with Ando's calf 'pinging' after 3 overs. A couple of dropped catches, turned down LBW shouts and numerous air balls dropping just short of fielders had many calling for the skipper to 'try something different'. The skipper reminded them that we just needed to 'concentrate on creating some chances'.

The skipper was let down and they passed our score with a couple of overs to go. Nick Thomas was the only bowler to shine with 1-21 off his 7 overs.

Our final game of the season (and maybe forever?) was against Sandgate at Norm McMahon Ashgrove 2. The Sandgate batting lineup boasted several thousand First Grade runs but could only muster 105 against our attack.

Ando was back to his best with 5-21. Lannas and Cartwright also bowled well, picking up a couple of wickets each. Cam Proudlove (27) and Cartwright (37) were the mainstays of our innings, but we still needed Mitch to return from his WHOS duties to finish it off for us. A high quality game with many ex-First Grade players in both teams just managing to top 100 run totals in either innings.

Thanks to everyone who played in the team this year for their unwavering support. Lots of fun.

Bantam



Paul Whybird, Richard Anderson, Luke Feldman and Grant Mitchell celebrate 125 years of VDCC.

OVER 40's (No. 2) GRADE ONE DAY COMPETITION STATISTICS

Over 40's (No. 2) Grade Batting

| Player | Matches | Innings | Not Outs | Best Score | 100s | 50s | Runs | Average |
|---------------|---------|---------|-------------|---------------|------|-----|------|---------|
| OS Gilchrist | 3 | 3 | 1 | 50* | 0 | 1 | 73 | 36.50 |
| GC Brown | 3 | 3 | 1 | 50* | 0 | 1 | 62 | 31.00 |
| GW Mitchell | 3 | 2 | 1 | 26 | 0 | 0 | 41 | 41.00 |
| H Stephens | 1 | 1 | 1 | 37* | 0 | 0 | 37 | - |
| JG Dellit | 3 | 3 | 0 | 23 | 0 | 0 | 36 | 12.00 |
| CA Proudlove | 2 | 2 | 0 | 27 | 0 | 0 | 31 | 15.50 |
| CJ Lanagan | 3 | 2 | 1 | 15* | 0 | 0 | 16 | 16.00 |
| JS Nowlan | 2 | 2 | 0 | 16 | 0 | 0 | 16 | 8.00 |
| KJ Coleman | 1 | 1 | 0 | 12 | 0 | 0 | 12 | 12.00 |
| AJ Brown | 3 | 3 | 1 | 12 | 0 | 0 | 12 | 6.00 |
| DM Khan | 3 | 2 | 0 | 7 | 0 | 0 | 11 | 5.50 |
| CR Willis | 1 | 1 | 0 | 9 | 0 | 0 | 9 | 9.00 |
| RAJ Anderson | 3 | 1 | 1 | 7* | 0 | 0 | 7 | - |
| LJ Hillier | 3 | 2 | 0 | 6 | 0 | 0 | 7 | 3.50 |
| KH Kretschmer | 1 | 1 | 0 | 5 | 0 | 0 | 5 | 5.00 |
| NM Thomas | 1 | 1 | 0 | 4 | 0 | 0 | 4 | 4.00 |
| AA Meincke | 1 | 1 | 0 | 3 | 0 | 0 | 3 | 3.00 |
| MD Banvill | 1 | 1 | 0 | 1 | 0 | 0 | 1 | 1.00 |
| JH Dawes | 1 | 1 | 1 | 0* | 0 | 0 | 0 | - |
| SJ Gode | 1 | 1 | 0 | 0 | 0 | 0 | 0 | 0.00 |
| M Hipworth | 1 | 1 | 1 | 0* | 0 | 0 | 0 | - |
| J Lloyd | 1 | 1 | 0 | 0 | 0 | 0 | 0 | 0.00 |
| JS Neville | 1 | 1 | 1 | 0* | 0 | 0 | 0 | - |
| GA Somerville | 1 | 1 | 0 | 0 | 0 | 0 | 0 | 0.00 |
| B Whitaker | 1 | 1 | 0 | 0 | 0 | 0 | 0 | 0.00 |

Over 40's (No. 2) Grade Bowling

| Player | Overs | Maidens | Runs | Wickets | Average | Best | 5 Wkts. |
|--------------|-------|---------|------|---------|---------|------|---------|
| RAJ Anderson | 11.3 | 2 | 40 | 9 | 4.44 | 5-21 | 1 |
| CJ Lanagan | 21 | 3 | 89 | 6 | 14.83 | 4-31 | 0 |
| H Stephens | 5 | 0 | 25 | 2 | 12.50 | 2-25 | 0 |
| LJ Hillier | 18 | 2 | 85 | 2 | 42.50 | 2-35 | 0 |
| KJ Coleman | 3 | 0 | 13 | 1 | 13.00 | 1-13 | 0 |
| NM Thomas | 7 | 1 | 21 | 1 | 21.00 | 1-21 | 0 |
| JG Dellit | 11.5 | 1 | 46 | 0 | - | 0-16 | 0 |
| AJ Brown | 9 | 1 | 29 | 0 | - | 0-6 | 0 |
| JH Dawes | 7 | 1 | 34 | 0 | - | 0-34 | 0 |
| SJ Gode | 2 | 0 | 7 | 0 | - | 0-7 | 0 |
| MD Banvill | 1.4 | 0 | 13 | 0 | - | 0-13 | 0 |
| CA Proudlove | 1 | 0 | 2 | 0 | - | 0-2 | 0 |
| B Whitaker | 1 | 0 | 4 | 0 | _ | 0-4 | 0 |



SUB DISTRICTS FUTURES LEAGUE

| Team | Points |
|--------------------------|--------|
| Wilston-Norths | 65.20 |
| University of Queensland | 42.40 |
| Western Suburbs | 37.29 |
| Wynnum/Manly | 21.58 |
| Valley White | 19.69 |
| Valley Blue | 12.40 |

| Matches played (White): | 5: Won 1st innings 1, Drawn 1, Lost 1st innings 3. |
|-------------------------|--|
| Matches played (Blue): | 5: Drawn 2, Lost 1st innings 2, Lost outright 1. |

Futures League (Valley White) Grade Batting

| Player | Matches | Innings | Not Outs | Best Score | 100s | 50s | Runs | Average |
|-------------|---------|---------|-------------|---------------|------|-----|------|---------|
| SF Wilcox | 2 | 4 | 1 | 27 | 0 | 0 | 68 | 22.67 |
| HE Jones | 3 | 5 | 0 | 27 | 0 | 0 | 57 | 11.40 |
| GM Philp | 1 | 2 | 1 | 41 | 0 | 0 | 44 | 44.00 |
| A Ghuge | 2 | 3 | 0 | 31 | 0 | 0 | 42 | 14.00 |
| BP Conway | 1 | 2 | 0 | 27 | 0 | 0 | 39 | 19.50 |
| AA Meincke | 3 | 4 | 0 | 16 | 0 | 0 | 37 | 9.25 |
| MJ Garske | 3 | 5 | 0 | 16 | 0 | 0 | 32 | 6.40 |
| ME Wheeley | 3 | 5 | 0 | 13 | 0 | 0 | 32 | 6.40 |
| S Garg | 3 | 5 | 0 | 18 | 0 | 0 | 29 | 5.80 |
| MM Hughes | 1 | 1 | 0 | 22 | 0 | 0 | 22 | 22.00 |
| KB St Hill | 3 | 4 | 3 | 20* | 0 | 0 | 20 | 20.00 |
| JE Watson | 1 | 2 | 0 | 14 | 0 | 0 | 18 | 9.00 |
| MD Cook | 1 | 1 | 0 | 4 | 0 | 0 | 4 | 4.00 |
| HJ Gardiner | 2 | 3 | 1 | 2* | 0 | 0 | 3 | 1.50 |
| KJ Hillier | 1 | 1 | 0 | 2 | 0 | 0 | 2 | 2.00 |
| RJ Gandhi | 2 | 3 | 1 | 1 | 0 | 0 | 1 | 0.50 |
| RA Jones | 1 | 2 | 0 | 1 | 0 | 0 | 1 | 0.50 |
| YN Perera | 1 | 1 | 0 | 1 | 0 | 0 | 1 | 1.00 |

Futures League (Valley White) Grade Bowling

| ratares Beagae (vane) vinte) Grade Bowing | | | | | | |
|---|-------|---------|------|---------|---------|------|
| Player | Overs | Maidens | Runs | Wickets | Average | Best |
| GM Philp | 14.5 | 3 | 39 | 5 | 7.80 | 4-25 |
| SF Wilcox | 18 | 5 | 41 | 4 | 10.25 | 2-7 |
| KB St Hill | 25 | 2 | 92 | 4 | 23.00 | 2-28 |
| HE Jones | 20.4 | 4 | 79 | 3 | 26.33 | 3-21 |
| RJ Gandhi | 22.5 | 6 | 67 | 3 | 22.33 | 3-20 |
| A Ghuge | 18 | 3 | 84 | 2 | 42.00 | 1-18 |
| MJ Garske | 4 | 0 | 19 | 1 | 19.00 | 1-19 |
| S Garg | 6 | 0 | 59 | 1 | 59.00 | 1-19 |
| MM Hughes | 6 | 4 | 6 | 1 | 6.00 | 1-6 |
| JE Watson | 10 | 2 | 29 | 1 | 29.00 | 1-12 |
| HJ Gardiner | 17 | 2 | 52 | 1 | 52.00 | 1-29 |
| RA Jones | 1 | 0 | 2 | 1 | 2.00 | 1-2 |
| YN Perera | 5 | 2 | 13 | 1 | 13.00 | 1-13 |
| KJ Hillier | 5 | 0 | 11 | 0 | - | 0-11 |

Futures League (Valley Blue) Grade Batting

| | Futures League (Valley Blue) Grade Batting | | | | | | | |
|--------------|--|---------|-------------|---------------|------|-----|------|---------|
| Player | Matches | Innings | Not Outs | Best Score | 100s | 50s | Runs | Average |
| BC Polich | 1 | 2 | 1 | 91* | 0 | 1 | 91 | 91.00 |
| HW Mercer | 3 | 2 | 0 | 57 | 0 | 1 | 60 | 30.00 |
| SG Wallwork | 2 | 2 | 0 | 46 | 0 | 0 | 47 | 23.50 |
| HT Marshall | 1 | 1 | 0 | 42 | 0 | 0 | 42 | 42.00 |
| KJ Hillier | 2 | 3 | 0 | 40 | 0 | 0 | 41 | 13.67 |
| JAC Ikin | 1 | 1 | 1 | 34* | 0 | 0 | 34 | - |
| NA Scott | 1 | 1 | 1 | 33* | 0 | 0 | 33 | - |
| A Kerr | 1 | 2 | 0 | 31 | 0 | 0 | 32 | 16.00 |
| DM Khan | 2 | 2 | 1 | 16 | 0 | 0 | 30 | 30.00 |
| BT Wilson | 2 | 2 | 1 | 18 | 0 | 0 | 28 | 28.00 |
| CJ McPhee | 1 | 1 | 0 | 23 | 0 | 0 | 23 | 23.00 |
| R Royce | 2 | 2 | 0 | 10 | 0 | 0 | 19 | 9.50 |
| S Garg | 1 | 2 | 0 | 6 | 0 | 0 | 11 | 5.50 |
| TC Tinetti | 2 | 3 | 0 | 7 | 0 | 0 | 10 | 3.33 |
| LJ Hillier | 2 | 2 | 1 | 6* | 0 | 0 | 9 | 9.00 |
| M Van Vugt | 2 | 2 | 1 | 9* | 0 | 0 | 9 | 9.00 |
| CD Atchison | 3 | 3 | 0 | 4 | 0 | 0 | 7 | 2.33 |
| DC Johnson | 2 | 2 | 0 | 5 | 0 | 0 | 5 | 2.50 |
| AL Spence | 1 | 1 | 0 | 4 | 0 | 0 | 4 | 4.00 |
| HR Willis | 1 | 1 | 0 | 4 | 0 | 0 | 4 | 4.00 |
| HJ Gardiner | 2 | 2 | 0 | 2 | 0 | 0 | 3 | 1.50 |
| JJD Pope | 2 | 1 | 0 | 3 | 0 | 0 | 3 | 3.00 |
| BP Conway | 2 | 1 | 0 | 2 | 0 | 0 | 2 | 2.00 |
| SJ Gittins | 2 | 2 | 1 | 1* | 0 | 0 | 1 | 1.00 |
| PJ Lovell | 1 | 2 | 0 | 0 | 0 | 0 | 0 | 0.00 |
| KB St Hill | 1 | 0 | 0 | 0 | 0 | 0 | 0 | - |
| JJ Cook | 3 | 0 | 0 | 0 | 0 | 0 | 0 | - |
| R Khan | 2 | 0 | 0 | 0 | 0 | 0 | 0 | - |
| SM Millott | 1 | 1 | 0 | 0 | 0 | 0 | 0 | 0.00 |
| CR Plackett | 1 | 0 | 0 | 0 | 0 | 0 | 0 | - |
| HP Burke | 1 | 0 | 0 | 0 | 0 | 0 | 0 | - |
| A Ghuge | 2 | 1 | 0 | 0 | 0 | 0 | 0 | 0.00 |
| BC Johnson | 1 | 1 | 1 | 0* | 0 | 0 | 0 | - |
| MJ McPhee | 1 | 1 | 0 | 0 | 0 | 0 | 0 | 0.00 |
| BL Polich | 1 | 1 | 0 | 0 | 0 | 0 | 0 | 0.00 |
| HJ Swanepoel | 2 | 2 | 1 | 0* | 0 | 0 | 0 | 0.00 |
| SF Wilcox | 1 | 1 | 0 | 0 | 0 | 0 | 0 | 0.00 |

Futures League (Valley Blue) Grade Bowling

| Player | Overs | Maidens | Runs | Wickets | Average | Best |
|-------------|-------|---------|------|---------|---------|------|
| LJ Hillier | 6 | 2 | 10 | 5 | 2.00 | 4-4 |
| PJ Lovell | 16 | 3 | 43 | 4 | 10.75 | 4-43 |
| HW Mercer | 26 | 0 | 116 | 3 | 38.67 | 3-39 |
| M Van Vugt | 5 | 0 | 19 | 3 | 6.33 | 3-19 |
| HJ Gardiner | 12.1 | 3 | 44 | 3 | 14.67 | 2-8 |
| KB St Hill | 11 | 1 | 34 | 3 | 11.33 | 2-25 |
| CD Atchison | 15 | 0 | 84 | 2 | 42.00 | 2-6 |
| DC Johnson | 21 | 2 | 101 | 2 | 50.50 | 1-15 |
| SJ Gittins | 9 | 0 | 47 | 2 | 23.50 | 1-12 |
| JJ Cook | 6 | 0 | 19 | 2 | 9.50 | 2-19 |
| CJ McPhee | 2 | 0 | 12 | 1 | 12.00 | 1-12 |
| R Royce | 8 | 0 | 37 | 1 | 37.00 | 1-19 |
| TC Tinetti | 18 | 0 | 82 | 1 | 82.00 | 1-48 |
| JJD Pope | 5 | 0 | 46 | 1 | 46.00 | 1-46 |
| R Khan | 5 | 0 | 18 | 1 | 18.00 | 1-18 |
| SM Millott | 7 | 2 | 21 | 1 | 21.00 | 1-21 |
| CR Plackett | 5 | 2 | 4 | 1 | 4.00 | 1-4 |
| BC Polich | 5 | 0 | 5 | 0 | - | 0-5 |
| KJ Hillier | 10 | 1 | 44 | 0 | - | 0-44 |
| HR Willis | 6 | 0 | 17 | 0 | - | 0-17 |
| A Ghuge | 6 | 0 | 27 | 0 | - | 0-5 |
| SF Wilcox | 6 | 2 | 11 | 0 | - | 0-11 |
| A Kerr | 5 | 0 | 28 | 0 | - | 0-28 |
| NA Scott | 4 | 0 | 17 | 0 | - | 0-17 |
| S Garg | 3 | 0 | 31 | 0 | - | 0-31 |

WOMEN'S FIRST GRADE - The Katherine Raymont Shield

Twenty 20 Competition Statistics

| I wenty 20 comp | 1 wenty 20 competition statistics | | | | | |
|--------------------------|-----------------------------------|--------|--|--|--|--|
| Team | Points | NRR | | | | |
| Valley | 25 | 1.980 | | | | |
| University of Queensland | 19 | 1.100 | | | | |
| Sunshine Coast | 19 | 0.686 | | | | |
| Sandgate-Redcliffe | 17 | 0.744 | | | | |
| Wynnum-Manly | 13 | -0.042 | | | | |
| Western Suburbs | 11 | -0.481 | | | | |
| Gold Coast | 5 | -2.485 | | | | |
| Ipswich | 3 | -1.690 | | | | |

| Premiership: | 1st. Lost Grand Final |
|-----------------|-----------------------|
| Matches Played: | 14: Won 11, Drawn 3 |

One-Day Competition Statistics

| Team | Points | NRR |
|--------------------------|--------|--------|
| Sunshine Coast | 58 | 1.721 |
| University of Queensland | 56 | 1.287 |
| Valley | 45 | 1.091 |
| Western Suburbs | 40 | 0.046 |
| Sandgate-Redcliffe | 32 | -0.266 |
| Gold Coast | 23 | -0.969 |
| Wynnum-Manly | 18 | -0.551 |
| Ipswich | 10 | -2.260 |

| Premiership: | 3rd. Lost Semi Final |
|-----------------|-----------------------------|
| Matches Played: | 14: Won 8, Drawn 2, Lost 4. |

Women's First Grade Captain's Report: Kira Holmes

The 2022/2023 season was one for the ages, with the side continuing on with the momentum built in the previous season. The Katherine Raymont competition kicked off with a couple of one-day matches, which saw player belief and team performances shine through to secure our team's first points.

We then headed into the T20 Max competition and our undefeated start to the season continued, with some dominant wins and performances, including Mikayla Hinkley's 6 for 2 off just 2 overs against Wynnum-Manly. Another notable mention was our comprehensive win over Western Suburbs, in which we dismissed them for just 27 runs thanks to a spectacular bowling spell by Sianna Ginger (4 for 4) and Eleanor Swanepoel (3 for 13).

The determination of the side and consistent team efforts during games saw us go through the T20 competition round games undefeated. Sadly the winning streak had to come to an end, with that unfortunately occurring in the final, with a heartbreaking loss to University of Queensland. Whilst it wasn't our day, I would like to thank everyone who came out to support the team. It was fantastic to see so many Valleys supporters in attendance.

Our one-day campaign recommenced with convincing victories leading up to the Christmas break, including the women's highest every successful run chase of 5 for 271 in just the 44th over against eventual winners of the competition Sunshine Coast.

The Christmas break didn't slow the team down, with scores of over 300 on 2 occasions in the back end of the season. Mikayla Hinkley's (154 off 149) and Sianna Ginger's (93* off 105) third wicket partnership of 237, lead the way against Gold Coast, guiding us to a score of 308. Georgia Prestwidge, then showed her class with the ball taking 6 for 32 to ensure we secured the victory.

A few weeks later the team was at it again, posting a score of 3 for 368 off just 50 overs against Ipswich, in what was a shared effort by our batters.

Lucy Bourke's 91 did however, set the tone and ensured the team got off to a great start in the game, before Georgia Prestwidge finished it off with the ball taking 5 for 17.

Unfortunately, in the second half of the season a couple of losses were sprinkled into the mix and we were 3rd going into the finals. The rain forecast wasn't on our side in the week leading up to the semi against University, however we were ready to turn the tables after our loss to them in the T20 final earlier in the year. Fortunately the rain held off and play was able to begin. Lucy Bourke led the charge with 93, making it back to back 90s for her and we posted a total over 220 on a slow outfield. Sadly, the rain didn't stay away and during lunch rain set in. Nothing we could do and the game was abandoned; ending our season.

It is great to see hard work pay off and players earning their First Grade caps. This season Ella Anderson, Tasmin Ghandi, Billie Ryan, Elise O'Kane and Lauren Taylor made their debuts in the one-day format and received their caps. Congratulations also to Elizabeth Choo for her T20 Max debut.

Some significant milestones occurred throughout the season, with Christina Coulson becoming the club's leading women's wicket taker and Leteysha Randall playing her 100th First Grade game for Valleys. An admirable achievement from long term players and contributors who are at the forefront of shaping this women's side.

Finally, an enormous thank you to all the coaches who have helped the women's side throughout the season. Special thanks must go to Leteysha Randall for her continued dedication to the women's programs and the countless hours she puts in each and every week. The Valleys Women's side is creating something special at the moment and it is thanks to the hard work of TJ, Colin and everyone else involved in the women's programs.

With that I hope you all have a wonderful off-season and I will see you all soon in the 2023/2024 season!

Kira Holmes

WOMEN'S FIRST GRADE COMPETITION STATISTICS

Women's First Grade Batting – All Matches

| Player | Matches | Innings | Not Outs | Best Score | 100s | 50s | Runs | Average |
|---------------|---------|---------|-------------|---------------|------|-----|------|---------|
| KJ Holmes | 27 | 26 | 1 | 139 | 2 | 3 | 865 | 34.60 |
| MC Hinkley | 17 | 16 | 3 | 154 | 1 | 6 | 674 | 51.85 |
| SU Ginger | 21 | 19 | 7 | 93* | 0 | 3 | 462 | 38.50 |
| LBK Bourke | 17 | 15 | 1 | 93 | 0 | 3 | 393 | 28.07 |
| HR Hogan | 23 | 20 | 7 | 54* | 0 | 1 | 358 | 27.54 |
| GK Prestwidge | 10 | 9 | 1 | 49 | 0 | 0 | 215 | 26.88 |
| LK Taylor | 11 | 10 | 0 | 43 | 0 | 0 | 159 | 15.90 |
| CR Coulson | 23 | 14 | 5 | 34 | 0 | 0 | 141 | 15.67 |
| AL Harris | 21 | 13 | 3 | 26* | 0 | 0 | 103 | 10.30 |
| LK Muller | 6 | 4 | 1 | 30* | 0 | 0 | 66 | 22.00 |
| EJ Swanepoel | 22 | 10 | 6 | 38* | 0 | 0 | 65 | 16.25 |
| SR Naidu | 7 | 4 | 2 | 29 | 0 | 0 | 63 | 31.50 |
| EG Harvey | 19 | 13 | 2 | 25* | 0 | 0 | 49 | 4.45 |
| EG Colen | 8 | 7 | 1 | 11* | 0 | 0 | 40 | 6.67 |
| LJ Randall | 13 | 2 | 0 | 30 | 0 | 0 | 31 | 15.50 |
| MM McCartney | 15 | 9 | 2 | 11 | 0 | 0 | 22 | 3.14 |
| EC Anderson | 18 | 5 | 2 | 7 | 0 | 0 | 13 | 4.33 |
| KG Wood | 1 | 1 | 0 | 13 | 0 | 0 | 13 | 13.00 |
| ED O'Kane | 9 | 2 | 1 | 6* | 0 | 0 | 6 | 6.00 |
| AE Maxwell | 4 | 1 | 0 | 5 | 0 | 0 | 5 | 5.00 |
| BH Ryan | 5 | 1 | 1 | 2* | 0 | 0 | 2 | - |
| JE Spilsbury | 3 | 2 | 1 | 1* | 0 | 0 | 1 | 1.00 |
| TJ Gandhi | 4 | 0 | 0 | 0 | 0 | 0 | 0 | - |
| SB Bhandarker | 2 | 0 | 0 | 0 | 0 | 0 | 0 | - |
| EFY Choo | 1 | 0 | 0 | 0 | 0 | 0 | 0 | - |

Women's First Grade Bowling – All Matches

| Player | Overs | Maidens | Runs | Wickets | Average | Best | 5 Wkts. |
|---------------|-------|---------|------|---------|---------|------|---------|
| SU Ginger | 100.1 | 4 | 350 | 36 | 9.72 | 4-4 | 0 |
| CR Coulson | 132.1 | 16 | 431 | 35 | 12.31 | 4-9 | 0 |
| EJ Swanepoel | 101.4 | 12 | 396 | 25 | 15.84 | 3-9 | 0 |
| GK Prestwidge | 77 | 11 | 294 | 22 | 13.36 | 6-32 | 2 |
| MM McCartney | 72 | 6 | 289 | 14 | 20.64 | 3-14 | 0 |
| MC Hinkley | 43.5 | 2 | 197 | 12 | 16.42 | 6-2 | 1 |
| EC Anderson | 34.3 | 2 | 228 | 9 | 25.33 | 2-4 | 0 |
| AL Harris | 53 | 2 | 279 | 7 | 39.86 | 2-16 | 0 |
| SR Naidu | 39.5 | 5 | 144 | 6 | 24.00 | 2-17 | 0 |
| BH Ryan | 18 | 0 | 82 | 6 | 13.67 | 4-19 | 0 |
| LJ Randall | 12.3 | 0 | 65 | 5 | 13.00 | 2-7 | 0 |
| AE Maxwell | 13 | 1 | 69 | 5 | 13.80 | 2-14 | 0 |
| LK Muller | 14 | 2 | 59 | 2 | 29.50 | 1-7 | 0 |
| ED O'Kane | 3.5 | 0 | 10 | 2 | 5.00 | 2-5 | 0 |
| EG Harvey | 19 | 0 | 120 | 1 | 120.00 | 1-35 | 0 |
| JE Spilsbury | 13 | 0 | 47 | 0 | - | 0-5 | 0 |
| LBK Bourke | 3 | 0 | 26 | 0 | - | 0-6 | 0 |

WOMEN'S SECOND GRADE - The Jodie Purves Shield

Twenty 20 Competition Statistics

| I wenty 20 comp | 2001011 20 | occio ci co |
|--------------------------|------------|-------------|
| Team | Points | NRR |
| Wynnum-Manly | 18 | 2.074 |
| University of Queensland | 16 | 1.496 |
| South Brisbane | 15 | 1.960 |
| Western Suburbs | 13 | 1.495 |
| Valley | 11 | 0.244 |
| Sunshine Coast | 10 | 0.210 |
| Sandgate-Redcliffe | 8 | -1.400 |
| Northern Suburbs | 8 | -0.830 |
| Ipswich | 7 | -0.474 |
| Gold Coast | 4 | -4.615 |

| Premiership: | 5th |
|-----------------|----------------------------|
| Matches Played: | 9: Won 3, Drawn 3, Lost 3. |

One-Day Competition Statistics

| one buy compension statistics | | | | | | |
|-------------------------------|--------|--------|--|--|--|--|
| Team | Points | NRR | | | | |
| Western Suburbs | 53 | 1.656 | | | | |
| South Brisbane | 46 | 1.264 | | | | |
| University of Queensland | 40 | 0.428 | | | | |
| Wynnum-Manly | 37 | 0.592 | | | | |
| Northern Suburbs | 37 | -0.015 | | | | |
| Ipswich | 36 | 0.821 | | | | |
| Valley | 29 | -0.110 | | | | |
| Sunshine Coast | 14 | -1.038 | | | | |
| Sandgate-Redcliffe | 9 | -1.167 | | | | |
| Gold Coast | 5 | -2.149 | | | | |

| Premiership: | 7th |
|-----------------|-----------------------------|
| Matches Played: | 12: Won 5, Drawn 1, Lost 6. |

Women's Second Grade Captain's Report: Eden Colen

After making the semi-finals in the 2021/22 season, the Valleys 2nd Grade ladies were aiming to continue these good results in the 2022/23 season. With a competitive team of experienced and young players alike, the ladies put on some incredible individual and team performances throughout the season.

As the season got underway with the T20 competition, Valleys had some impressive wins over Northen Suburbs and Gold Coast in rounds 1 and 2. Round 3 saw a narrow loss to UQ with a few byes and washed out games following. With a good win over Ipswich, the ladies began to gel as a team and it was great to see the younger players stepping up in the team environment. Some mixed results followed for the 2nd Grade ladies and they narrowly missed out on making the semi-finals in the T20 competition. Finishing 5th overall in the T20 competition, the ladies were eager to put on a good performance in the one-day competition.

After losing to Northern Suburbs in the first one-day round, the ladies came back stronger with two convincing wins over Wynnum and Gold Coast, with Elise O'Kane scoring 52 not out against Gold Coast and Lauren Taylor scoring 93 not out against Wynnum. Continuing the winning streak, the ladies defeated Sandgate, however lost to Souths and UQ in the following games, with an impressive 54 from Kylie White against Souths. Round 20 saw a remarkable 6 wicket haul for Billie Ryan against Sunshine Coast.

In round 22 the ladies put on an amazing effort against Wynnum, only losing by one run in the last over. The season ended with a couple of narrow losses and the $2^{\rm nd}$ Grade ladies finished $7^{\rm th}$ overall in the one day competition.

Throughout the season, the squad grew to become a close-knit group who worked hard and showed great determination against tough opponents. With a mixture of some older, more experienced players in the group, and younger girls still developing their skills, the team environment had a great collaborative and supportive atmosphere.

Standout performances were made all season, but special mention to Lauren Taylor, Elizabeth Choo, Kylie White and Elise O'Kane who all shone with the bat this season. Consistently opening the bowling, Billie Ryan and Finley Hoger stood out with their impressive wicket-taking performances. The season saw Billie Ryan, Tasmin Gandhi, Lauren Taylor and Elizabeth Choo make their First Grade debuts.

A massive thankyou goes out to the Women's Committee, Colin Wade, Leteysha Randall, Christie Lewis and Peter Ryan for all the help and support they put into the 2nd Grade ladies throughout the season. The Valleys 2nd Grade ladies will aim high for the 2023/24 season and will continue to build a competitive and supportive environment for all players.

Eden Colen

WOMEN'S SECOND GRADE COMPETITION STATISTICS

Women's Second Grade Batting - All Matches

| Player | Matches | Innings | Not Outs | Best Score | 100s | 50s | Runs | Average |
|------------------|---------|---------|-------------|---------------|------|-----|------|---------|
| EG Colen | 14 | 13 | 4 | 47* | 0 | 0 | 235 | 26.11 |
| KA White | 7 | 7 | 1 | 71 | 0 | 2 | 216 | 36.00 |
| LK Taylor | 9 | 7 | 1 | 93* | 0 | 1 | 152 | 25.33 |
| EFY Choo | 15 | 14 | 3 | 26* | 0 | 0 | 126 | 11.45 |
| ED O'Kane | 9 | 7 | 2 | 52* | 0 | 1 | 99 | 19.80 |
| HH Paranavithana | 17 | 6 | 2 | 19 | 0 | 0 | 67 | 16.75 |
| EG Harvey | 3 | 2 | 0 | 45 | 0 | 0 | 62 | 31.00 |
| FP Hoger | 16 | 9 | 2 | 23 | 0 | 0 | 60 | 8.57 |
| TJ Gandhi | 12 | 7 | 1 | 20 | 0 | 0 | 52 | 8.67 |
| AG Childs | 3 | 3 | 1 | 38* | 0 | 0 | 52 | 26.00 |
| KS Benzie | 11 | 8 | 1 | 17* | 0 | 0 | 43 | 6.14 |
| CA Serisier | 9 | 6 | 1 | 15 | 0 | 0 | 40 | 8.00 |
| CL Dale | 4 | 4 | 2 | 25 | 0 | 0 | 37 | 18.50 |
| EJ Swanepoel | 4 | 2 | 0 | 21 | 0 | 0 | 27 | 13.50 |
| CN Lewis | 4 | 3 | 0 | 15 | 0 | 0 | 27 | 9.00 |
| JE Spilsbury | 5 | 4 | 1 | 21 | 0 | 0 | 26 | 8.67 |
| MA Doohan | 13 | 9 | 0 | 12 | 0 | 0 | 20 | 2.22 |
| BA Lyons | 2 | 1 | 0 | 19 | 0 | 0 | 19 | 19.00 |
| AL Tinetti | 10 | 7 | 2 | 12 | 0 | 0 | 15 | 3.00 |
| EC Anderson | 1 | 1 | 0 | 13 | 0 | 0 | 13 | 13.00 |
| MR Armstrong | 2 | 1 | 1 | 12* | 0 | 0 | 12 | - |
| BH Ryan | 12 | 6 | 2 | 4* | 0 | 0 | 6 | 1.50 |
| SB Bhandarker | 3 | 2 | 1 | 1* | 0 | 0 | 1 | 1.00 |
| SR Mitchell | 2 | 1 | 1 | 0* | 0 | 0 | 0 | - |
| AE Barker | 2 | 1 | 0 | 0 | 0 | 0 | 0 | 0.00 |
| BM Larkin | 2 | 0 | 0 | 0 | 0 | 0 | 0 | - |
| MR Roantree | 3 | 2 | 0 | 0 | 0 | 0 | 0 | 0.00 |
| JG Jones | 1 | 1 | 0 | 0 | 0 | 0 | 0 | 0.00 |

Women's Second Grade Bowling - All Matches

| Player | Overs | Maidens | Runs | Wickets | Average | Best | 5 Wkts. |
|------------------|-------|---------|------|---------|---------|------|---------|
| FP Hoger | 77.3 | 10 | 228 | 21 | 10.86 | 4-12 | 0 |
| BH Ryan | 57.3 | 9 | 189 | 19 | 9.95 | 6-21 | 1 |
| HH Paranavithana | 50 | 7 | 230 | 16 | 14.38 | 3-9 | 0 |
| KS Benzie | 42.3 | 2 | 148 | 8 | 18.50 | 2-7 | 0 |
| AL Tinetti | 29.4 | 2 | 123 | 8 | 15.38 | 3-18 | 0 |
| TJ Gandhi | 35.1 | 2 | 126 | 7 | 18.00 | 2-10 | 0 |
| CA Serisier | 32.1 | 3 | 169 | 5 | 33.80 | 2-18 | 0 |
| EJ Swanepoel | 16 | 4 | 35 | 5 | 7.00 | 3-9 | 0 |
| EFY Choo | 26 | 1 | 129 | 4 | 32.25 | 1-5 | 0 |
| JE Spilsbury | 25 | 3 | 108 | 4 | 27.00 | 1-6 | 0 |
| SR Mitchell | 5.1 | 0 | 32 | 3 | 10.67 | 2-23 | 0 |
| ED O'Kane | 12 | 1 | 70 | 2 | 35.00 | 1-4 | 0 |
| MA Doohan | 8.4 | 0 | 38 | 2 | 19.00 | 1-6 | 0 |
| CL Dale | 9 | 3 | 15 | 1 | 15.00 | 1-10 | 0 |
| EC Anderson | 6 | 2 | 9 | 1 | 9.00 | 1-9 | 0 |
| MR Armstrong | 7 | 0 | 49 | 1 | 49.00 | 1-19 | 0 |
| AE Barker | 1.1 | 0 | 10 | 1 | 10.00 | 1-0 | 0 |
| BM Larkin | 6 | 0 | 35 | 1 | 35.00 | 1-10 | 0 |
| MR Roantree | 4.4 | 0 | 25 | 1 | 25.00 | 1-18 | 0 |
| EG Harvey | 6 | 1 | 24 | 0 | - | 0-2 | 0 |
| SB Bhandarker | 2 | 0 | 13 | 0 | - | 0-13 | 0 |
| KA White | 1 | 0 | 1 | 0 | - | 0-1 | 0 |
| JG Jones | 1 | 0 | 6 | 0 | - | 0-6 | 0 |
| EG Colen | 0.2 | 0 | 4 | 0 | - | 0-4 | 0 |

UNDER 19 GRADE (Female) - Kirby Short Cup T20

| Team | Points | NRR |
|---------------------------------|--------|--------|
| University of Queensland | 10 | 2.340 |
| Wynnum-Manly | 8 | 0.994 |
| Western Suburbs | 8 | 0.768 |
| Sandgate-Redcliffe | 8 | 0.434 |
| Ipswich | 7 | 0.249 |
| Valley | 6 | 0.267 |
| South Brisbane/Northern Suburbs | 2 | -4.032 |

| Premiership: | 6th |
|-----------------|----------------------------|
| Matches Played: | 6: Won 2, Drawn 1, Lost 3. |

Kirby Short Cup Report: Holly Hogan

The Valleys girls enjoyed a short, although competitive season in the second year of the U19 Kirby Short Cup.

Playing just four games, our girls defeated South Brisbane/North Suburbs in Round 1 and University of Queensland in Round 5.

Regardless of the results of each game, the enthusiasm and eagerness of the players were never in question.

Notable individual performances from Ella Harvey and Lauren Taylor with the bat, as well as Finley Hoger and Billie Ryan with the ball, demonstrated the depth of experience and skill within the team.

The development of younger players throughout the season was also evident and guarantees a promising future for the Valleys girls in the U19 female competition. Thank you to TJ, Pete, and Christie for your unwavering support and commitment this year.

Holly

Under 19 (Female) Competition Batting

| Under 19 (Female) Competition Datting | | | | | | | | |
|---------------------------------------|---------|---------|-------------|---------------|------|-----|------|---------|
| Player | Matches | Innings | Not Outs | Best Score | 100s | 50s | Runs | Average |
| EG Harvey | 3 | 3 | 2 | 67* | 0 | 1 | 91 | 91.00 |
| LK Taylor | 3 | 3 | 1 | 42* | 0 | 0 | 60 | 30.00 |
| HR Hogan | 2 | 2 | 1 | 34* | 0 | 0 | 43 | 43.00 |
| ED O'Kane | 3 | 3 | 1 | 18* | 0 | 0 | 27 | 13.50 |
| MM McCartney | 1 | 1 | 0 | 22 | 0 | 0 | 22 | 22.00 |
| EG Colen | 1 | 1 | 0 | 19 | 0 | 0 | 19 | 19.00 |
| JE Spilsbury | 1 | 1 | 0 | 14 | 0 | 0 | 14 | 14.00 |
| FP Hoger | 3 | 1 | 1 | 10* | 0 | 0 | 10 | - |
| BH Ryan | 3 | 0 | 0 | 0 | 0 | 0 | 0 | - |
| EFY Choo | 2 | 0 | 0 | 0 | 0 | 0 | 0 | - |
| HH Paranavithana | 2 | 0 | 0 | 0 | 0 | 0 | 0 | - |
| EC Anderson | 1 | 0 | 0 | 0 | 0 | 0 | 0 | - |
| MR Armstrong | 1 | 0 | 0 | 0 | 0 | 0 | 0 | - |
| TJ Gandhi | 1 | 0 | 0 | 0 | 0 | 0 | 0 | - |
| SR Mitchell | 1 | 0 | 0 | 0 | 0 | 0 | 0 | - |

Under 19 (Female) Competition Bowling

| Chaci 15 (Female) Competition Bowing | | | | | | | |
|--------------------------------------|-------|---------|------|---------|---------|------|---------|
| Player | Overs | Maidens | Runs | Wickets | Average | Best | 5 Wkts. |
| FP Hoger | 9 | 1 | 41 | 4 | 10.25 | 2-10 | 0 |
| BH Ryan | 8.4 | 0 | 61 | 4 | 15.25 | 2-9 | 0 |
| EFY Choo | 7 | 0 | 44 | 2 | 22.00 | 2-19 | 0 |
| EG Harvey | 5 | 0 | 25 | 1 | 25.00 | 1-19 | 0 |
| ED O'Kane | 2 | 0 | 13 | 1 | 13.00 | 1-13 | 0 |
| EC Anderson | 1 | 0 | 4 | 1 | 4.00 | 1-4 | 0 |
| JE Spilsbury | 4 | 0 | 20 | 0 | - | 0-20 | 0 |
| HH Paranavithana | 4 | 0 | 29 | 0 | - | 0-13 | 0 |
| MM McCartney | 2 | 0 | 17 | 0 | - | 0-17 | 0 |
| TJ Gandhi | 2 | 0 | 21 | 0 | - | 0-21 | 0 |
| MR Armstrong | 1 | 0 | 13 | 0 | - | 0-13 | 0 |
| SR Mitchell | 1 | 0 | 9 | 0 | - | 0-9 | 0 |

YOUTH GIRLS COMPETITION - The Paul Pink Shield

| Team | Points | NRR |
|--------------------------|--------|---------|
| Western Suburbs | 12 | 5.5793 |
| Ipswich | 9 | 1.3748 |
| Wynnum-Manly | 8 | 1.6994 |
| Sandgate-Redcliffe | 8 | -0.2661 |
| Gold Coast | 6 | 0.0324 |
| Northern Suburbs | 5 | -0.9504 |
| South Brisbane | 4 | -0.956 |
| Valley | 4 | -1.0413 |
| Sunshine Coast | 4 | -1.7501 |
| University of Queensland | 0 | -3.7338 |
| Western Suburbs | 12 | 5.5793 |

| Premiership: | 8th |
|-----------------|-------------------|
| Matches Played: | 6: Won 2, Lost 4. |

Paul Pink Shield Report: Jordan Spilsbury

During the 2022/23 Paul Pink Shield campaign, the Valleys squad showed heart and determination in their cricket, working exceptionally as a team.

Prior to the season, there was a lot of positivity surrounding this competition as we had a large number of girls trying out for the Paul Pink squad, some as young as 11. Many of our players returning from the previous year allowed us to keep a close knit group while also welcoming some friendly new faces.

The Valleys girls started off their season strong with a tight win over Gold Coast, with special mention to Minnie Vickery, who was playing in her first ever Paul Pink game and took 2/7 off 2 overs to come away with the best bowling figures of the game.

Through the season, the Paul Pink girls continued to show their Diehard Spirit in a number of close games. Unfortunately, in the final game against Sandgate Redcliffe the girls fought until the last over to just fall short of making finals.

This season has allowed a number of our Paul Pink players to attend Women's grade training, with a number of them making their debut in Women's $2^{\rm nd}$ Grade. One of the most important things to take away from this season is the step that our young Valleys Women are making in their cricketing journey.

A special thank you is extended to the Valleys Women's Committee, Christie Lewis, Abby Harris, and Phil Tinetti who showed extra support and help in training and games throughout the season.

Jordan Spilsbury

Youth Girls Competition Batting

| Player | Matches | Innings | Not Outs | Best Score | 100s | 50s | Runs | Average |
|------------------|---------|---------|-------------|---------------|------|-----|------|---------|
| CL Dale | 6 | 6 | 1 | 51* | 0 | 1 | 116 | 23.20 |
| FP Hoger | 6 | 6 | 2 | 24* | 0 | 0 | 82 | 20.50 |
| GEH King | 5 | 5 | 2 | 23* | 0 | 0 | 72 | 24.00 |
| E Swanepoel | 6 | 4 | 2 | 14 | 0 | 0 | 32 | 16.00 |
| AL Tinetti | 6 | 5 | 2 | 16 | 0 | 0 | 29 | 9.67 |
| CA Serisier | 1 | 1 | 0 | 20 | 0 | 0 | 20 | 20.00 |
| AK Messer | 5 | 3 | 1 | 16* | 0 | 0 | 20 | 10.00 |
| ME Laing | 6 | 3 | 1 | 10* | 0 | 0 | 15 | 7.50 |
| HH Paranavithana | 6 | 3 | 1 | 9* | 0 | 0 | 14 | 7.00 |
| MS Wallwork | 1 | 1 | 0 | 6 | 0 | 0 | 6 | 6.00 |
| KR Walsh | 2 | 1 | 0 | 2 | 0 | 0 | 2 | 2.00 |
| OJ Donohue | 5 | 2 | 0 | 1 | 0 | 0 | 1 | 0.50 |
| MM Vickery | 3 | 1 | 0 | 0 | 0 | 0 | 0 | 0.00 |
| HJ Pope | 2 | 0 | 0 | 0 | 0 | 0 | 0 | - |

Youth Girls Competition Bowling

| Touth on is competition bowing | | | | | | | | |
|--------------------------------|-------|---------|------|---------|---------|------|---------|--|
| Player | Overs | Maidens | Runs | Wickets | Average | Best | 5 Wkts. | |
| CL Dale | 14.4 | 1 | 73 | 5 | 14.60 | 2-12 | 0 | |
| HH Paranavithana | 17 | 1 | 109 | 4 | 27.25 | 1-14 | 0 | |
| FP Hoger | 20 | 0 | 71 | 3 | 23.67 | 2-11 | 0 | |
| AL Tinetti | 11.3 | 0 | 55 | 3 | 18.33 | 2-11 | 0 | |
| MM Vickery | 5 | 0 | 36 | 3 | 12.00 | 2-7 | 0 | |
| E Swanepoel | 12.2 | 1 | 62 | 2 | 31.00 | 1-7 | 0 | |
| ME Laing | 5 | 0 | 34 | 2 | 17.00 | 1-8 | 0 | |
| CA Serisier | 1 | 0 | 13 | 1 | 13.00 | 1-13 | 0 | |
| AK Messer | 6 | 0 | 36 | 0 | - | 0-7 | 0 | |
| HJ Pope | 3 | 0 | 17 | 0 | - | 0-8 | 0 | |
| KR Walsh | 1 | 0 | 12 | 0 | - | 0-12 | 0 | |
| OJ Donohue | 1 | 0 | 15 | 0 | - | 0-15 | 0 | |

TEAM AND INDIVIDUAL ALL-TIME RECORDS

IMPORTANT NOTES & GRADES HISTORY

| IMPORTANT NOTES | (i) Annual Reports from 1898-99 to 1921-22 are reported to have been lost in a flood. of the whereabouts of any of these reports, it would be appreciated if you would co Secretary or any Club official. (ii) N/R — means 'Not Recorded' or 'Not Recorded Fully' The Top 20 All-Time Tables exclude: First Grade One-Day competitions; Open Age competition; Under 19 competitions; Over 40's competitions; Sunday Legends T20 competitions; Zone 2 Valleys/Norths/BNJCA Junior teams; Under 19 (Female) and Youth Girls competitions (Paul Pink Shield and Kirb Premiership wins are from 1897-98 to present. | ntact the Club |
|--|--|--|
| GRADE | NOTES | RECORD DATES |
| First – Premiership | Previously 'A' Grade | 1897-98 – 1910-11 |
| | One-Day Competitions are NOT included. | 1922-23 – present |
| First – One Day Competitions | No records for 1984-85 & 1990-91 as scorebooks unavailable. 1982-83 includes only Rounds one & two. Records for 1996-97 to 1999-00 taken from Annual Reports but as no scorebooks available, partnerships and some individual records unknown. In some cases statistics have been obtained from various Annual Reports. Eg: Centuries, competition wins. | Since 1982-83 |
| First – T20 Competitions | | Since 2005-06 |
| Second – Premiership | Previously 'Reserve' Grade 'B' Grade was recorded as Second Grade from 1922-23 to 1933-34 as it was the Club's second highest Grade prior to the introduction of 'Reserve' Grade in 1934-35. | 1897-98 – 1910-11 1922-23 – present |
| Second - One Day Competition | | Since 2010-11 |
| Second – T20 Competition | | Since 2010-11 |
| Third | Previously 'B' Grade 'C' Grade was recorded as Third Grade from 1922-23 to 1933-34 as it was the Club's third highest Grade prior to the introduction of 'Reserve' Grade in 1934-35. | Since 1922-23 |
| Third – One Day Competition | | Since 2019-20 |
| Fourth | Previously 'C' Grade Prior to the introduction of 'Reserve' Grade in 1934-35, 'C' Grade was recorded as 'Third' or 'B' Grade, as it was the Club's third highest Grade (until 1934-35). | Since 1934-35 |
| Fourth - One Day Competition | | Since 2019-20 |
| Fifth | | Since 1979-80 |
| Fifth – One Day Competition | | Since 2019-20 |
| Sixth | | Since 1992-93 Discontinued 1997-98 Resumed 2007-08 |
| Under 18 | Previously 'Intermediate'. Also known as Under 17 from 1986 to 1988. | Since 1948-49 Discontinued 1991-92 Resumed 1997-98 Discontinued 2007-08 |
| Under 19 (Male) | There was no Under 19 competition from 1974-75 to 1980-81 and from 1997-98 to 2003-04. Resumed 2004-05 but discontinued 2010-11 and resumed again in 2020-21. | Since 1969-70 |
| Open Age | Replaced the Under 19 competition with its goal to provide 1-Day cricket for lower Grade players. No records in report. | 1997-98 only |
| Under 16/17/18 Lord's Taverners Competitions | Lord's Taverners Competition Under 16 from 1991-92 to 2006-07, 2012-13 to 2013-14 and 2016-17 to present. Under 17 in 2007-08 to 2009-10 inclusive, 2014-15 to 2015-16 and 2022-23. Under 18 in 2010-11 & 2011-12. | Since 1991-92 |
| Schoolboy | Under 15 Competition | Since 1957-58 Discontinued 1975-76 |
| Sub Districts/Warehouse | All Sub Districts and Warehouse Grades have been combined under this heading. There were no Valley Sub District/Warehouse teams from 1979-80 to 1988-89 inclusive. | Since 1977-78 |
| QSDCA – One Day Competition | Known as Mel Lowings Cup since 2017-18 | Since 2019-20 |
| QSDCA – Twenty20 Competition | Known as Kookaburra Cup Super 20 since 2017-18 | Since 2019-20 |
| Over 40's | Limited Overs One Day Competition | Since 2001-02 |
| Sunday Legends T20 Competition Women's – First Grade | Limited Overs Twenty 20 Competition There were no Valley women's teams from 1989/90 to 1992-93 inclusive, & from 2003-04 to | Since 2011-12 Since 1979-80 |
| Women's - First Grade Women's - Second Grade | There were no Valley women's teams from 1989/90 to 1992-93 inclusive, & from 2003-04 to 2013-14. Known as Jodie Fields Shield from 2014-15 to 2021-22. | Since 1979-80 Since 2014-15 |
| Juniors (Zone 2) | Known as Jodie Purves Shield since 2022-23. Valley/Norths Zone. | 1972-73, 1975-76 to |
| , , , | Please refer to the Junior Teams Section of this report. | 1985-86 Since 1993-94 |
| BNJCA | Brisbane North Junior Cricket Association (BNJCA) | Since 1997-98 |
| Youth Girls Competitions | Paul Pink Shield | Since 2017-18 |
| Under 19 (Female) | Metropolitan South West District Cricket Association - Kirby Short Cup in 2020-21. Queensland Premier Cricket - Kirby Short Cup T20 Competition since 2021 22. | Since 2020-21 |

REPRESENTATIVES IN INTERNATIONAL & INTERSTATE MATCHES

AUSTRALIAN PLAYERS (10)

| Era whilst at VDCC | Player |
|--------------------|--|
| 1911-12 | JW McLaren |
| 1928-29 | OE Nothling |
| 1929-30 | A Hurwood |
| 1930-31 | A Hurwood |
| 1946-47 | D Tallon |
| 1980-81 | AR Border |
| 1981-82 | AR Border |
| 1982-83 | AR Border; KC Wessels |
| 1983-84 | AR Border; KC Wessels |
| 1984-85 | AR Border (Captain); KC Wessels; GM Ritchie |
| 1985-86 | AR Border (Captain); KC Wessels; GM Ritchie |
| 1986-87 | AR Border (Captain); GM Ritchie |
| 1987-88 | AR Border (Captain) |
| 1988-89 | AR Border (Captain) |
| 1989-90 | AR Border (Captain) |
| 1990-91 | AR Border (Captain) |
| 1991-92 | AR Border (Captain) |
| 1992-93 | AR Border (Captain); ML Hayden |
| 1993-94 | AR Border (Captain); ML Hayden |
| 1994-95 | SG Law (One-Day Team) |
| 1995-96 | SG Law |
| 1996-97 | ML Hayden; SG Law (One-Day Team) |
| 1997-98 | ML Hayden (One-Day Team) |
| 1999-00 | ML Hayden (Test & One Day Team) |
| 2000-01 | ML Hayden (Test & One Day Team) |
| 2001-02 | ML Hayden (Test & One Day Team) |
| 2002-03 | ML Hayden (Test & One Day Team) |
| 2003-04 | ML Hayden (Test & One Day Team) |
| 2004-05 | ML Hayden (Test & One Day Team) |
| 2005-06 | ML Hayden (Test & Twenty20 Team) |
| 2006-07 | ML Hayden (Test, One Day & Twenty20 Team) |
| 2007-08 | ML Hayden (Test, One Day & Twenty20 Team) |
| 2008-09 | ML Hayden (Test) |
| 2012-13 | UT Khawaja (One Day Team) |
| 2013-14 | UT Khawaja (Test, One Day and Twenty20 Team) |
| 2015-16 | UT Khawaja (Test, One Day and Twenty20 Team) |
| 2016-17 | UT Khawaja (Test, One Day and Twenty20 Team) |
| 2017-18 | UT Khawaja (Test) |
| 2018-19 | UT Khawaja (Test, One Day and Twenty20 Team) |
| 2021-22 | UT Khawaja (Test) |
| 2022-23 | UT Khawaja (Test) |

AUSTRALIAN WOMEN PLAYERS (2)

| Era whilst at VDCC | Player |
|--------------------|--|
| 1993/94 | SL (Sharyn) Bow (One Day) |
| 2021/22 | JL (Jessica) Jonassen (Test, One Day & Twenty20) |
| 2022/23 | JL (Jessica) Jonassen (Test, One Day & Twenty20) |



Usman Khawaja.

QUEENSLAND PLAYERS (69)

| | QUEENSLANDILA | ` ′ | aggy Cap Numb | or |
|---|--------------------------------|-------------|---------------|-------|
| Player | Era (whilst at Valley) | Valley Blue | Maroon | Green |
| SP (Samuel) Jones | 1899/00 | 28 | 31 | Green |
| CF (Charles) Morgan | 1899/00 – 05/06 | 9 | 48 | |
| R (Robert) Macdonald | 1899/00, 02/03 – 03/04 | 8 | 16 | |
| CY (Charles) Adamson | 1899/00 | 29 | 49 | |
| HW (Henry) Chapman | 1901/02 | 43 | 28 | |
| AA (Albert) Atkins | 1902/03 - 05/06 | 55 | 27 | |
| RD (Richard) Pyke | 1904/05 | 63 | 59 | |
| T (Thomas) Byrne | 1901/02 - 05/06 | 42 | 33 | |
| CW (Charles) Patrick | 1905/06 | 60 | 52 | |
| MF (Michael) McCaffrey | 1908/09 | 100 | 68 | |
| JW (John) McLaren | 1906/07 – 14/15 | 76 | 75 | 100 |
| SJ (Sidney) Redgrave | 1908/09 | 99 | 76 | |
| SJ (Sydney) Fennelly | 1909/10 - 1910/11, 1920/21 | 115 | 81 | |
| AE (Albert) Sims | 1910/11 | 111 | 89 | |
| LPD (Leo) O'Connor | 1912/13 – 13/14, 20/21 – 29/30 | 156 | 98 | |
| SW (Sydney) Ayres | 1913/14 – 14/15, 19/20 – 24/25 | 133 | 100 | |
| RJ (Robert) Willcocks LE (Lionel) Oxenham | 1913/14 1919/20 | 127 162 | 101 111 | |
| WM (William) Kay | 1920/21 | 173 | 111 | |
| CBP (Clem) McFarlane | 1920/21 | 180 | 128 | |
| CW (Charles) Sim | 1925/26 | 175 | 136 | |
| EH (Ernest) Hutcheon | 1925/26 | 199 | 117 | |
| ADA (Alexander) Mayes | 1925/26 - 26/27 | 202 | 139 | |
| A (Alexander) Hurwood | 1925/26, 27/28, 29/30 – 31/32 | 176 | 137 | 135 |
| OE (Otto) Nothling | 1927/28 – 28/29 | 225 | 143 | 127 |
| RM (Roy) Levy | 1928/29 - 29/30, 32/33 - 35/36 | 226 | 148 | |
| VHV (Victor) Goodwin | 1929/30 - 30/31 | 227 | 150 | |
| KLM (Kenneth) Mossop | 1925/26 – 32/33 | 208 | 155 | |
| W (William) Duncan | 1930/31 | 240 | 163 | |
| JEHP (James) Hogg | 1931/32 | 235 | 168 | |
| BRD (Brian) O'Connor | 1934/35 – 35/36 | 231 | 182 | |
| WC (Charlie) Andrews | 1936/37 | 272 | 170 | |
| BL (Berrowes) Webb | 1937/38 | 274 | 202 | |
| D (Don) Tallon | 1946/47 | 358 | 179 | 169 |
| FE (Francis) Nolan | 1948/49 – 49/50 | 366 | 237 | |
| JT (James) Harten | 1948/49 – 49/50 | 311 | 243 | |
| CE (Mick) Harvey | 1949/50 | 376 | 245 | |
| RP (Peter) Easton | 1959/60 | 391 | 280 | |
| GM (Greg) Egan | 1963/64 – 64/65 | 431 | 296 | |
| J (John) Brown | 1965/66 | 458 | 299 | |
| GT (Geoffrey) Gray | 1968/69 | 456 | 313 | |
| KE (Keith) Dudgeon | 1969/70 – 74/75 | 483 | 309 | |
| FM (Malcolm) Francke | 1971/72 – 79/80 | 485 | 326 | |
| PA (Peter) Ryan | 1971/72 | 497 | 327 | |
| WJ (Warwick) Neville CJ (Colin) Cooke | 1971/72 1976/77 | 498 495 | 324 344 | |
| GJ (Gary) Madders | 1979/80 | 503 | 355 | |
| AR (Allan) Border | 1980/81 – 95/96 | 544 | 361 | 299 |
| KC (Kepler) Wessels | 1980/81 – 95/90 | 545 | 357 | 317 |
| AB (Brett) Henschell | 1981/82 – 90/91 | 538 | 367 | JII |
| AN (Anthony) Brown | 1983/84, 85/86 | 533 | 378 | |
| GM (Greg) Ritchie | 1984/85 – 86/87 | 563 | 362 | 315 |
| PW (Peter) Anderson | 1986/87 – 87/88 | 559 | 384 | 2.2 |
| PJ (Paul) Carew | 1986/87 – 87/88, 89/90 | 568 | 387 | |
| SG (Stuart) Law | 1987/88 - 90/91, 92/93 - 96/97 | 567 | 392 | 365 |
| JM (Jeffrey) Walker | 1988/89 | 569 | 395 | |
| PJ (Peter) Drinnen | 1989/90 | 588 | 394 | |
| GI (Geoffrey) Foley | 1989/90 | 566 | 397 | |
| ML (Matthew) Hayden | 1990/91 – 2008/09 | 591 | 408 | 359 |
| JH (Joe) Dawes | 1997/98 – 2005/06 | 628 | 429 | |
| LA (Lee) Carseldine | 1998/99 – 2003/04, 2007/08 | 620 | 432 | |
| NJ (Nick) Kruger | 2002/03, 2007/08, 2009/10 | 636 | 446 | |
| MC (Murray) Bragg | 2007/08 | 655 | 461 | |
| LW (Luke) Feldman | 2009/10 - 18/19 | 679 | 470 | |
| UT (Usman) Khawaja | 2012/13 - | 698 | 484 | 419 |
| JD (Jack) Wildermuth | 2014/15 - | 690 | 497 | |
| MT (Mark) Steketee | 2015/16 - | 711 | 496 | |
| LD (Lachlan) Pfeffer | 2017/18 - 2021/22 | 714 | 506 | |
| AJ (Andrew) Gode | 2018/19 | 667 | | |

OUEENSLAND WOMEN PLAYERS (15)

| | | Cap Number | | | | |
|-------------------------|--------------------------------|-------------|----------|--------------------------|--|--|
| Player | Era (whilst at Valley) | Valley Blue | Maroon * | Green | | |
| SL (Sharyn) Bow | 1993/94 – 95/96 | 084 | | OD 69 | | |
| KL (Kellie) Rich | 1995/96 – 96/97 | 103 | | | | |
| VL (Vanessa) Pickering | 1993/94 - 01/02 | 100 | | | | |
| LA (Linda) Scott | 1993/94 – 94/95 | 104 | | | | |
| MM (Maryanne) Brandon | 1995/96 – 96/97, 99/00 – 01/02 | 086 | | | | |
| K (Kym) Fazackerly | 1996/97 | 133 | | | | |
| TE (Tricia) Brown | 1998/99 – 2002/03 | 148 | | | | |
| CG (Cindy) Kross | 1998/99 – 2002/03 | 150 | | | | |
| R (Reanna) Browne | 2002/03 | 163 | | | | |
| K (Kara) Sutherland | 2017/18 | 219 | | | | |
| CR (Charli) Knott | 2018/19 -2020/21 | 199 | | | | |
| M (Mikayla) Hinkley | 2019/20 - | 236 | | | | |
| GK (Georgia) Prestwidge | 2019/20 - | 237 | | | | |
| JL (Jessica) Jonassen | 2021/22 - | | | Test 170, OD 122, T20 33 | | |
| KJ (Kira) Holmes | 2022-23 - | 249 | | | | |
| SU (Sianna) Ginger | 2022-23 | 246 | | | | |

^{*} Queensland Women's Cap numbers unavailable at this time.



Georgia Prestwidge celebrates after taking 6/32 in Women's First Grade.



Sianna Ginger (93*) and Mikayla Hinkley (154) following their 3rd wicket partnership record of 237.

VDCC PREMIERSHIPS & CHAMPIONSHIPS (115)

| 11 | 1901-02 1974-75 | 1914-15 1984-85 | 1918-19 1994-95 | 1919-20 1996-97 | 1928-29 2013-14 | 1930-31 | |
|----|---|---|---|--|---|--|--|
| 9 | 1972-73 2000-01 | 1973-74 2018-19 | 1983-84 | 1986-87 | 1992-93 | 1995-96 | 1996-97 |
| 3 | 2012-13 | 2013-14 | 2019-20 | | | | |
| 12 | 1898-99 1949-50 | 1901-02 1956-57 | | 1919-20 1973-74 | 1920-21 1978-79 | 1937-38 2003-04 | |
| 1 | 2016-17 | | | | | | |
| 9 | 1953-54 2005-06 | 1975-76 2007-08 | 1978-79 | 1980-81 | 1981-82 | 2001-02 | 2003-04 |
| 15 | 1934-35 2001-02 2017-18 | | | 1990-91 2005-06 | 1991-92 2006-07 | 1998-99 2014-15 | 2000-01 2015-16 |
| 1 | 2019-20 | | | | | | |
| 11 | 1979-80 2009-10 | | | 1991-92 2017-18 | 1993-94 | 1995-96 | 2003-04 |
| 7 | 1992-93 2022-23 | 2012-13 | 2013-14 | 2014-15 | 2015-16 | 2017-18 | 2018-19 |
| 8 | | , | ` / | , | | ` / | |
| 5 | 1955-56 | 1973-74 | 1981-82 | 1991-92 | 1999-00 | | |
| 5 | 1971-72 | 1981-82 | 1985-86 | 1988-89 | 1991-92 | 2021-22 | 2022-23 |
| 4 | 2012-13 | 2014-15 | 2017-18 | 2018-19 | | | |
| 1 | 1997-98 | | | | | | |
| 2 | 1995-96 | 2000-01 | | | | | |
| 2 | 1958-59 | 1961-62 | | | | | |
| 3 | 1994-95 | 1995-96 | 1996-97 | 2021-22 | | | |
| 2 | 1983-84 | 1985-86 | | | | | |
| | 9 3 12 1 9 15 1 11 7 8 5 4 1 2 2 3 | 11 1974-75 9 1972-73 2000-01 3 2012-13 12 1898-99 1949-50 1 2016-17 9 1953-54 2005-06 15 2001-02 2017-18 1 2019-20 11 1979-80 2009-10 7 1992-93 2022-23 8 1997-98 (2012-13 (5 1955-56 5 1971-72 4 2012-13 1 1997-98 2 1995-96 2 1958-59 3 1994-95 | 11 1974-75 1984-85 9 1972-73 1973-74 2000-01 2018-19 3 2012-13 2013-14 12 1898-99 1901-02 1949-50 1956-57 1 2016-17 9 1953-54 1975-76 2005-06 2007-08 15 2001-02 2003-04 2017-18 1 2019-20 11 1979-80 1988-89 2009-10 2014-15 7 1992-93 2012-13 2012-13 (C3) 2012 5 1955-56 1973-74 5 1971-72 1981-82 4 2012-13 2014-15 1 1997-98 2 1995-96 2000-01 2 1958-59 1961-62 3 1994-95 1995-96 | 11 1974-75 1984-85 1994-95 9 1972-73 1973-74 1983-84 2000-01 2018-19 1983-84 3 2012-13 2013-14 2019-20 12 1898-99 1901-02 1904-05 1949-50 1956-57 1961-62 1 2016-17 1978-79 1978-79 9 1934-35 1978-79 1982-83 2001-02 2003-04 2004-05 2017-18 1 2019-20 11 1979-80 1988-89 1990-91 2009-10 2014-15 2016-17 7 1992-93 2012-13 2013-14 2012-13 (C1) 2001-02 (B2) 2012-13 (C3) 2013-14 (C2) 5 1955-56 1973-74 1981-82 5 1971-72 1981-82 1985-86 4 2012-13 2014-15 2017-18 1 1997-98 2000-01 2 1958-59 1961-62 3 1994-95 1995-96 </th <th>11 1974-75 1984-85 1994-95 1996-97 9 1972-73 1973-74 1983-84 1986-87 2000-01 2018-19 1983-84 1986-87 3 2012-13 2013-14 2019-20 12 1898-99 1901-02 1904-05 1919-20 12 1949-50 1956-57 1961-62 1973-74 1 2016-17 1978-79 1980-81 2005-06 2007-08 1982-83 1990-91 15 2001-02 2003-04 2004-05 2005-06 2017-18 1 2019-20 11 1979-80 1988-89 1990-91 1991-92 2009-10 2014-15 2016-17 2017-18 7 1992-93 2012-13 2013-14 2014-15 8 1997-98 (C1) 2001-02 (B2) 2003-04 (C2) 2016-17 (C3) 5 1955-56 1973-74 1981-82 1991-92 5 1971-72 1981-82 1985-86 1988-89 4 2012-13 2014-15 2017-18 <td< th=""><th>11 1974-75 1984-85 1994-95 1996-97 2013-14 9 1972-73 1973-74 1983-84 1986-87 1992-93 3 2012-13 2013-14 2019-20 12 1898-99 1901-02 1904-05 1919-20 1920-21 1949-50 1956-57 1961-62 1973-74 1978-79 1 2016-17 2016-17 1978-79 1980-81 1981-82 2005-06 2007-08 1978-79 1980-81 1991-92 15 2001-02 2003-04 2004-05 2005-06 2006-07 2017-18 1 2019-20 1991-92 1991-92 1993-94 1 2019-20 1 1979-80 1988-89 1990-91 1991-92 1993-94 1 2019-20 1 1997-98 1991-92 1993-94 2 1992-93 2012-13 2013-14 2014-15 2015-16 8 1997-98 (C1) 2001-02 (B2) 2003-04 (B1) 2012 5 1955-56 1973-74 1981-82 1991-92 <</th><th>11 1974-75 1984-85 1994-95 1996-97 2013-14 9 1972-73 1973-74 1983-84 1986-87 1992-93 1995-96 3 2012-13 2013-14 2019-20 1920-21 1937-38 12 1898-99 1901-02 1904-05 1919-20 1920-21 1937-38 1949-50 1956-57 1961-62 1973-74 1978-79 2003-04 1 2016-17 2016-17 2005-06 2007-08 1981-82 2001-02 15 2005-06 2007-08 1982-83 1990-91 1991-92 1998-99 15 2001-02 2003-04 2004-05 2005-06 2006-07 2014-15 2019-20 1 1997-98 1988-89 1990-91 1991-92 1993-94 1995-96 1 1979-80 1988-89 1990-91 1991-92 1993-94 1995-96 2 1997-98 (C1) 2012-13 2013-14 2014-15 2015-16 2017-18 2 1995-96 1973-74 1981-82 1991-92 1999-90</th></td<></th> | 11 1974-75 1984-85 1994-95 1996-97 9 1972-73 1973-74 1983-84 1986-87 2000-01 2018-19 1983-84 1986-87 3 2012-13 2013-14 2019-20 12 1898-99 1901-02 1904-05 1919-20 12 1949-50 1956-57 1961-62 1973-74 1 2016-17 1978-79 1980-81 2005-06 2007-08 1982-83 1990-91 15 2001-02 2003-04 2004-05 2005-06 2017-18 1 2019-20 11 1979-80 1988-89 1990-91 1991-92 2009-10 2014-15 2016-17 2017-18 7 1992-93 2012-13 2013-14 2014-15 8 1997-98 (C1) 2001-02 (B2) 2003-04 (C2) 2016-17 (C3) 5 1955-56 1973-74 1981-82 1991-92 5 1971-72 1981-82 1985-86 1988-89 4 2012-13 2014-15 2017-18 <td< th=""><th>11 1974-75 1984-85 1994-95 1996-97 2013-14 9 1972-73 1973-74 1983-84 1986-87 1992-93 3 2012-13 2013-14 2019-20 12 1898-99 1901-02 1904-05 1919-20 1920-21 1949-50 1956-57 1961-62 1973-74 1978-79 1 2016-17 2016-17 1978-79 1980-81 1981-82 2005-06 2007-08 1978-79 1980-81 1991-92 15 2001-02 2003-04 2004-05 2005-06 2006-07 2017-18 1 2019-20 1991-92 1991-92 1993-94 1 2019-20 1 1979-80 1988-89 1990-91 1991-92 1993-94 1 2019-20 1 1997-98 1991-92 1993-94 2 1992-93 2012-13 2013-14 2014-15 2015-16 8 1997-98 (C1) 2001-02 (B2) 2003-04 (B1) 2012 5 1955-56 1973-74 1981-82 1991-92 <</th><th>11 1974-75 1984-85 1994-95 1996-97 2013-14 9 1972-73 1973-74 1983-84 1986-87 1992-93 1995-96 3 2012-13 2013-14 2019-20 1920-21 1937-38 12 1898-99 1901-02 1904-05 1919-20 1920-21 1937-38 1949-50 1956-57 1961-62 1973-74 1978-79 2003-04 1 2016-17 2016-17 2005-06 2007-08 1981-82 2001-02 15 2005-06 2007-08 1982-83 1990-91 1991-92 1998-99 15 2001-02 2003-04 2004-05 2005-06 2006-07 2014-15 2019-20 1 1997-98 1988-89 1990-91 1991-92 1993-94 1995-96 1 1979-80 1988-89 1990-91 1991-92 1993-94 1995-96 2 1997-98 (C1) 2012-13 2013-14 2014-15 2015-16 2017-18 2 1995-96 1973-74 1981-82 1991-92 1999-90</th></td<> | 11 1974-75 1984-85 1994-95 1996-97 2013-14 9 1972-73 1973-74 1983-84 1986-87 1992-93 3 2012-13 2013-14 2019-20 12 1898-99 1901-02 1904-05 1919-20 1920-21 1949-50 1956-57 1961-62 1973-74 1978-79 1 2016-17 2016-17 1978-79 1980-81 1981-82 2005-06 2007-08 1978-79 1980-81 1991-92 15 2001-02 2003-04 2004-05 2005-06 2006-07 2017-18 1 2019-20 1991-92 1991-92 1993-94 1 2019-20 1 1979-80 1988-89 1990-91 1991-92 1993-94 1 2019-20 1 1997-98 1991-92 1993-94 2 1992-93 2012-13 2013-14 2014-15 2015-16 8 1997-98 (C1) 2001-02 (B2) 2003-04 (B1) 2012 5 1955-56 1973-74 1981-82 1991-92 < | 11 1974-75 1984-85 1994-95 1996-97 2013-14 9 1972-73 1973-74 1983-84 1986-87 1992-93 1995-96 3 2012-13 2013-14 2019-20 1920-21 1937-38 12 1898-99 1901-02 1904-05 1919-20 1920-21 1937-38 1949-50 1956-57 1961-62 1973-74 1978-79 2003-04 1 2016-17 2016-17 2005-06 2007-08 1981-82 2001-02 15 2005-06 2007-08 1982-83 1990-91 1991-92 1998-99 15 2001-02 2003-04 2004-05 2005-06 2006-07 2014-15 2019-20 1 1997-98 1988-89 1990-91 1991-92 1993-94 1995-96 1 1979-80 1988-89 1990-91 1991-92 1993-94 1995-96 2 1997-98 (C1) 2012-13 2013-14 2014-15 2015-16 2017-18 2 1995-96 1973-74 1981-82 1991-92 1999-90 |

VDCC CLUB CHAMPIONSHIPS (11)

| Year | First Grade Captain | Club Coaches |
|---------|-------------------------------|--|
| 1974-75 | Keith Dudgeon | Geoff Trivett |
| 1978-79 | Keith Dudgeon | Keith Dudgeon |
| 1982-83 | Gary Madders / Kepler Wessels | Gill Chapman, Tom Vievers |
| 1988-89 | Brett Henschell | Grant Law |
| 1990-91 | Brett Henschell | Jim Taylor |
| 1991-92 | Geoff Foley | Jim Taylor |
| 1992-93 | Michael Ephraims | Michael Ephraims (1sts Squad), Jim Taylor (Club) |
| 1996-97 | Michael Ephraims | Peter Drinnen (1sts Squad), Clinton Kempnich (Club) |
| 2000-01 | Lee Carseldine | Michael Ephraims (1sts Squad), Clinton Kempnich (Club) |
| 2001-02 | Lee Carseldine | Michael Ephraims (1sts Squad), Clinton Kempnich (Club) |
| 2002-03 | Joe Dawes | Michael Ephraims (1sts Squad), Clinton Kempnich (Club) |

PREMIERSHIP TEAM PLAYER LISTS

| 2-day Premiership Match Competitions | Final Teams and players who played 5 games or more. |
|---|---|
| Limited Overs Championship Competitions | Final Teams and players who played multiple games. |

FIRST GRADE PREMIERHIPS

| 1901-02 | CF (Charlie) Morgan (C), WA (William) Blackstock, T (Thomas) Byrne, HW (Henry) Chapman, JT (John) Corrigan, AE (Alfred) Down, PEJ (Patrick) Fagan, RC (Robert) Hancock, WF (William) Kenny, R (Robbie) Macdonald, V (Valentine) Macdonald, PJ (Patrick) Maher, PC (Percy) Sapsford, JP (John) Smith. |
|---------|---|
| 1914-15 | JW (John) McLaren (C), SW (Syd) Ayres, L (Leslie) Blundell, AN (Albert) Bolton, D (Douglas) Davenport, OA (Oscar) Davenport, G (George) Down Jnr, VRH (Victor) Down, SC (Samuel) Eggleston, WA (William) Fraser, RS (Ronald) Irvine, F (Frederick) Noyes, R Parker, RW (Robert) Rice, FA (Frederick) Short, H Walker. |
| 1918-19 | JW (John) McLaren (C), SW (Syd) Ayres, BB (Bruce) Barrack, HT (Herbert) Beasley, L (Leslie) Blundell, AN (Albert) Bolton, VR (Vivian) Gray, RS (Ronald) Irvine, EG (Ernest) Langford, GE (George) Lax, CL (Len) Mossop, LPD (Leo) O'Connor, LE (Lionel) Oxenham, R (Robert) Wiltshire. |
| 1919-20 | JW (John) McLaren (C), SW (Syd) Ayres, AN (Albert) Bolton, H (Henry) Fewin, ? Fitzgerald, LPD (Leo) O'Connor, LE (Lionel) Oxenham, R Parker, FA (Frederick) Short, DF (Duncan) Thompson. |
| 1928-29 | LPD (Leo) O'Connor (C), BB (Bruce) Barrack, JS (James) Bogle, JT (James) Broadfoot, AP (Alan) Chittleborough, VHV (Victor) Goodwin, DC (Douglas) Green, A (Alex) Hurwood, RM (Roy) Levy, CBP (Clement) McFarlane, OE (Otto) Nothling, AL (Albert) Peck, FA (Frederick) Short, GM (George) Ward. Scorer: JG (John) Bell. (KLM Mossop played for QCA Colts this season) |
| 1930-31 | LPD (Leo) O'Connor (C), HW (Harrie) Alderton, BB (Bruce) Barrack, JT (James) Broadfoot, WS (Stanley) Coltman, W (William) Duncan, VHV (Victor) Goodwin, JEHP (James) Hogg, A (Alex) Hurwood, RM (Roy) Levy, CBP (Clement) McFarlane, AB (Alan) Mossop, BRD (Brian) O'Connor, C (Clarence) Robinson. (KLM Mossop played for QCA Colts this season) |
| 1974-75 | Keith Dudgeon (C), Lindsay Bell, John Bourke, Col Cooke, Peter Easton, Geoff Gray, Terry Khan, John Maley, Peter Muspratt, Peter Nicholson, Geoff Trivett, Ross Wallace, Keith Ziebell. (State player Malcolm Francke played 5 games but was unavailable for the Final) Coach: Geoff Trivett, Scorer: Bert McKinley. |
| 1984-85 | Terry Khan (C), Peter Anderson, Tony N. Brown, Hilton Chilcott, Geoff Foley, Errol Harris, Brett Henschell, Stuart Law, Paul Lewis, Peter McPhee, Garry Moore, John Nothdurft, Barry Quinn, Greg Ritchie, John Welsh. (Rep. players Allan Border and Kepler Wessels played 1 and 2 games respectively and were unavailable for the Final) Coach: Terry Khan, Scorer: Denis Connell. |
| 1994-95 | Brett Henschell (C), Richard Anderson, Allan Border, Lee Carseldine, Michael Ephraims, Michael Jeh, Kane Kersnovske, Chris Lanagan, Heath Pedrola, Dean Reeves, Brendan Shinnick, Jamie Timmins, Paul Whybird. (Rep. players Matthew Hayden and Stuart Law played 5 and 6 games respectively but were unavailable for the Final) Coach: Geoff Trivett, Manager: Ian Reeves, Scorer: Susan Hunt. |
| 1996-97 | Michael Ephraims (C), Andrew Bailey, Lee Carseldine, Joe Dawes, Ian Hansen, Brett Henschell, Trevor Irvine, Kane Kersnovske, Chris Lanagan, Heath Pedrola, Brendan Shinnick, Darin Turner. (Rep. players Matthew Hayden and Stuart Law played 4 matches but were unavailable for the Final) Coach: Peter Drinnen, Manager: Jim Shinnick, Scorer: Susan Hunt. |
| 2013-14 | Andrew Gode (C), Josh Dascombe, Luke Feldman, Shane Kabel, Usman Khawaja, Adam Lockhart-Krause, Matthew Petrie, Lachlan Pfeffer, Ben Schuhmacher, James Spargo, Jack Wildermuth. Also played multiple games: Jacques Badenhorst, Kyle Scrimegour, Sam Tomlinson Coach: Ben Schuhmacher, Manager: Jim Shinnick, Scorer: Pat Culpan. |

FIRST GRADE ONE DAY LIMITED OVERS CHAMPIONSHIPS

| 1972-73 | Channel 0 Cup Final Team: Keith Dudgeon (C), Richie Benaud, Col Cooke, Alan Davidson, Peter Easton, Malcolm Francke, Geoff Gray, Noel King, Gary Madders, Warwick Neville, Geoff Waters. |
|---------|---|
| 1973-74 | Channel 0 Cup Final Team: Peter Muspratt (C), Richie Benaud, Col Cooke, Alan Davidson, Keith Dudgeon, Malcolm Francke, Geoff Gray, Terry Khan, Gary Madders, Geoff Trivett, Geoff Waters. |
| 1983-84 | Team Not Available. |
| 1986-87 | Gabba Sporting Products Final Team: Terry Khan (C), Gavin Brown, Paul Carew, David Cottee, Michael Ephraims, Geoff Foley, Peter McPhee, Garry Moore, Barry Quinn, Ross Perrett (12 th man), Jeff Walker, Bruce Ward. Also played multiple games: Peter Anderson, Brett Henschell. Scorer: Denis Connell. |
| 1992-93 | Team Not Available. |
| 1995-96 | Metway Cup Final Team: Brett Henschell (C), Allan Border, Lee Carseldine, Michael Ephraims, Mark Glenn, Ian Hansen, Matthew Hayden, Kane Kersnovske, Chris Lanagan, Stuart Law, Brendan Shinnick. Also played multiple games: Richard Anderson (4), Heath Pedrola (6), Paul Whybird (4). One Day Competitions: Metway Cup - 6 games, Coca Cola Cup - 2 games. Coach: Geoff Trivett, Manager: Ian Reeves, Scorer: Susan Hunt. |
| 1996-97 | Coca Cola Cup Final Team: Michael Ephraims (C), Andrew Bailey, Lee Carseldine, Joe Dawes, Ian Hansen, Trevor Irvine, Kane Kersnovske, Chris Lanagan, Heath Pedrola, Brendan Shinnick, Darin Turner. Also played multiple games: Richard Anderson (2), Matthew Hayden (5), Brett Henschell (3), Paul Whybird (4). One Day Competitions: Metway Cup - 5 games, Coca Cola Cup - 4 games. Coach: Peter Drinnen, Manager: Jim Shinnick, Scorer: Susan Hunt. |
| 2000-01 | K & R Plumbing One Day Competition Final Team: Lee Carseldine (C), Mitchell Chapman, Richard Clinton, Joe Dawes, John Dellit, Matthew Hayden, Trevor Irvine, Michael Jeh, Chris Lanagan, Brendan Shinnick, Darin Turner, Troy Webster. Also played multiple games: Gavin Brown (3), Lee Dalton (6), Nick Kruger (5), Dean Reeves (3). There were a total of 8 games played. Coach: Michael Ephraims, Manager: Jim Shinnick, Scorer: Pat Culpan. |
| 2018-19 | Kookaburra One Day Competition Final Team: Andrew Gode (C), Jack Beath, Luke Corlis, Josh Dascombe, Chris Knight, Andrew Lockhart-Krause, Owen Lynch, Dylan Mullen, Josh Neill, Lachlan Pfeffer, Nick Stevens. Also played multiple games: Matthew Shallcross (2), Luke Feldman (3), Mark Steketee (2). There were a total of 5 games played, plus the Semi-Final washed out. Coach: Peter Drinnen, Manager: Jim Shinnick, Scorer: Pat Culpan. |

FIRST GRADE TWENTY 20 LIMITED OVERS CHAMPIONSHIPS

| 2012-13 | Tom Vievers Cup T20 Final Team: Andrew Gode (C), Lee Carseldine, Leigh Drennan, Luke Feldman, Jack Leach, Usman Khawaja, Adam Lockhart-Krause, Brent Morgan, Matthew Petrie, James Spargo, Jack Wildermuth. Also played multiple games: Shane Kabel (5), Paul West (3) Coach: Heath Pedrola, Manager: Jim Shinnick, Scorer: Pat Culpan. |
|---------|--|
| 2013-14 | Tom Vievers Cup T20 Final Team: Andrew Gode (C), Lee Carseldine, Josh Dascombe, Luke Feldman, Shane Kabel, Adam Lockhart-Krause, Matthew Petrie, Lachlan Pfeffer, James Spargo, Michael Spargo, Jack Wildermuth. Coach: Ben Schuhmacher, Manager: Jim Shinnick, Scorer: Pat Culpan. |
| 2019-20 | Tom Vievers Cup T20 Final Team: Andrew Gode (C), Slater Asnicar, Jack Beath, Luke Feldman, Chris Knight, Will Kruip, Owen Lynch, Brock McLachlan, Dylan McLachlan, Josh Neill, Lachlan Pfeffer, Mark Steketee, Nick Stevens, Zanden Jeh. Coach: Brad Murphy, Manager: Jim Shinnick, Scorer: Greg Ball. |

SECOND GRADE PREMIERSHIPS

| 1898-99 | A Brown, WH (William) Carvosso, LJ (Lachlan) Caskie, WG (Walter) Down, W (William) Exton, JA (Joseph) Flatman, DMT (Derwent) Forster, AH Hatton, H (Hugh) Jones, W (William) McAllister, JP (John) McMurray, IT (Isaac) Newell, A (Alexander) Smith. |
|---------|--|
| 1901-02 | HG (Harry) Beardmore, L Clarke, WG (Walter) Down, WJ (William) Down, G (George) Elms, PEJ (Patrick) Fagen, RC (Robert) Hancock, WB (Wellesley) Hill, S Johns, H (Hugh) Jones, M Martin, J (John) Newell, AJ (Albert) Whyte. |
| 1904-05 | D Andrews, JT (John) Corrigan, JP (John) Crowe, W (William) Exton, A (Arthur) Hendy, WB (Wellesley) Hill, EG (Eric) Manson, CL (Len) Mossop, TG (Gordon) Ross, A (Alexander) Smith, ETL (Edward) Stanton. |
| 1919-20 | Team Not Available. |
| 1920-21 | Team Not Available. |
| 1937-38 | Bert Yeates (C), Ted Clegg, Jim Ferguson, Vince Hodge, J Hodgson, Ern Oliver, Harry Mossop, Laurie Mossop, Dave Picking, James Podgornoff, Jack Smith, W Walker. |
| 1949-50 | Col Hoy (C), Frank Carmody, Pat Collins, Col Cuthbertson, Crawford Duncan, Bert Haskings, Les Laracy, Bill Nolan, John Pike, Roy Richards, Bert Salisbury, Doug Thorne, Theo Sherwood. |
| 1956-57 | Norm McMahon (C), Ian Campbell, Jim Collings, Des Connor, Percy Cramb, Alan Foote, Don Graham, Alan Haupt, Tom Nash, Peter Nilon, Bill Nolan, Frank Vidler, Dave Waddell. |
| 1961-62 | John Troy (C), John Beard, Jim Collings, Ross Ferguson, Bill Greinke, Alan Haupt, Noel King, Kev Logan, John Taylor, Jim Punchard, Frank Vidler, Dave Waddell. |
| 1973-74 | Gill Chapman (C), Trevor Baines, Lindsay Bell, Peter Easton, John Gamble, Bob Hunter, Noel King, Ray Kohn, Chris Lane, Kev Logan, David McKellar, Garry Moore, John Petrie, Terry Simms. |
| 1978-79 | Lindsay Bell (C), Merv Brauer, Tony N. Brown, Peter Dempsey, Greg Egan, Geoff Harvey, Bruce Jennings, Gerard Keating, Brendan Marrinan, Noel McAuliffe, Garry Moore, Damien O'Rourke, Chris Pailthorpe, Greg Power, Jim Vanderham, Maurice Wise. |
| 2003-04 | Richard Anderson (C), Gavin Brown, Tony J. Brown, Tony Dudgeon, Ben Evans, Andrew Forbes, Kiel Harvey, Michael Jeh, Michael Kling, Scott Martin, Tom Mitchell, Chris Raimondi. Scorer: Noel Bolton |

SECOND GRADE ONE DAY LIMITED OVERS CHAMPIONSHIPS

| 2016-17 | Adam Lockhart-Krause (C), Camron Farrell, Owen Lynch, Jonathan Knight, Dylan McLachlan, Brock McLachlan, Slater Asnicar, |
|---------|--|
| 2010-17 | Tom Cramb, Teague Moloney, Jacques Badenhorst, Craig McElligott, Laurence Bristow. |

THIRD GRADE PREMIERSHIPS

| 1953-54 | Roy Richards (C), Jim Barram, Des Connor, Ray Cooper, Percy Cramb, Ron Dean, Don Grimwade, Keith Jones, Len Jones, Don Lakeland, Ian Noon, Neil Scott, Don Sharpe, CH Whittred. |
|---------|---|
| 1975-76 | Col Leggat (C), Graham Baldwin, Chris Barnard, Ivan Board, Paul Bolton, Peter Halpin, Jim Harten (Junior), Don Langdon, Bill Markwell, John Meldrum, Kaval Sajdeh, Dal Skirving, Geoff Waters. |
| 1978-79 | Gill Chapman (C), Trevor Baines, Peter Carpenter, Peter Dempsey, Don Langdon, Steve Lawler, Geoff Manthorpe, Tony Marrinan, Chris Pailthorpe, Frank Poulton, Barry Quinn, Dal Skirving, Jim Vanderham, Geoff Waters. |
| 1980-81 | Gill Chapman & Doug Johnson (shared Captaincy), Mark Behrendorf, Peter Chatman, Bruce Clark, Greg Egan, Bob Gamble, Tony Gill, Steve Janes, Richard Johnston, Steve Lawler, Peter McPhee, Greg Power, Bill Souter, Daryl Toye, Mike Weir. |
| 1981-82 | Gill Chapman (C), Ross Adams, Jeremy Claessen, Ken Edwards, Bruce Jennings, Richard Johnston, Steve Lawler, Scott Meredith, Damian O'Rourke, Steve Perkins, Greg Power, Daryl Toye, Mike Weir. |
| 2001-02 | David Khan (C), Tim Bant, Wes Bramley, Tony J. Brown, Ben Evans, Chris Hutton, Nigel Hutton, Andrew Imrie, David Marriott, Tom Mitchell, Luke Nikolovski, Trent Scott, Justin Street, Paul Towner. Scorer: Ross Towner. |
| 2003-04 | David Khan (C), Tim Bant, Chris Fitzgerald, Malcolm Francke, Andrew Greig, Chris Hutton, Nigel Hutton, Andrew Imrie, Daryl Keast, Scott Martin, Grant Mitchell, Cameron Proudlove, Justin Street, Scott Wood. |
| 2005-06 | Gavin Brown (C), Richard Anderson, Joe Dawes, Jacob Hughes, Chris Hutton, Michael Jeh, Shane Kabel, David Khan, Adam Lockhart-Krause, Cameron Proudlove, Ross Shaw. |
| 2007-08 | Gavin Brown (C), Richard Anderson, Jacques Badenhorst, Michael Christensen, Stephen Grummitt, Chris Hutton, Michael Jeh, Mark Jones, Darryl Keast, Grant Mitchell, Brent Morgan, Brendan Prossliner, Elliot Ryan, Sean Weeraratna. |

FOURTH GRADE PREMIERSHIPS

| 1934-35 | FA (Frederick) Short (C), T Adams, WR (Walter) Barry, JL (Jack) Bretherton, EW (Eric) Baxter, D Foster, GA (George) Gooma, MH (Harry) Mossop, RA (Roy) Potter, CC (Clarrie) Robinson, B (Bruce) Thomas, A (Alan) Weller. |
|---------|---|
| 1978-79 | Ivan Board (C), George Blazak, Merv Brauer, Adrian Coolwell, Roland Cowles, Peter Fryer, Peter Halpin, Ken Hegerty, Steve Janes, Clinton Kempnich, Peter Massie, M Robb, Dal Skirving, Daryl Toye, Mark Warmington, Ron Wright. |
| 1982-83 | Daryl Toye (C, No. 1 team), Gavin Brown, Rob Crawford, Darryl Cross, Bob Greenaway, Peter Halpin, Randy Kay, Andrew Knox, Paul Lewis, Steve Machin, Kel Rogers, Dal Skirving, Tony Simcox, Jon Stoddart, Ashley Tacey, Grant Tanner. |
| 1990-91 | Clinton Kempnich (C), Paul Amos, Gill Chapman, Les Dawes, Tony Dudgeon, Lindsay Hutley, Steve Lawler, Mark Mills, Col Murphy, Ross Perrett, Peter Sherman, Jon Stoddart, Shane Toon, Ken Williams. |
| 1991-92 | Clinton Kempnich (C), Lee Carseldine, Gill Chapman, Roland Cowles, Les Dawes, Matthew Hill, Lindsay Hutley, Paul Lewis, Gary Martin, Ross Perrett, Rohan Rainbow, Adrian Raven, Jon Stoddart, Shane Toon. |
| 1998-99 | Jon Stoddart (C, No. 1 team), Geoff Acton (V/C), Rob Boiston, Phil Crouch, Sean Hunter, Theon Kimball, Matthew Law, Grant Mitchell, Aaron Moore, Luke Nikolovski, Martin Silec, Shane Toon, Jason Watts, Craig Weatherley. Scorer: Noel Bolton. |
| 2000-01 | Jon Stoddart (C, No. 1 team), Geoff Acton (V/C), Rob Boiston, Brent Crooks, Phil Crouch, Bruce Dewar, Doug Fitzgerald, Sean Hunter, Jay Jeha, Matthew Law, Bernie Sheehan, Matthew Tucker, Craig Weatherley. Scorer: Noel Bolton. |
| 2001-02 | Clinton Kempnich (C, No. 1 team), Stewart Barlow, Niven Bawden, Brendon Boyd, Michael Dudgeon (V/C), Doug Fitzgerald, Matthew Francis, Michael Johnson, Nathan Lloyd, David Marriott, Scott Martin, Clint Matthews, Dean Reeves, Trent Scott, Michael Shinnick, Alex Short. |
| 2003-04 | Clinton Kempnich (C, No. 1 team), Corey Baker, Brendon Boyd, Michael Dudgeon (V/C), Malcolm Francke, Luke Holmes, Jacob Hughes, Troy Green, Daryl Keast, Clint Matthews, Luke Nikolovski, Dean Reeves, Michael Shinnick, Scott Wood. |
| 2004-05 | Michael Dudgeon (C, No. 1 team), Brendon Boyd, Malcolm Francke, Justin Garrett, Stephen Grummitt, Bennett Hodges, Clinton Kempnich, Rod Lennon, Brett Neill, Luke Nikolovski, Dean Reeves, Michael Shinnick. |
| 2005-06 | Matthew Tucker (C, No. 1 team), Nick Condon, Mitchell Elmes, Brendan Foote, Adam Gray, Jay Jeha, Tony Johnson, Theon Kimball, Peter King, Matthew Law, Charlie Moncada, Justin Street. |
| 2006-07 | Michael Dudgeon (C, No.2 team), Martin Blackman, Brendon Boyd, Daniel Burgess, Jason Burke, Bob Donker, Justin Garrett, Mark Jones, Clinton Kempnich, Nathan Millard, Dean Reeves, Phil Saxby, Michael Shinnick. |
| 2014-15 | Mark Jones (C), Corey Baker, Laurie Bristow, Bob Donker, Nicholas Ephraims, Trent Jones, Alex Lynch, Brock McLachlan, Nick Ryall, Alex Thompson, Lachlan Tindall, Matthew Walter. |
| 2015-16 | Bob Donker (C), Martin Blackman, Sam Cousar, Nicholas Ephraims, William Kruip, Trent Jones, Lachlan McRae, Liam Petersen, Nick Ryall, Matthew Shallcross, Alex Thompson, Xavier Thornton, Lachlan Tindall, Michael Toolis. |
| 2017-18 | Bob Donker (C), Reece Andrews, Kaidyn Brown, Harry Collier, Patrick Cotter, Keaghan Cronin, Rory Johnston, Daniel Larke, Kuyen Lewis, Nick McGill, Timothy O'Rourke, Mitchell Pickford, Xavier Thornton, Mitchell Van Homrigh, Harry Wilmington. |

FOURTH GRADE ONE DAY LIMITED OVERS CHAMPIONSHIPS

| 2019-20 | Bob Donker (C), Jed Brisbane, Kaidyn Brown, Tobyn Burvill, Tom Collier, Patrick Cummins, Josh Durkin, Cameron Farrell, Matthew Kennedy, Daniel Larke, Cooper Mackie, Lachlan McCrae, Josh O'Neill, Tom Pappalardo, Lewis Robinson, Nick Ryall, Brodie Saw, Mitch Stubbings, James Wallington, Hugh Weibgen, Hayden Whyte, Harry Wilmington. |
|---------|---|
|---------|---|

FIFTH GRADE PREMIERSHIPS

| 1979-80 | 5 th (2) Team: Geoff Fitzpatrick (C), Chris Battersby, Doug Campbell, Dave Carter, Roland Cowles, Ross Eagles, Mark Irwin, Richard Johnston, Peter Langley, George Leigh, Steve Machin, Tony Marrinan, Kel Rogers, Tony Simcox, Mark Stegman, Kevin Tuite. |
|---------|---|
| 1988-89 | Kevin Tuite (C), Dan Bolton, Bruce Carroll, Wayne Hamburger, Andrew Hamilton, Terry Hicks, Tony Hughes, Andrew James, Randy Kay, Peter Kent, Robert Mills, Jason Shears, Shane Toon, Rod Venn, Paul Whybird. |
| 1990-91 | Kel Rogers (C), Bruce Carroll, Rob Crawford, Wayne Hamburger, Brett Irwin, Mark Irwin, Andrew James, Peter Kent, Col Murphy, Andrew Puller, Peter Sherman, Adrian Raven, Shane Toon. |
| 1991-92 | Mark Irwin (C), Scott Adlington, Bruce Carroll, Martin Chulov, Rob Crawford, Wayne Hamburger, Brett Irwin, Peter Kent, Paul Owen, Rohan Rainbow, Adrian Raven, Russell Reinikka, Kel Rogers, Shane Toon, Lindsay Trigar, Jason Voll, Ken Williams. |
| 1993-94 | Brett Irwin (C), Brendan Boyd, Bruce Carroll, Adrian Coolwell, Michael Dudgeon, Brook Fairbairn, Damian Hickey, Gary Martin, John McBrien, Tony Micallef, Aaron Raadschelders, Steven Rankine, Michael Shinnick, Jason Voll. |
| 1995-96 | Damian Hickey (C), Phil Crouch, Les Dawes, Bruce Dewar, Michael Francis, Sean Hunter, Brett Irwin, Tony Micallef, Peter Nicholson, Joe Petrie, Steven Rankine, Michael Richardson, Kel Rogers, Murray Smith, Shane Toon, Jason Voll. |
| 2003-04 | Matthew McFadden (C), Leigh Birrell, Jason Burke, Brad Griggs, Leigh Hillier, Paul Kennedy, Michael Macionis, Derek Meggitt, Nathan Millard, Brett Price, Jared Robinson, Shane Toon, Jason Voll. |
| 2009-10 | James O'Connor (C), Martin Blackman, Michael Blinkhoff, Sam Byrne, Tom Cramb, Patrick Hanrahan, Steve Hayes, Grant Jennings, Shane Kelly, Matthew McFadden, Tim O'Rourke, Cameron Skinner, Alex Thompson. |
| 2014-15 | Jim Whyte (C), Harrison Beath, Jake Coolwell, Sam Cousar, Emmanuel Etheridge, Jacob Horswill, William Kruip, Kuyen Lewis, Matthew McFadden, Craig Pereira, Ashwin Raj, Chris Robinson, Kasper Rubin, Cameron Skinner, Danny Tarabay, Oliver West, Donal Whyte. |
| 2016-17 | Cameron Skinner (C), Brodie Saw, Daniel Larke, Nathan Francis, Ajay Samvedi, Daniel Cook, Patrick Cotter, Kaidyn Brown, Harry Collier, Harry Wilmington, James Wallington, Fergus Rees, William Garske, Hayden Whyte, Adam Ball, James Whyte. |
| 2017-18 | Cameron Skinner (C), Lachlan Adams, Martin Blackman, Daniel Cook, Stephen Gill, Anthony Horgan, Matthew Kennedy, Kuyen Lewis, Christian Murphy, Tom Pappalardo, Fergus Rees, Brodie Saw, Christopher Sharpe, James Wallington, Harry Wilmington. |

FIFTH GRADE ONE DAY LIMITED OVERS CHAMPIONSHIPS

| 2020-21 | Anthony Horgan (C), Connor Bauman, Nicholas Bradford, Harry Carroll, Patrick Cummins, Jared D'Roza, Matthew Gant, Josh Gittins, |
|---------|---|
| | Patrick Horgan, , Angus Tolhurst, Janu Varatharajan, Cameron Willis, Marcus Zipf. |

SIXTH GRADE PREMIERSHIPS

| 1992-93 | Mark Irwin (C), Brendan Boyd, Bruce Carroll, Michael Holmberg, Steve Janes, Clinton Kempnich, Peter Kent, Tony Micallef, Greg Minns, Matthew Ogilvie, Paul Owen, Adrian Raven, Jason Voll. |
|---------|--|
| 2012-13 | 6 th (1) Team: John Thompson (C), Brendan Badenhorst, Michael Blinkhoff, Sam Byrne, Mitchell Elmes, Matthew Friend, Lachlan Mitchell, Haydon Thompson, James Tippelt, Ian Vallely, Sam Wildermuth, Brett Wilson. |
| 2013-14 | 6 th (1) Team: Clinton Kempnich (C), Adam Ball, Jackson Beath, Martin Blackman, Laurie Bristow, Sam Cousar, Jai Lembryk, Matthew McFadden, Don Mander, Jake Menot, Blyton Pendergast, Michael Shinnick, Lachlan Tindall, Brett Wilson. |
| 2014-15 | 6 th (2) Team: Jon Malone (C), James Alexander, Jarvis Black, Jadyn Bowe, Gavin Brown, Kaidyn Brown, Ryan Brown, Patrick Chorley, Jake Coolwell, Mitchell Farley, Lachlan Kirk, David Mackie, James O'Connor, Chris Robinson, BP Shannon, Matthew Taylor, Harry Wilmington, Brett Wilson. |
| 2015-16 | 6th (2) Team: Jon Malone (C), Adam Ball, Jadyn Bowe, Gavin Brown, Kaidyn Brown, Ryan Brown, Ben Fitzgerald, Lachlan Kirk, Samuel Kirk, Matt McFadden, Blake Micaleff, James O'Connor, Tom Pappalardo, Chris Robinson, Ben Shannon, Matthew Taylor, Simon Tolhurst, Callum Zipf. |
| 2017-18 | 6 th (1) Team: Clinton Kempnich (C), Brendan Badenhorst, Martin Blackman, Harrison Beath, Rory Campbell, James Durkin, James Hicks, Sam Hicks, Matthew Kennedy, Matthew McFadden, Conor Rees, Stuart Rees, Michael Shinnick, Stuart Wilkinson. |
| 2018-19 | 6 th (1) Team: Clinton Kempnich (C), Brendan Badenhorst, Kyle Coleman, Thomas Conway, Matthew Friend, James Durkin, James Hicks, Sam Hicks, Hugh Leeson-Smith, Matthew McFadden, Thomas Magee, Conor Rees, Fergus Rees, Hugo Rees, Michael Shinnick, Palam Singh, Stuart Wilkinson. |
| 2022-23 | 6th (1) Team: Fergus Rees (C), Alex Balston, Ted Challenor, Matthew Gant, Max Hrstich, Harry Hunter, Clinton Kempnich, Conor Rees, Stuart Rees, Jude Seton, Elliott Shepherd, Thomas Small, Brett Sweeney, Joshua Tazzyman, Thomas Wex. |

SUB DISTRICTS / WAREHOUSE GRADES PREMIERSHIPS

| 1997-98 | C1 Sub Districts Grade: Mark Irwin (C), Kevin Tuite (V/C), Graeme Currie, Shayne French, Wayne Hamburger, Matt Hobson, Peter Kent, Peter Lynch, Ken McKay, Ewan Macpherson, Mark Ryan, Paul Stout, Tony Moore (Scorer). |
|---------|---|
| 2001-02 | B2 Sub Districts Grade: Mark Irwin (C), Graeme Currie, Bruce Dewar, Steve Farley, Wayne Hamburger, Mark Harvey, Bob Jones, Peter Kent, Peter Lynch, Ken McKay, Dale Moorhouse, Murray Smith, Kevin Tuite. |
| 2003-04 | B1 Sub Districts Grade: Mark Irwin (C), Rob Bailey, Graeme Currie, Bruce Dewar, Steve Farley, Wayne Hamburger, Mike Holmberg, Peter Kent, Peter Lynch, Dave Mackie, Ken McKay, Dale Moorhouse, Kevin Tuite. |
| 2012-13 | C1 Sub Districts Grade: David Phillips (C), Craig Baldwin, Harrison Beath, Jaydn Bowe, James Boyd, Scott Farraway, Tom Gibson, Mark Horswill, Ross Maslin, Jon Malone, Aaron Randall, Peter Randall, Chris Sheehan, Peter Sherman. |
| 2012-13 | C3 Sub Districts Grade: Mark Irwin (C), Jamie Alexander, Les Dawes, Bruce Dewar, James Hine, Ross Irwin, Bob Jones, Peter Lynch, Dave Mackie, Jack O'Brien, Kevin Tuite, Kyle Tuite, Harry Watson. |
| 2013-14 | C3 Sub Districts Grade: Mark Irwin (C), Jamie Alexander, Craig Baldwin, James Hine, Anthony Horgan, Stephen Hurn, Ross Irwin, Peter Lynch, David Mackie, Zeke Pendergast, Kyle Tuite. |
| 2016-17 | B3 Sub Districts Grade: Mark Irwin (C), Greg Carlson, David Mackie, Anthony Horgan, Kyle Tuite, Leslie Dawes, Patrick Horgan, Peter Lynch, Zeke Pendergast, Andrew Lanning, Thomas Copley, Leigh Warner, James Alexander. |
| 2017-18 | C1 Sub Districts Grade: Greg Carlson (C), Thomas Andersen, Rob Bailey, LA Bembrick, Manav Chhabra, Bruce Crawford, James Durkin, Joshua Gittins, Callum Hayes, Thomas Jolly, Finlay King, Ethan Lehmann, Parth Mehta, Allan Meincke, Krishna Nair, Sean Scott-Burrows, Peter Sherman, Jack Warren |

UNDER 18 GRADE PREMIERSHIPS

| 1955-56 | Nev Barber (C), Don Barber, T. Dawson, Ron Dempster, Roy Hemsley, Peter Kerr, Dennis Loel, Geoff Mackenzie, Greg Petrie, Jim Punchard, B Thompson, Brian Warlow. |
|---------|---|
| 1973-74 | Noel Bolton (C), Paul Bolton, Peter Chatman, Robert Forster, Jamie Herbert, David Hislop, Steve McEwan, Ross Perrett, Graham Power, Greg Power, Graham Taggart, Mike Weir, Greg Ball (12 th man). Coach: Noel Bolton. |
| 1981-82 | Steve Barnard & Alan Hooper (shared Captaincy), David Cottee, Craig Engstrom, Steve Forsyth, Jim Flynn, Mike Holmberg, Brett Irwin, Wayne Iszlaub, Michael Johnson, Cameron Leggat, Paul Lewis, Jim Moore, Mark Moschella, Jon Stoddart. Coach: Col Leggat. |
| 1991-92 | Dylan Dearing, Kane Kersnovske & Dean Reeves (shared Captaincy), Lee Carseldine, Nathan Davidson, Michael Dudgeon, Scott Edge, Brett Lewis, Wayne McDougall, Peter Nicholson, Scott Read, Matthew Robertson, Danny Russell. Coach: David Walker. |
| 1999-00 | Brent Crooks (C), Corey Baker, Nathan Burridge, Dean Butt, Chris Fitzgerald, Skie Hanifan, Kiel Harvey, David Hooper, Andrew Imrie, Michael Kling, Michael Macionis, Andrew Marriott, Adin Townsley. Coach: David Walker. |

UNDER 19 GRADE CHAMPIONSHIPS

| 1971-72 | Keith Bedford, Lindsay Bell, John Bourke, Greg Cooper, John Gamble, Peter Halpin, Gary Kruger, R. Mackie, Phil McMurdo, John Meldrum, John Petrie, Russell Squires, Bob Toovey. |
|---------|--|
| 1981-82 | Bruce Clarke (C), Steve Barnard, Errol Harris, Mike Holmberg, Alan Hooper, Andrew Kerr, Peter McPhee, Scott Meredith, Jim Moore, Steve Perkins, Jon Stoddart, Richard Williamson. |
| 1985-86 | Geoff Foley (C), Paul Carew, Martin Denholm, Paul Graham, Rick Heilbronn, David Khan, Stuart Law, Martin Leggat, Nick Pearce, Gavin Robins, John Waldron, David Walker, Ian Williamson. |
| 1988-89 | Gavin Robins (C), Geoff Acton, Richard Anderson, Paul Davis, Simon Dent, Brent Durham, Nathan Eiby, Scott Hancock, Matthew Hayden, R. McClennan, Mark Norris, Chris Readdy. |
| 1991-92 | Dean Rauchle (C), Paul Amos, Lee Carseldine, Damien Cuddihy, Tony Dudgeon, Michael Dudgeon, Scott Edge, Kane Kersnovske, Brett Lewis, Wayne McDougall, Peter Nicholson, Dean Reeves, Brendan Shinnick, Ken Williams. |
| 2021-22 | Zanden Jeh (C), Tom Collier, Paul Draheim, Ethan Du Payne, Nathan Harding, John Joyce, Cooper Mackie, Connor Nowlan, Charles Thomas, Flynn Thomasson, Callum Vidler, Hugh Weibgen, Cameron Willis, Harry Carroll. |
| 2022-23 | Hugh Weibgen (C), Harry Carroll, Ethan Du Payne, Callum Galvin, Sam Hadfield, Ryan Harten, Saxon Jeh, John Joyce, Cooper Mackie, William Nickelson, Connor Nowlan, Archie Ramanathan, Charlie Thomas, Callum Vidler, Joshua Welsh, Cameron Willis. |

LEGENDS T20 CHAMPIONSHIPS

| 2012-13 | Gavin Brown (C), Murray Bragg, Tony Brown, Adrian Coolwell, David Cottee, Owen Gilchrist, Chris Lanagan, Grant Mitchell, Mark Norris, Heath Pedrola, Darin Turner. Scorer: Pat Culpan | | | | |
|---------|--|--|--|--|--|
| 2014-15 | Owen Gilchrist (C), Richard Anderson, Gavin Brown, Tony Brown, David Cottee, Tony Dudgeon, Chris Lanagan, Jason Maddox, Grant Mitchell, Mark Norris, Darin Turner. Scorer: Alison Brown | | | | |
| 2017-18 | Chris Lanagan (c), Gavin Brown, Owen Gilchrist, Matt Du Payne, Richard Anderson, David Cottee, Grant Mitchell, Tony Brown, Darin Turner, Brett Neill, Jeff Mays, Stuart Law, Paul Whybird Scorer: Pat Culpan | | | | |
| 2018-19 | Chris Lanagan (c), Gavin Brown, Owen Gilchrist, Matt Du Payne, Richard Anderson, David Cottee, Grant Mitchell, Tony Brown, Darin Turner, Tony Dudgeon, Trent Scott. Scorer: Pat Culpan | | | | |

OPEN AGE GRADE – ZONE WINNER

| 1997-98 | Michael Jeh (C) (5), Richard Anderson (2), Tony Brown (6), Bruce Dewar (2), Tony Dudgeon (4), John Dieckman (3), Andrew Forbes (2), Steven Fryer (2), David Khan (2), Matthew Law (6), Trent Scott (6), Ross Shaw (2), Tim Stokes (2), Andrew Wetson (5), Craig Weetherlay (2) |
|---------|--|
| 1997-98 | Andrew Forbes (2), Steven Fryer (2), David Khan (2), Matthew Law (6), Trent Scott (6), Ross Shaw (2), Tim Stokes (2), Andrew Watson (5), Craig Weatherley (2). |

Note – This competition was run in 1997/98 only, as a replacement of the Under 19 competition with its goal to provide one day cricket for lower Grade players. Valley won 4 of the 6 matches played. The players listed above participated in 2 or more matches.

<u>UNDER 16/17 LORD'S TAVERNERS GRADE – NORTH ZONE WINNER</u>

| 1995-96 | Matthew Smith (C), Andrew Barlow, Daniel Beer, Matthew Law, Anthony Mathison, Joel Popplewell, Cameron Proudlove, Martin Raadschelders, Jared Robinson, Martin Silec, Michael Vincenzi, Drew Viney. Coach: Roger Fryer. |
|---------|--|
| 2000-01 | Robert Mackay (C), Mitchell Barnaba, Sam Cooper, Adam Dimarco, Chris Fitzgerald, Brendan Garlick, Andrew Greig, Jacob Hughes, Sean Purvis, Chris Raimondi, Michael Robinson, Ashley Street, Scott Wood, Lachlan Zangari. Coach: David Walker, Assistant Coaches: Ian Reeves & Peter Drinnen. |

"SCHOOLBOY GRADE"

| 195 | 58-59 | Ron Barber, R Brown, Ronald Clark, Ian Dempster, Alan Green, C Green, Robert Green, Kerry Marr, Peter Morish, K Oliver, Ken Schmidt, G Ure, R Ure. |
|-----|-------|---|
| 196 | 61-62 | Greg Graham (C), Neil Campbell, W Dickenson, Lloyd Graham, Alan Green, Bill Markwell, Jeff Oliphant, Don Peele, G Slater, Ross Straughan, J Whitlock. |

WOMEN'S FIRST GRADE PREMIERSHIPS

| 1994-95 | Vanessa Pickering (C), Sharyn Bow, Maryanne Brandon, Rae Dower, Liz Hutchinson, Ralee Inglis, Renee Lee, Louise O'Moore, Kellie Rich, Linda Scott, Karen Shaw, Sue Woolway. | | | | | | |
|---------|--|--|--|--|--|--|--|
| 1995-96 | Vanessa Pickering (C), Sharyn Bow, Maryanne Brandon, Monica Brogan, Rae Dower, Renee House, Janine McPhee, Louise O'Moore, Kellie Rich, Linda Scott, Karen Shaw, Lisa Weller, Sue Woolway. | | | | | | |
| 1996-97 | Vanessa Pickering (C), Maryanne Brandon, Suzanne Cramp, Rae Dower, Kim Fazackerley, Glenda Hall, Kellie Rich, Linda Scott, Lisa Weller, Sue Woolway. | | | | | | |
| 2021-22 | Lexie Muller (C), Eden Colen, Christina Coulson. Sianna Ginger, Abby Harris, Mikayla Hinkley, Kira Holmes, Shriya Naidu, Georgia Prestwidge, Zoha Siddiqi, Jordan Spilsbury, Eleanor Swanepoel. Lucinda Bourke, Annaliese Childs, Ella Harvey, Holly Hogan. Sierra Jeh, Meghan McCartney, Leteysha Randall, Zita Varatharajan. | | | | | | |

WOMEN'S SECOND GRADE PREMIERSHIPS

| 1983-84 | 1983-84 Nicole Irwin (C), Trudy Campbell, Jane Ellis, Beryl Fisher, Susan Hislop, Dianne Huckstadt, Jodie Irwin, Bernadine Melbourne, Gerardine Moloney, Julie O'Brien, Jenny Perrett, Janet Pickstone, Fran Tiel. | | | |
|---------|--|--|--|--|
| 1985-86 | Diane Huckstadt (C), Mary Ann Connell, Beryl Fisher, Karen Griffin, Vicki Josephs, Trish Kavanagh, Sharon Mills, Julie O'Brien, Maree Stephenson, Fran Tiel, Angie Van Eyk. | | | |

TOP 20 ALL TIME RUN SCORERS

| | Player | Matches | Innings | Not Outs | 100s | Best Score | Runs | Average |
|----|---------------|---------|---------|-------------|------|---------------|-------|---------|
| 1 | GC Brown | 416 | 489 | 27 | 20 | 164 | 13887 | 30.06 |
| 2 | WG Chapman | 390 | 450 | 66 | 10 | 207* | 10301 | 26.83 |
| 3 | RP Easton | 373 | 458 | 47 | 4 | 195 | 10147 | 24.69 |
| 4 | JT Harten | 280 | 366 | 45 | 15 | 204* | 9221 | 28.73 |
| 5 | LA Dawes | 319 | 372 | 49 | 9 | 146* | 9140 | 28.30 |
| 6 | ML Dudgeon | 284 | 347 | 23 | 3 | 168 | 8537 | 26.35 |
| 7 | DM Khan | 339 | 358 | 41 | 7 | 142 | 8179 | 25.80 |
| 8 | AB Henschell | 213 | 225 | 40 | 11 | 218 | 7759 | 41.94 |
| 9 | AK Dudgeon | 239 | 281 | 28 | 13 | 196 | 7611 | 30.08 |
| 10 | BJ Irwin | 234 | 300 | 15 | 8 | 178 | 7200 | 25.26 |
| 11 | ML Shinnick | 324 | 336 | 37 | 4 | 137 | 6942 | 23.22 |
| 12 | LA Carseldine | 172 | 189 | 28 | 17 | 162* | 6814 | 42.32 |
| 13 | MB Irwin | 510 | 498 | 92 | 3 | 127 | 6685 | 16.47 |
| 14 | AJ Brown | 244 | 288 | 22 | 4 | 132 | 6683 | 25.12 |
| 15 | TG Irvine | 175 | 206 | 28 | 12 | 210 | 6564 | 36.88 |
| 16 | JM Stoddart | 263 | 319 | 40 | 2 | 127 | 6519 | 23.37 |
| 17 | WR Hamburger | 211 | 243 | 45 | 7 | 151 | 6082 | 30.72 |
| 18 | LPD O'Connor | 71 | 167 | 27 | 16 | 189 | 6073 | 43.38 |
| 19 | RD Haupt | 232 | 322 | 40 | 3 | 151 | 5851 | 20.75 |
| 20 | AA Coolwell | 219 | 260 | 24 | 3 | 111* | 5780 | 24.49 |

TOP 20 ALL TIME WICKET TAKERS

| | Player | Matches | Overs | Mdns. | Runs | Wkts. | Best Bowling | 5 Wickets or More | Average |
|----|--------------|---------|--------|-------|-------|-------|-----------------|----------------------|---------|
| 1 | CF Kempnich | 472 | 5569 | 1619 | 13381 | 936 | 8-83 | 11 | 14.30 |
| 2 | MB Irwin | 510 | 4037 | 1004 | 10866 | 649 | 8-43 | 0 | 16.74 |
| 3 | RG Perrett | 283 | 4415 | 1149 | 11835 | 635 | 7-18 | 0 | 18.64 |
| 4 | RAJ Anderson | 256 | 4337.2 | 1168 | 11652 | 574 | 8-9 | 2 | 20.30 |
| 5 | FM Francke | 214 | 3765 | 766 | 11139 | 558 | 8-66 | 1 | 19.96 |
| 6 | MPW Jeh | 297 | 4499.5 | 1277 | 11615 | 524 | 7-24 | 5 | 22.17 |
| 7 | ST Janes | 177 | 3083 | 797 | 8482 | 514 | 8-35 | 0 | 16.50 |
| 8 | DJ Mackie | 165 | 2162.1 | 530 | 5517 | 508 | 8-69 | 21 | 10.86 |
| 9 | GK Moore | 247 | 3824 | 808 | 11548 | 506 | 7-31 | 0 | 22.82 |
| 10 | WE Nolan | 250 | 2332 | 289 | 8740 | 505 | 9-27 | 0 | 17.31 |
| 11 | FA Vidler | 225 | 2273 | 326 | 8177 | 486 | 8-30 | 0 | 16.83 |
| 12 | JW McLaren | 118 | 1009 | 157 | 4274 | 483 | 9-34 | 0 | 8.85 |
| 13 | CR Leggat | 259 | 2691 | 445 | 9470 | 479 | 7-38 | 0 | 19.77 |
| 14 | DW Langdon | 165 | 2032 | 348 | 7033 | 450 | 8-31 | 0 | 15.63 |
| 15 | J Voll | 264 | 2399.4 | 565 | 6612 | 449 | 9-24 | 5 | 14.73 |
| 16 | DK Hickey | 214 | 2801 | 932 | 6340 | 444 | 8-14 | 0 | 14.28 |
| 17 | LS Jones | 197 | 1518 | 133 | 5941 | 418 | 7-29 | 0 | 14.21 |
| 18 | SW Ayres | 102 | 280 | 17 | 5304 | 404 | 9-14 | 0 | 13.13 |
| 19 | KR Rogers | 254 | 2512 | 521 | 7310 | 402 | 8-72 | 0 | 18.18 |
| 20 | DR Turner | 157 | 2698.1 | 668 | 8058 | 388 | 8-34 | 3 | 20.77 |

| | OI ZUILL IIIV | IL CITT | |
|----|--------------------|---------|---------|
| | Name | Matches | Catches |
| 1 | WG Chapman | 390 | 346 |
| 2 | ML Shinnick | 324 | 317 |
| 3 | BM Shinnick | 150 | 257 |
| 4 | RA Cowles | 219 | 246 |
| 5 | GC Brown | 416 | 239 |
| 6 | TR Mitchell | 149 | 229 |
| 7 | ML Dudgeon | 284 | 206 |
| 8 | MB Irwin | 510 | 201 |
| 9 | MT Jones | 168 | 197 |
| 10 | AA Lockhart-Krause | 205 | 195 |
| | KR Rogers | 254 | 195 |
| 12 | DM Khan | 339 | 187 |
| 13 | LA Dawes | 319 | 182 |
| 14 | CF Kempnich | 472 | 178 |
| | PN Crouch | 111 | 178 |
| 16 | KG Tuite | 329 | 177 |
| 17 | WR Hamburger | 211 | 172 |
| 18 | LD Pfeffer | 116 | 169 |
| 19 | IC Vallely | 125 | 166 |
| 20 | GJ Madders | 118 | 165 |
| | BC Marrinan | 181 | 165 |

TOP 20 ALL TIME CENTURIES

| 10 | I ZU ALL IIIVII | | KILS |
|----|-----------------|---------|------|
| | Player | Matches | 100s |
| 1 | GC Brown | 416 | 20 |
| 2 | LA Carseldine | 172 | 17 |
| 3 | LPD O'Connor | 71 | 16 |
| 4 | JT Harten | 280 | 15 |
| 5 | ML Hayden | 89 | 14 |
| | RM Levy | 49 | 14 |
| 7 | AK Dudgeon | 239 | 13 |
| 8 | TG Irvine | 175 | 12 |
| | LD Pfeffer | 116 | 12 |
| 10 | AB Henschell | 213 | 11 |
| | NJ Kruger | 131 | 11 |
| 12 | AJ Gode | 168 | 10 |
| | WG Chapman | 390 | 10 |
| 14 | KE Dudgeon | 146 | 9 |
| | LA Dawes | 319 | 9 |
| | KC Wessels | 32 | 9 |
| 17 | CM Ephraims | 101 | 8 |
| | BJ Irwin | 234 | 8 |
| | GD Jennings | 106 | 8 |
| | JB Neill | 95 | 8 |
| | JD Wildermuth | 127 | 8 |

TOP 20 ALL TIME CATCHES TOP 20 ALL TIME STUMPINGS

| | Player | Matches | Stumpings |
|----|--------------|---------|-----------|
| 1 | ML Shinnick | 324 | 60 |
| 2 | LPD O'Connor | 71 | 55 |
| 3 | RA Cowles | 219 | 50 |
| 4 | RF Whiting | 115 | 44 |
| 5 | GJ Madders | 118 | 43 |
| 6 | TR Mitchell | 149 | 41 |
| 7 | RC Dempster | 74 | 38 |
| 8 | PD Kent | 176 | 36 |
| 9 | MT Jones | 168 | 33 |
| 10 | WG Chapman | 390 | 30 |
| 11 | AN Bolton | 50 | 29 |
| 12 | PC Owen | 58 | 28 |
| 13 | IHW Schwenke | 0 | 27 |
| | W Duncan | 1 | 27 |
| 15 | G Graham | 68 | 26 |
| | K Marr | 14 | 26 |
| 17 | DR Waddell | 125 | 24 |
| | J Snape | 70 | 24 |
| 19 | PW Nilon | 24 | 23 |
| 20 | IC Vallely | 125 | 22 |
| | RP Kay | 128 | 22 |

TOP 20 ALL TIME MATCHES

| | Player | Matches |
|----|-------------|---------|
| 1 | MB Irwin | 510 |
| 2 | CF Kempnich | 472 |
| 3 | GC Brown | 416 |
| 4 | WG Chapman | 390 |
| 5 | RP Easton | 373 |
| 6 | DM Khan | 339 |
| 7 | KG Tuite | 329 |
| 8 | ML Shinnick | 324 |
| 9 | LA Dawes | 319 |
| 10 | MPW Jeh | 297 |
| 11 | ML Dudgeon | 284 |
| 12 | RG Perrett | 283 |
| 13 | JT Harten | 280 |
| 14 | KIR McKay | 274 |
| 15 | C Hoy | 267 |
| 16 | J Voll | 264 |
| 17 | PF Lynch | 263 |
| | JM Stoddart | 263 |
| 19 | CR Leggat | 259 |
| 20 | MG McFadden | 257 |

MOST MATCHES IN EACH GRADE

| Grade | Player | Matches |
|--------------------------------|------------------------|---------|
| First Grade | JT (Jim) Harten | 234 |
| First Grade One Day | LA (Lee) Carseldine | 73 |
| First Grade T20 | AJ (Andrew) Gode | 77 |
| Second Grade | RAJ (Richard) Anderson | 142 |
| Second Grade One Day | J (Jacques) Badenhorst | 29 |
| Second Grade T20 | J (Jacques) Badenhorst | 34 |
| Third Grade | DM (David) Khan | 175 |
| Fourth Grade | JM (Jon) Stoddart | 151 |
| Fifth Grade | MG (Matt) McFadden | 120 |
| Sixth Grade | CF (Clinton) Kempnich | 234 |
| Sub Districts/Warehouse | KIR (Ken) McKay | 273 |
| Sub Districts One Day | JW (Josh) Durkin | 27 |
| Sub Districts T20 Competiton | CD (Callum) Atchison | 20 |
| Legends T20 | OS (Owen Glchrist | 39 |
| | CJ Chris Lanagan | 39 |
| Over 40 Grade | JM (Jon) Stoddart | 73 |
| Under 19 Grade (Men) | JE (John) Bourke | 26 |
| Under 18 Grade | DE (Don) Barber | 43 |
| Under 16/17 Grade | HD (Hugh) Weibgen | 24 |
| | HR (Harry) Frost | 24 |
| "Schoolboy" Grade | GR (Gary) Kruger | 30 |
| Women's First Grade | CR (Christina) Coulson | 131 |
| Women's Second Grade | CN (Christie) Lewis | 91 |
| Under 19 Grade (Women) | EG (Ella) Harvey | 8 |
| Youth Girls (Paul Pink Shield) | AL (Alyssa) Tinetti | 14 |

ALL TIME RECORDS

FIRST GRADE BATTING - 1000 RUNS

| | T. TT/Y | JI UK | | JAIII | - 1000 KUNS | | | Τ~ - | |
|----|--------------------|---------|---------|----------|-------------|------------|------|---------|---------|
| | Player | Matches | Innings | Not Outs | 100s | Best Score | Runs | Average | Cap No. |
| 1 | AB Henschell | 213 | 225 | 40 | 11 | 218 | 7759 | 41.94 | 538 |
| | | | | | | | | | |
| 2 | JT Harten | 234 | 308 | 34 | 11 | 140 | 7452 | 27.2 | 311 |
| 3 | LPD O'Connor | 71 | 167 | 27 | 16 | 189 | 6073 | 43.38 | 156 |
| 4 | GT Gray | 171 | 212 | 29 | 6 | 128 | 5591 | 30.55 | 456 |
| 5 | LA Carseldine | 130 | 145 | 23 | 16 | 162* | 5405 | 44.30 | 620 |
| 6 | KE Dudgeon | 146 | 177 | 30 | 9 | 128* | 4933 | 33.56 | 483 |
| | | | | | | | | | |
| 7 | AJ Gode | 140 | 160 | 15 | 10 | 153 | 4705 | 32.45 | 667 |
| 8 | RM Levy | 49 | 117 | 11 | 14 | 243 | 4580 | 43.21 | 226 |
| 9 | RP Easton | 194 | 242 | 31 | 0 | 94 | 4568 | 21.65 | 391 |
| 10 | AB Mossop | 8 | 184 | 18 | 7 | 153 | 4391 | 26.45 | 230 |
| | | | | | | | | | |
| 11 | LD Pfeffer | 113 | 131 | 7 | 11 | 158 | 4306 | 34.73 | 680 |
| 12 | RD Haupt | 167 | 222 | 28 | 1 | 135 | 3963 | 20.43 | 299 |
| 13 | NJ Kruger | 86 | 103 | 8 | 9 | 206 | 3840 | 40.42 | 636 |
| 14 | TG Irvine | 114 | 136 | 18 | 3 | 170* | 3686 | 31.24 | 629 |
| 15 | | 71 | 79 | 11 | 11 | | | | |
| | ML Hayden | | | | | 187 | 3685 | 54.19 | 591 |
| 16 | KLM Mossop | 72 | 213 | 37 | 1 | 113* | 3601 | 20.46 | 208 |
| 17 | CM Ephraims | 96 | 110 | 8 | 6 | 145 | 3561 | 34.91 | 573 |
| 18 | GM Egan | 103 | 131 | 20 | 4 | 161* | 3395 | 30.59 | 431 |
| 19 | | 107 | | | 2 | | | | |
| | HT Pedrola | | 129 | 10 | | 138 | 3040 | 25.55 | 614 |
| 20 | BM Shinnick | 105 | 122 | 10 | 5 | 202 | 2828 | 25.25 | 616 |
| 21 | JH Beath | 100 | 106 | 3 | 2 | 112 | 2827 | 27.45 | 695 |
| 22 | NJ King | 95 | 114 | 10 | 1 | 105 | 2783 | 26.76 | 436 |
| 23 | JM Walker | 74 | 88 | 14 | 6 | 177 | 2745 | 37.09 | 569 |
| | | | | | | | | | |
| 24 | JW McLaren | 118 | 155 | 16 | 1 | 109* | 2691 | 19.36 | 76 |
| 25 | CF Morgan | 74 | 104 | 7 | 3 | 258* | 2674 | 27.57 | 9 |
| 26 | WA Blackstock | 97 | 137 | 13 | 1 | 101* | 2568 | 20.71 | 3 |
| 27 | PW Muspratt | 113 | 125 | 18 | 1 | 113 | 2554 | 23.87 | 466 |
| | ML Robins | | | | | 127* | | | |
| 28 | | 62 | 86 | 5 | 1 | | 2469 | 30.48 | 405 |
| 29 | DF Simpson | 117 | 143 | 18 | 0 | 98 | 2454 | 19.63 | 314 |
| 30 | GI Foley | 76 | 89 | 9 | 5 | 146 | 2422 | 30.28 | 566 |
| 31 | SW Ayres | 102 | 121 | 6 | 0 | 81 | 2421 | 21.05 | 133 |
| 32 | JD Wildermuth | 75 | 74 | 9 | 5 | 153* | 2408 | 37.05 | 690 |
| | | | | | | | | | |
| 33 | R Macdonald | 46 | 57 | 18 | 6 | 200 | 2323 | 59.56 | 8 |
| 34 | CBP McFarlane | 4 | 112 | 22 | 0 | 98* | 2302 | 25.58 | 180 |
| 35 | SJ Fennelly | 51 | 67 | 4 | 5 | 163 | 2157 | 34.24 | 115 |
| 36 | SG Law | 58 | 60 | 10 | 5 | 234* | 2136 | 42.72 | 567 |
| 37 | GJ Madders | 117 | 115 | 18 | 0 | 94 | 2114 | | 503 |
| | | | | | | | | 21.79 | |
| 38 | KC Wessels | 32 | 31 | 7 | 9 | 192* | 2100 | 87.50 | 545 |
| 39 | AA Lockhart-Krause | 104 | 111 | 18 | 0 | 93 | 2065 | 22.20 | 668 |
| 40 | AN Brown | 54 | 58 | 3 | 4 | 169 | 2019 | 36.71 | 533 |
| 41 | DW Cottee | 83 | 91 | 21 | 2 | 134* | 1890 | 27.00 | 558 |
| | | | | | | | | | |
| 42 | TM Khan | 105 | 99 | 28 | 1 | 110* | 1810 | 25.49 | 506 |
| 43 | WB Bruce | 68 | 104 | 8 | 2 | 104 | 1803 | 18.78 | 74 |
| 44 | MC Bragg | 67 | 79 | 11 | 1 | 100 | 1707 | 25.10 | 655 |
| 45 | HJ Haskings | 15 | 97 | 9 | 3 | 120* | 1695 | 19.26 | 291 |
| | | | | - | | | | | |
| 46 | AA Atkins | 51 | 68 | 4 | 2 | 144 | 1640 | 25.63 | 55 |
| 47 | BN Quinn | 67 | 72 | 6 | 3 | 121 | 1581 | 23.95 | 539 |
| 48 | JS Neill | 65 | 67 | 15 | 2 | 150 | 1575 | 30.29 | 738 |
| 49 | BRD O'Connor | 0 | 112 | 10 | 1 | 105 | 1565 | 15.34 | 231 |
| _ | RW Eve | 61 | 94 | 3 | | | 1557 | | 67 |
| 50 | | | | | 1 | 111 | | 17.11 | |
| 51 | HL Fossey | 0 | 96 | 21 | 1 | 107 | 1526 | 20.35 | 258 |
| 52 | KG Kersnovske | 87 | 100 | 23 | 0 | 74* | 1513 | 19.65 | 613 |
| 53 | PW Anderson | 47 | 49 | 5 | 1 | 112 | 1473 | 33.48 | 559 |
| 54 | JF Welsh | 63 | 71 | 6 | 1 | 101 | 1469 | 22.60 | 532 |
| | | | | | | | | | |
| 55 | AK Dudgeon | 66 | 73 | 7 | 0 | 86 | 1414 | 21.42 | 623 |
| 56 | JM Dascombe | 72 | 73 | 18 | 3 | 127 | 1373 | 24.96 | 702 |
| 57 | AR Border | 31 | 26 | 3 | 3 | 150 | 1351 | 58.74 | 544 |
| 58 | JG Collings | 84 | 95 | 15 | 0 | 89 | 1300 | 16.25 | 415 |
| | | | | | | | | | |
| 59 | ON Lynch | 47 | 48 | 6 | 1 | 100* | 1283 | 30.55 | 716 |
| 60 | FM Francke | 150 | 120 | 28 | 0 | 66* | 1255 | 13.64 | 485 |
| 61 | BL Webb | 0 | 32 | 9 | 2 | 150* | 1251 | 54.39 | 274 |
| 62 | BR Jennings | 72 | 83 | 12 | 0 | 72 | 1248 | 17.58 | 484 |
| _ | | | | | | | | | |
| 63 | BD Evans | 47 | 55 | 6 | 1 | 125* | 1231 | 25.12 | 650 |
| 64 | A Hurwood | 58 | 94 | 17 | 1 | 109 | 1230 | 15.97 | 176 |
| 65 | DR Turner | 137 | 120 | 24 | 0 | 56* | 1228 | 12.79 | 612 |
| 66 | CW Vizer | 57 | 75 | 5 | 0 | 59 | 1213 | 17.33 | 402 |
| 67 | SS Kabel | 62 | 65 | 11 | 0 | 86 | 1176 | 21.78 | 678 |
| 0/ | ואט אין פינ | 02 | U.S | 11 | U | 80 | 11/0 | 41./8 | 0/8 |

FIRST GRADE BATTING - 1000 RUNS (continued)

| | Player | Matches | Innings | Not Outs | 100s | Best Score | Runs | Average | Cap No. |
|----|--------------|---------|---------|----------|------|------------|------|---------|---------|
| 68 | NJ Wyeth | 8 | 84 | 17 | 1 | 62* | 1174 | 17.52 | 261 |
| 69 | DP McLachlan | 46 | 43 | 6 | 2 | 188 | 1165 | 31.49 | 722 |
| 70 | AJ Brown | 50 | 60 | 6 | 1 | 119 | 1142 | 21.15 | 465 |
| | CS Lane | 85 | 91 | 17 | 0 | 60 | 1142 | 15.43 | 584 |
| 72 | RF Whiting | 62 | 64 | 10 | 0 | 93 | 1141 | 21.13 | 367 |
| 73 | GK Moore | 158 | 123 | 53 | 0 | 78 | 1132 | 16.17 | 505 |
| 74 | JT Spargo | 42 | 51 | 7 | 3 | 108* | 1099 | 24.98 | 687 |
| 75 | NG Stevens | 39 | 39 | 2 | 2 | 157 | 1093 | 29.54 | 720 |
| 76 | WF Kenny | 66 | 78 | 12 | 1 | 83 | 1052 | 15.94 | 6 |
| 77 | DW Reeves | 47 | 51 | 6 | 1 | 105* | 1032 | 22.93 | 607 |
| 78 | AN Bolton | 50 | 66 | 1 | 0 | 74 | 1015 | 15.62 | 136 |
| 79 | W Exton | 65 | 108 | 8 | 0 | 77 | 1005 | 10.05 | 68 |
| 80 | GJ Power | 54 | 61 | 4 | 1 | 127* | 1002 | 17.58 | 517 |

FIRST GRADE BOWLING - 100 WICKETS

| | | | | | | | | | ~ | 1 |
|----------|---------------|-----------|------------|-----------|------|------------|-----------------|----------------------|----------------|------------|
| | Player | Matches | Overs | Maidens | Runs | Wickets | Best Bowling | 5 Wickets or more | Average | Cap No. |
| 1 | JW McLaren | 118 | 949 | 157 | 4098 | 469 | 9-34 | 0 | 8.74 | 76 |
| 2 | SW Ayres | 102 | 280 | 17 | 5304 | 404 | 9-14 | 0 | 13.13 | 133 |
| 3 | FM Francke | 150 | 2471 | 441 | 7910 | 388 | 8-66 | 0 | 20.39 | 485 |
| 4 | AB Henschell | 213 | 3348 | 898 | 9479 | 357 | 7-84 | 0 | 26.55 | 538 |
| 5 | DR Turner | 137 | 2488.1 | 628 | 7285 | 355 | 8-34 | 3 | 20.52 | 612 |
| 6 | A Hurwood | 58 | 1403 | 195 | 4625 | 329 | 8-21 | 0 | 14.06 | 176 |
| 7 | CJ Cooke | 145 | 2054 | 384 | 6748 | 328 | 8-48 | 0 | 20.57 | 495 |
| 8 | T Byrne | 62 | 852 | 92 | 3699 | 283 | 8-16 | 0 | 13.07 | 42 |
| 9 | GK Moore | 158 | 2619 | 592 | 7769 | 276 | 7-32 | 0 | 28.15 | 505 |
| 10 | FA Vidler | 123 | 1358 | 190 | 5028 | 273 | 8-30 | 0 | 18.42 | 386 |
| 11 | AJ Gode | 140 | 2466.3 | 653 | 7144 | 269 | 8-61 | 11 | 26.56 | 667 |
| 12 | JH Dawes | 76 | 1491.3 | 378 | 3921 | 257 | 10-18 | 2 | 15.26 | 628 |
| 13 | BRD O'Connor | 0 | 1399 | 145 | 4882 | 250 | 8-43 | 0 | 19.53 | 231 |
| 14 | KLM Mossop | 72 | 1349 | 117 | 5461 | 241 | 7-54 | 0 | 22.66 | 208 |
| 15 | GD Trivett | 107 | 1284 | 168 | 4673 | 232 | 7-103 | 0 | 20.14 | 502 |
| 16 | OA Davenport | 64 | 262 | 24 | 2358 | 189 | 6-37 | 0 | 12.48 | 105 |
| 17 | CW Sim | 60 | 504 | 46 | 2360 | 187 | 7-19 | 0 | 12.62 | 175 |
| 18 | IJ Hansen | 85 | 1467 | 350 | 4535 | 186 | 6-82 | 0 | 24.38 | 598 |
| 19 | MJ Petrie | 75 | 1340.2 | 352 | 3466 | 176 | 6-85 | 6 | 19.69 | 666 |
| 20 | PW Muspratt | 113 | 947 | 147 | 3373 | 166 | 6-39 | 0 | 20.32 | 466 |
| 21 | GM Egan | 103 | 748 | 117 | 2955 | 160 | 7-27 | 0 | 18.47 | 431 |
| 22 | LW Feldman | 64 | 989.1 | 292 | 2625 | 156 | 7-34 | 4 | 16.83 | 679 |
| 23 | LPD O'Connor | 71 | 672 | 80 | 2583 | 155 | 7-29 | 0 | 16.66 | 156 |
| 24 | NJ Wyeth | 8 | 1026 | 88 | 3613 | 147 | - | 0 | 24.58 | 261 |
| 25 | RD Haupt | 167 | 753 | 48 | 3635 | 146 | - | 0 | 24.90 | 299 |
| 26 | WF Kenny | 66 | 514 | 19 | 2869 | 145 | 8-21 | 0 | 19.79 | 6 |
| 27 | JG Collings | 84 | 606 | 37 | 3045 | 141 | 7-98 | 0 | 21.60 | 415 |
| 28 | CJ Lanagan | 78 | 1241.1 | 294 | 3748 | 138 | 8-33 | 0 | 27.16 | 621 |
| 29 | WB Bruce | 68 | 461 | 26 | 2093 | 132 | 4-23 | 0 | 15.86 | 74 |
| | PT McPhee | 51 | 1112 | 240 | 3661 | 132 | 8-48 | 0 | 27.73 | 554 |
| 31 | DW Cottee | 83 | 1277 | 346 | 3633 | 129 | - | 0 | 28.16 | 558 |
| 32 | DJ Marriott | 69 | 1069.2 | 277 | 3410 | 128 | 6-27 | 4 | 26.64 | 653 |
| 33 | NT McMahon | 70 | 727 | 97 | 2485 | 119 | 6-22 | 0 | 20.88 | 362 |
| | LN Quelch | 47 | 499 | 51 | 2337 | 119 | 7-65 | 0 | 19.64 | 364 |
| 35 | KE Dudgeon | 146 | 779 | 151 | 2425 | 118 | - | 0 | 20.55 | 483 |
| 36 | G Cuffe | 46 | 375 | 36 | 1457 | 115 | 6-37 | 0 | 12.67 | 19 |
| 37 | JM Dascombe | 72 | 1041.3 | 217 | 3694 | 114 | 6-30 | 2 | 32.40 | 702 |
| | SD Powell | 60 | 1124.1 | 274 | 3455 | 114 | 6-29 | 4 | 30.31 | 662 |
| 40 | JT Harten | 234 | 612 | 113 | 2044 | 112 | - | 0 | 18.25 | 311 |
| 40 | CS Lane | 85 | 655 | 115 | 2193 | 110 | - 0.27 | 0 | 19.94 | 465 |
| 41 | LA Carseldine | 130 | 934 | 266 | 2380 | 107 | 8-37 | 1 | 22.24 | 620 |
| 42 | V Macdonald | 51 | 335 | 2 | 1685 | 106 | 7-39 | 0 | 15.90 | 25 |
| 11 | FF Manson | 56 117 | 530 | 75 | 1989 | 106 102 | 7-21 | 0 | 18.76 25.55 | 406 |
| 44 | DF Simpson | | 411 919 | 10 197 | 2606 | | | 0 | | 314 |
| 45 46 | PJ Carew | 43 63 | 649 | 100 | 2808 | 101 100 | 8-42 | 0 | 27.80 | 568 435 |
| 40 | CR Leggat | 03 | 049 | 100 | 2661 | 100 | _ | U | 26.61 | 433 |

FIRST GRADE FIELDING – 50 DISMISSALS

| 11/ | OI GRADE I | | 1G - 3 | O DISMII | BBAL |
|-----|--------------------|---------|---------|-----------|-------|
| | Player | Matches | Catches | Stumpings | Total |
| 1 | BM Shinnick | 105 | 198 | 13 | 211 |
| 2 | GJ Madders | 117 | 165 | 43 | 208 |
| 3 | LPD O'Connor | 71 | 142 | 55 | 197 |
| 4 | LD Pfeffer | 113 | 168 | 15 | 183 |
| 5 | AB Henschell | 213 | 146 | 0 | 146 |
| 6 | MC Bragg | 67 | 113 | 7 | 120 |
| 7 | KE Dudgeon | 146 | 112 | 0 | 112 |
| 8 | JT Harten | 234 | 108 | 1 | 109 |
| 9 | AJ Gode | 140 | 105 | 0 | 105 |
| 10 | WG Chapman | 56 | 90 | 12 | 102 |
| 11 | RF Whiting | 62 | 59 | 38 | 97 |
| 12 | LA Carseldine | 130 | 82 | 0 | 82 |
| | PJ Drinnen | 41 | 70 | 12 | 82 |
| | PW Anderson | 47 | 76 | 6 | 82 |
| 15 | RP Easton | 194 | 81 | 0 | 81 |
| | KLM Mossop | 72 | 81 | 0 | 81 |
| 17 | TG Irvine | 114 | 80 | 0 | 80 |
| 18 | HT Pedrola | 107 | 75 | 0 | 75 |
| | DR Waddell | 55 | 60 | 15 | 75 |
| 20 | AA Lockhart-Krause | 104 | 71 | 1 | 72 |
| | RD Haupt | 167 | 72 | 0 | 72 |
| 22 | CM Ephraims | 96 | 70 | 0 | 70 |
| 23 | IHW Schwenke | 0 | 41 | 27 | 68 |
| 24 | RM Levy | 49 | 58 | 5 | 63 |
| 25 | GK Moore | 158 | 62 | 0 | 62 |
| 26 | LJ Drennan | 30 | 57 | 2 | 59 |
| 27 | AN Bolton | 50 | 28 | 29 | 57 |
| 28 | SW Ayres | 102 | 55 | 0 | 55 |
| | GT Gray | 171 | 55 | 0 | 55 |
| | TM Khan | 105 | 55 | 0 | 55 |
| 31 | NJ King | 95 | 53 | 0 | 53 |
| | A Hurwood | 58 | 53 | 0 | 53 |
| | JH Beath | 100 | 53 | 0 | 53 |
| 34 | KG Kersnovske | 87 | 52 | 0 | 52 |
| | JW McLaren | 118 | 52 | 0 | 52 |
| | AB Mossop | 8 | 52 | 0 | 52 |
| | PJ Nicholson | 27 | 49 | 3 | 52 |
| 38 | PW Muspratt | 113 | 51 | 0 | 51 |
| | | | | | |



Jack Wildermuth celebrates back-to-back centuries.

FIRST GRADE CAPTAINS (Premiership Matches)

| VF Thomas 1942-43 R Roberts 1943-44 (Shared) HJ Haskings 1943-44 (Shared); 1944 HL Mossop 1945-46 (Shared); 1950 JT Harten 1949-50 (Shared); 1950 RD Haupt 1952-53 to 1954-55 ML Robins 1955-56 (Shared) 1956-67 RP Easton 1963-64 to 1966-67 NJ King 1967-68 to 1969-70 PW Muspratt 1970-71 to 1973-74 KE Dudgeon 1974-75 (Shared); 1975 GD Trivett 1974-75 (Shared) GJ Madders 1981-82; 1982-83 (Shared) KC Wessels 1982-83 (Shared 7) WG Chapman 1982-83 (Shared 1) AR Border 1983-84 (Shared 9); 198 JM Walker 1990-91 (Shared 2) GI Foley 1991-92 CM Ephraims 1987-88 (Shared); 1992 SG Law 1994-95 (Shared 3) LA Carseldine 1996-97 (Shared 1); 199 KG Kersnovske 1998-99 (Shared 7) BM Shinnick 2000-01 (Shared 1); 200 JH Dawes 2000-01 (Shared 1); 200 GC Brown | |
|---|--|
| CF Morgan 1901-02 to 1903-04 AA Atkins 1905-06, 1907-08 (Shard) WB Bruce 1906-07, 1907-08 (Shard) T Byrne 1909-10 JW McLaren 1912-13 to 1919-20 SW Ayers 1921-22 to 1923-24 LPD O'Connor 1924-25 to 1934-35 KLM Mossop 1935-36 to 1941-42; 19 VF Thomas 1942-43 R Roberts 1943-44 (Shared) HJ Haskings 1943-44 (Shared); 1944 HL Mossop 1945-46 (Shared); 1950 RD Haupt 1952-53 to 1954-55 ML Robins 1952-53 to 1954-55 ML Robins 1953-64 to 1966-67 NJ King 1963-64 to 1966-67 NJ King 1967-68 to 1969-70 PW Muspratt 1970-71 to 1973-74 KE Dudgeon 1974-75 (Shared); 1975 GD Trivett 1974-75 (Shared); 1975 GD Trivett 1974-75 (Shared); 1975 GD Agaders 1982-83 (Shared 7) WG Chapman 1982-83 (Shared 7) WG Chapman 1982-88 (Shared); 1988 JM Walker 1990-9 | |
| AA Atkins 1905-06, 1907-08 (Shar WB Bruce 1906-07, 1907-08 (Shar T Byrne 1909-10 JW McLaren 1912-13 to 1919-20 SW Ayers 1921-22 to 1923-24 LPD O'Connor 1924-25 to 1934-35 KLM Mossop 1935-36 to 1941-42; 19 VF Thomas 1942-43 R Roberts 1943-44 (Shared) HJ Haskings 1943-44 (Shared); 1944 HL Mossop 1945-46 (Shared); 1950 JT Harten 1949-50 (Shared); 1950 RP Easton 1963-64 to 1966-67 NJ King 1967-68 to 1969-70 PW Muspratt 1970-71 to 1973-74 KE Dudgeon 1974-75 (Shared); 1975 GD Trivett 1974-75 (Shared) GJ Madders 1981-82; 1982-83 (Shared 7) WG Chapman 1982-83 (Shared 1) AR Border 1983-84 (Shared 3) TM Khan 1983-84 (Shared 3) TM Khan 1983-84 (Shared 2) GI Foley 1991-92 CM Ephraims 1998-99 (Shared 1); 1995 KG Kersnovske 1998-99 (Shared 7) BM Shinnick 2000-10 (Shared 1); 200 GD Brown 2001-02 (Shared 1) NJ Kruger 2002-03 (Shared 1); 200 GD Browell 2008-09 (Shared); 200 AJ Gode 2009-10 (Shared); 2009 | |
| AA Atkins 1905-06, 1907-08 (Shar WB Bruce 1906-07, 1907-08 (Shar T Byrne 1909-10 JW McLaren 1912-13 to 1919-20 SW Ayers 1921-22 to 1923-24 LPD O'Connor 1924-25 to 1934-35 KLM Mossop 1935-36 to 1941-42; 19 VF Thomas 1942-43 R Roberts 1943-44 (Shared) HJ Haskings 1943-44 (Shared); 1944 HL Mossop 1945-46 (Shared); 1950 JT Harten 1949-50 (Shared); 1950 RP Easton 1963-64 to 1966-67 NJ King 1967-68 to 1969-70 PW Muspratt 1970-71 to 1973-74 KE Dudgeon 1974-75 (Shared); 1975 GD Trivett 1974-75 (Shared) GJ Madders 1981-82; 1982-83 (Shared 7) WG Chapman 1982-83 (Shared 1) AR Border 1983-84 (Shared 3) TM Khan 1983-84 (Shared 3) TM Khan 1983-84 (Shared 2) GI Foley 1991-92 CM Ephraims 1998-99 (Shared 1); 1995 KG Kersnovske 1998-99 (Shared 7) BM Shinnick 2000-10 (Shared 1); 200 GD Brown 2001-02 (Shared 1) NJ Kruger 2002-03 (Shared 1); 200 GD Browell 2008-09 (Shared); 200 AJ Gode 2009-10 (Shared); 2009 | |
| T Byrne 1909-10 JW McLaren 1912-13 to 1919-20 SW Ayers 1921-22 to 1923-24 LPD O'Connor 1924-25 to 1934-35 KLM Mossop 1935-36 to 1941-42; 19 VF Thomas 1942-43 R Roberts 1943-44 (Shared) HJ Haskings 1943-44 (Shared); 1944 HL Mossop 1945-46 (Shared) JT Harten 1949-50 (Shared); 1950 RD Haupt 1952-53 to 1954-55 ML Robins 1955-56 (Shared) 1956- RP Easton 1963-68 to 1969-70 PW Muspratt 1970-71 to 1973-74 KE Dudgeon 1974-75 (Shared); 1975 GD Trivett 1974-75 (Shared); 1975 GJ Madders 1982-83 (Shared 7) WG Chapman 1982-83 (Shared 1) AR Border 1983-84 (Shared 3) TM Khan 1983-84 (Shared 3) TM Khan 1983-84 (Shared 3) JM Walker 1990-91 (Shared 2) GI Foley 1991-92 CM Ephraims 1987-88 (Shared); 1992 SG Law 1994-95 (Shared 3) LA Carseldine 1998-99 (Shared 2); 199 SG Law 1994-95 (Shared 3) LA Carseldine 1998-99 (Shared 7) BM Shinnick 2000-01 (Shared 2); 200 GC Brown 2001-02 (Shared 1) NJ Kruger 2002-03 (Shared 1); 200 GD Browell 2008-09 (Shared); 2009 AJ Gode 2009-10 (Shared); 2009 | red) |
| T Byrne 1909-10 JW McLaren 1912-13 to 1919-20 SW Ayers 1921-22 to 1923-24 LPD O'Connor 1924-25 to 1934-35 KLM Mossop 1935-36 to 1941-42; 19 VF Thomas 1942-43 R Roberts 1943-44 (Shared) HJ Haskings 1943-44 (Shared); 1944 HL Mossop 1945-46 (Shared) JT Harten 1949-50 (Shared); 1950 RD Haupt 1952-53 to 1954-55 ML Robins 1955-56 (Shared) 1956- RP Easton 1963-68 to 1969-70 PW Muspratt 1970-71 to 1973-74 KE Dudgeon 1974-75 (Shared); 1975 GD Trivett 1974-75 (Shared); 1975 GJ Madders 1982-83 (Shared 7) WG Chapman 1982-83 (Shared 1) AR Border 1983-84 (Shared 3) TM Khan 1983-84 (Shared 3) TM Khan 1983-84 (Shared 3) JM Walker 1990-91 (Shared 2) GI Foley 1991-92 CM Ephraims 1987-88 (Shared); 1992 SG Law 1994-95 (Shared 3) LA Carseldine 1998-99 (Shared 2); 199 SG Law 1994-95 (Shared 3) LA Carseldine 1998-99 (Shared 7) BM Shinnick 2000-01 (Shared 2); 200 GC Brown 2001-02 (Shared 1) NJ Kruger 2002-03 (Shared 1); 200 GD Browell 2008-09 (Shared); 2009 AJ Gode 2009-10 (Shared); 2009 | ed) |
| JW McLaren 1912-13 to 1919-20 SW Ayers 1921-22 to 1923-24 LPD O'Connor 1924-25 to 1934-35 KLM Mossop 1935-36 to 1941-42; 19 VF Thomas 1942-43 R Roberts 1943-44 (Shared) HJ Haskings 1943-44 (Shared); 1944 HL Mossop 1945-46 (Shared) JT Harten 1949-50 (Shared); 1950 RD Haupt 1952-53 to 1954-55 ML Robins 1955-56 (Shared) 1956-8 RP Easton 1963-64 to 1966-67 NJ King 1967-68 to 1969-70 PW Muspratt 1970-71 to 1973-74 KE Dudgeon 1974-75 (Shared); 1975 GD Trivett 1974-75 (Shared); 1975 GD Trivett 1974-75 (Shared) GJ Madders 1981-82; 1982-83 (Shared 7) WG Chapman 1982-83 (Shared 7) WG Chapman 1982-83 (Shared 9); 198 AB Henschell 1983-84 (Shared); 1988 JM Walker 1990-91 (Shared 2) GI Foley 1991-92 CM Ephraims 1987-88 (Shared); 1992 SG Law < | |
| LPD O'Connor 1924-25 to 1934-35 KLM Mossop 1935-36 to 1941-42; 19 VF Thomas 1942-43 R Roberts 1943-44 (Shared) HJ Haskings 1943-44 (Shared); 1944 HL Mossop 1945-46 (Shared); 1950 RD Haupt 1952-53 to 1954-55 ML Robins 1955-56 (Shared) 1956- RP Easton 1963-64 to 1966-67 NJ King 1967-68 to 1969-70 PW Muspratt 1970-71 to 1973-74 KE Dudgeon 1974-75 (Shared); 1975 GD Trivett 1974-75 (Shared); 1975 GJ Madders 1981-82; 1982-83 (Shared) AR Border 1983-84 (Shared 1) AR Border 1983-84 (Shared 9); 198 AB Henschell 1987-88 (Shared); 1988 JM Walker 1990-91 (Shared 2) GI Foley 1991-92 CM Ephraims 1987-88 (Shared); 1992 SG Law 1994-95 (Shared 1); 199 KG Kersnovske 1998-99 (Shared 2); 199 LA Carseldine 1998-99 (Shared 1); 199 KG Kersnovske 1998-99 (Shared 2); 199 JH Dawes 2000-01 (Shared 1); 200 GC Brown 2001-02 (Shared 1) NJ Kruger 2002-03 (Shared 1); 200 GD Browll 2008-09 (Shared); 2009 AJ Gode 2009-10 (Shared); 2012 | |
| KLM Mossop 1935-36 to 1941-42; 19 VF Thomas 1942-43 R Roberts 1943-44 (Shared) HJ Haskings 1943-44 (Shared); 1944 HL Mossop 1945-46 (Shared); 1950 JT Harten 1949-50 (Shared); 1950 RD Haupt 1952-53 to 1954-55 ML Robins 1955-56 (Shared) 1956-67 RP Easton 1963-64 to 1966-67 NJ King 1967-68 to 1969-70 PW Muspratt 1970-71 to 1973-74 KE Dudgeon 1974-75 (Shared); 1975-73 GD Trivett 1974-75 (Shared); 1975-74 GJ Madders 1981-82; 1982-83 (Shared) KC Wessels 1982-83 (Shared); 1975-75 WG Chapman 1982-83 (Shared 7) WG Chapman 1982-83 (Shared 3) TM Khan 1983-84 (Shared 9); 198 JM Walker 1990-91 (Shared 3) JM Walker 1990-91 (Shared 2) GI Foley 1991-92 CM Ephraims 1987-88 (Shared); 1992 SG Law 1994-95 (Shared 3) LA Carseldine 1996-97 (Shared 1); 199 KG Kers | |
| KLM Mossop 1935-36 to 1941-42; 19 VF Thomas 1942-43 R Roberts 1943-44 (Shared) HJ Haskings 1943-44 (Shared); 1944 HL Mossop 1945-46 (Shared); 1950 JT Harten 1949-50 (Shared); 1950 RD Haupt 1952-53 to 1954-55 ML Robins 1955-56 (Shared) 1956-67 RP Easton 1963-64 to 1966-67 NJ King 1967-68 to 1969-70 PW Muspratt 1970-71 to 1973-74 KE Dudgeon 1974-75 (Shared); 1975-73 GD Trivett 1974-75 (Shared); 1975-74 GJ Madders 1981-82; 1982-83 (Shared) KC Wessels 1982-83 (Shared); 1975-75 WG Chapman 1982-83 (Shared 7) WG Chapman 1982-83 (Shared 3) TM Khan 1983-84 (Shared 9); 198 JM Walker 1990-91 (Shared 3) JM Walker 1990-91 (Shared 2) GI Foley 1991-92 CM Ephraims 1987-88 (Shared); 1992 SG Law 1994-95 (Shared 3) LA Carseldine 1996-97 (Shared 1); 199 KG Kers | |
| VF Thomas 1942-43 R Roberts 1943-44 (Shared) HJ Haskings 1943-44 (Shared); 1944 HL Mossop 1945-46 (Shared) JT Harten 1949-50 (Shared); 1950 RD Haupt 1952-53 to 1954-55 ML Robins 1955-56 (Shared) 1956-67 RP Easton 1963-64 to 1966-67 NJ King 1967-68 to 1969-70 PW Muspratt 1970-71 to 1973-74 KE Dudgeon 1974-75 (Shared); 1975 GD Trivett 1974-75 (Shared); 1975 GD Trivett 1974-75 (Shared); 1982-83 (Shared) GJ Madders 1981-82; 1982-83 (Shared) KC Wessels 1982-83 (Shared 7) WG Chapman 1982-83 (Shared 3) TM Khan 1983-84 (Shared 9); 198 JM Walker 1990-91 (Shared 2) GI Foley 1991-92 CM Ephraims 1987-88 (Shared); 1992 GM Ephraims 1987-88 (Shared); 1992 CM Ephraims 1988-99 (Shared 2); 199 LA Carseldine 1996-97 (Shared 1); 199 KG Kersnovske 1998-99 (Shared 7) | 945-46 (Shared 3); 1946-47 to 1948-49; 1949-50 (Shared); 1951-52 |
| HJ Haskings 1943-44 (Shared); 1944 HL Mossop 1945-46 (Shared) JT Harten 1949-50 (Shared); 1950 RD Haupt 1952-53 to 1954-55 ML Robins 1955-56 (Shared) 1956- RP Easton 1963-64 to 1966-67 NJ King 1967-68 to 1969-70 PW Muspratt 1970-71 to 1973-74 KE Dudgeon 1974-75 (Shared); 1975 GD Trivett 1974-75 (Shared); 1975 GJ Madders 1981-82; 1982-83 (Shared 7) WG Chapman 1982-83 (Shared 7) WG Chapman 1983-84 (Shared 3) TM Khan 1983-84 (Shared 9); 198 AB Henschell 1987-88 (Shared); 1988 JM Walker 1990-91 (Shared 2) GI Foley 1991-92 CM Ephraims 1987-88 (Shared 3) LA Carseldine 1996-97 (Shared 1); 199 KG Kersnovske 1998-99 (Shared 2); 199 LH Ansen 1998-99 (Shared 7) BM Shinnick 2000-01 (Shared 1); 200 GC Brown 2001-02 (Shared 1) NJ Kruger 2002-03 (Shared 1); 200 SD Powell 2008-09 (Shared) MC Bragg 2008-09 (Shared); 2009 AJ Gode 2009-10 (Shared); 2009 AJ Gode 2009-10 (Shared); 2009 AJ Gode 2009-10 (Shared); 2009 | |
| HJ Haskings 1943-44 (Shared); 1944 HL Mossop 1945-46 (Shared) JT Harten 1949-50 (Shared); 1950 RD Haupt 1952-53 to 1954-55 ML Robins 1955-56 (Shared) 1956- RP Easton 1963-64 to 1966-67 NJ King 1967-68 to 1969-70 PW Muspratt 1970-71 to 1973-74 KE Dudgeon 1974-75 (Shared); 1975 GD Trivett 1974-75 (Shared); 1975 GJ Madders 1981-82; 1982-83 (Shared 7) WG Chapman 1982-83 (Shared 7) WG Chapman 1983-84 (Shared 3) TM Khan 1983-84 (Shared 9); 198 AB Henschell 1987-88 (Shared); 1988 JM Walker 1990-91 (Shared 2) GI Foley 1991-92 CM Ephraims 1987-88 (Shared 3) LA Carseldine 1996-97 (Shared 1); 199 KG Kersnovske 1998-99 (Shared 2); 199 LH Ansen 1998-99 (Shared 7) BM Shinnick 2000-01 (Shared 1); 200 GC Brown 2001-02 (Shared 1) NJ Kruger 2002-03 (Shared 1); 200 SD Powell 2008-09 (Shared) MC Bragg 2008-09 (Shared); 2009 AJ Gode 2009-10 (Shared); 2009 AJ Gode 2009-10 (Shared); 2009 AJ Gode 2009-10 (Shared); 2009 | |
| HL Mossop | 4-45: 1945-46 (Shared) |
| JT Harten 1949-50 (Shared); 1950 RD Haupt 1952-53 to 1954-55 ML Robins 1955-56 (Shared) 1956- RP Easton 1963-64 to 1966-67 NJ King 1967-68 to 1969-70 PW Muspratt 1970-71 to 1973-74 KE Dudgeon 1974-75 (Shared); 1975 GD Trivett 1974-75 (Shared); 1975 GJ Madders 1981-82; 1982-83 (Shared) KC Wessels 1982-83 (Shared 7) WG Chapman 1982-83 (Shared 1) AR Border 1983-84 (Shared 3) TM Khan 1983-84 (Shared 9); 198 JM Walker 1990-91 (Shared 2) GI Foley 1991-92 CM Ephraims 1987-88 (Shared); 1992 SG Law 1994-95 (Shared 3) LA Carseldine 1996-97 (Shared 1); 199 KG Kersnovske 1998-99 (Shared 2); 199 IJ Hansen 1998-99 (Shared 7) BM Shinnick 2000-01 (Shared 1); 200 JB Neill 2002-03 (Shared 1); 200 JB Neill 2003-04 HTPedrola 2004-05 to 2006-07; 20 SD Powell <td></td> | |
| RD Haupt 1952-53 to 1954-55 ML Robins 1955-56 (Shared) 1956-8 RP Easton 1963-64 to 1966-67 NJ King 1967-68 to 1969-70 PW Muspratt 1970-71 to 1973-74 KE Dudgeon 1974-75 (Shared); 1975 GD Trivett 1974-75 (Shared); 1975 GJ Madders 1981-82; 1982-83 (Shared) KC Wessels 1982-83 (Shared 7) WG Chapman 1982-83 (Shared 1) AR Border 1983-84 (Shared 3) TM Khan 1983-84 (Shared 9); 198 JM Walker 1990-91 (Shared 2) GI Foley 1991-92 CM Ephraims 1987-88 (Shared); 1992 SG Law 1994-95 (Shared 3) LA Carseldine 1996-97 (Shared 1); 199 KG Kersnovske 1998-99 (Shared 2); 199 IJ Hansen 1998-99 (Shared 7) BM Shinnick 2000-01 (Shared 1); 200 JH Dawes 2000-01 (Shared 1); 200 GC Brown 2001-02 (Shared 1) NJ Kruger 2002-03 (Shared 1); 200 JB Neill 2003-04 HTPedrola | 0-51; 1955-56 (Shared); 1958-59 to 1962-63 |
| ML Robins 1955-56 (Shared) 1956-RP Easton RP Easton 1963-64 to 1966-67 NJ King 1967-68 to 1969-70 PW Muspratt 1970-71 to 1973-74 KE Dudgeon 1974-75 (Shared); 1975 GD Trivett 1974-75 (Shared); 1975 GJ Madders 1981-82; 1982-83 (Shared) KC Wessels 1982-83 (Shared 7) WG Chapman 1982-83 (Shared 3) TM Khan 1983-84 (Shared 9); 198 AB Henschell 1987-88 (Shared); 1988 JM Walker 1990-91 (Shared 2) GI Foley 1991-92 CM Ephraims 1987-88 (Shared); 1992 SG Law 1994-95 (Shared 3) LA Carseldine 1996-97 (Shared 1); 199 KG Kersnovske 1998-99 (Shared 2); 199 IJ Hansen 1998-99 (Shared 7) BM Shinnick 2000-01 (Shared 1); 200 JH Dawes 2000-01 (Shared 1); 200 GC Brown 2001-02 (Shared 1) NJ Kruger 2002-03 (Shared 1); 200 JB Neill 2003-04 HTPedrola 2008-09 (Shared) MC | , bi, 1900 bo (billion), 1900 by to 1902 bo |
| RP Easton 1963-64 to 1966-67 NJ King 1967-68 to 1969-70 PW Muspratt 1970-71 to 1973-74 KE Dudgeon 1974-75 (Shared); 1975 GD Trivett 1974-75 (Shared); 1975 GJ Madders 1981-82; 1982-83 (Shared) KC Wessels 1982-83 (Shared 7) WG Chapman 1982-83 (Shared 1) AR Border 1983-84 (Shared 3) TM Khan 1983-84 (Shared 9); 198 JM Walker 1990-91 (Shared 2) GI Foley 1991-92 CM Ephraims 1987-88 (Shared); 1992 SG Law 1994-95 (Shared 3) LA Carseldine 1996-97 (Shared 1); 199 KG Kersnovske 1998-99 (Shared 2); 199 IJ Hansen 1998-99 (Shared 7) BM Shinnick 2000-01 (Shared 1); 200 JH Dawes 2000-01 (Shared 1); 200 GC Brown 2001-02 (Shared 1) NJ Kruger 2002-03 (Shared 1); 200 JB Neill 2003-04 HTPedrola 2004-05 to 2006-07; 20 SD Powell 2008-09 (Shared) MC Bragg | -57· 1957-58 |
| NJ King 1967-68 to 1969-70 PW Muspratt 1970-71 to 1973-74 KE Dudgeon 1974-75 (Shared); 1975 GD Trivett 1974-75 (Shared); 1975 GJ Madders 1981-82; 1982-83 (Shared) KC Wessels 1982-83 (Shared 1) AR Border 1983-84 (Shared 3) TM Khan 1983-84 (Shared 9); 198 AB Henschell 1987-88 (Shared); 1988 JM Walker 1990-91 (Shared 2) GI Foley 1991-92 CM Ephraims 1987-88 (Shared); 1992 SG Law 1994-95 (Shared 3) LA Carseldine 1996-97 (Shared 1); 199 KG Kersnovske 1998-99 (Shared 2); 199 IJ Hansen 1998-99 (Shared 7) BM Shinnick 2000-01 (Shared 7) BM Shinnick 2000-01 (Shared 1); 200 GC Brown 2001-02 (Shared 1) NJ Kruger 2002-03 (Shared 1); 200 JB Neill 2003-04 HTPedrola 2004-05 to 2006-07; 20 SD Powell 2008-09 (Shared) MC Bragg 2008-09 (Shared); 2009 AJ Gode <td>51, 251 55</td> | 51, 251 55 |
| PW Muspratt 1970-71 to 1973-74 KE Dudgeon 1974-75 (Shared); 1975 GD Trivett 1974-75 (Shared) GJ Madders 1981-82; 1982-83 (Shared 7) WG Chapman 1982-83 (Shared 1) AR Border 1983-84 (Shared 3) TM Khan 1983-84 (Shared 9); 198 AB Henschell 1987-88 (Shared); 1988 JM Walker 1990-91 (Shared 2) GI Foley 1991-92 CM Ephraims 1987-88 (Shared); 1992 SG Law 1994-95 (Shared 3) LA Carseldine 1996-97 (Shared 1); 199 KG Kersnovske 1998-99 (Shared 2); 199 IJ Hansen 1998-99 (Shared 7) BM Shinnick 2000-01 (Shared 1); 200 JH Dawes 2000-01 (Shared 1); 200 GC Brown 2001-02 (Shared 1) NJ Kruger 2002-03 (Shared 1); 200 JB Neill 2003-04 HTPedrola 2004-05 to 2006-07; 20 SD Powell 2008-09 (Shared) MC Bragg 2008-09 (Shared); 2009 AJ Gode 2009-10 (Shared); 2012 | |
| KE Dudgeon 1974-75 (Shared); 1975 GD Trivett 1974-75 (Shared) GJ Madders 1981-82; 1982-83 (Shared 7) KC Wessels 1982-83 (Shared 7) WG Chapman 1982-83 (Shared 1) AR Border 1983-84 (Shared 3) TM Khan 1983-84 (Shared 9); 198 JM Walker 1998-99 (Shared 2) GI Foley 1991-92 CM Ephraims 1987-88 (Shared); 1992 SG Law 1994-95 (Shared 3) LA Carseldine 1996-97 (Shared 1); 199 KG Kersnovske 1998-99 (Shared 2); 199 IJ Hansen 1998-99 (Shared 7) BM Shinnick 2000-01 (Shared 2); 200 JH Dawes 2000-01 (Shared 1); 200 GC Brown 2001-02 (Shared 1) NJ Kruger 2002-03 (Shared 1); 200 JB Neill 2003-04 HTPedrola 2004-05 to 2006-07; 20 SD Powell 2008-09 (Shared) MC Bragg 2008-09 (Shared); 2009 AJ Gode 2009-10 (Shared); 2012 | |
| GD Trivett 1974-75 (Shared) GJ Madders 1981-82; 1982-83 (Shared 7) KC Wessels 1982-83 (Shared 7) WG Chapman 1982-83 (Shared 1) AR Border 1983-84 (Shared 3) TM Khan 1983-84 (Shared 9); 198 AB Henschell 1987-88 (Shared); 1988 JM Walker 1990-91 (Shared 2) GI Foley 1991-92 CM Ephraims 1987-88 (Shared); 1992 SG Law 1994-95 (Shared 3) LA Carseldine 1996-97 (Shared 1); 199 KG Kersnovske 1998-99 (Shared 2); 199 IJ Hansen 1998-99 (Shared 2); 200 JH Dawes 2000-01 (Shared 1); 200 GC Brown 2001-02 (Shared 1) NJ Kruger 2002-03 (Shared 1); 200 JB Neill 2003-04 HTPedrola 2004-05 to 2006-07; 20 SD Powell 2008-09 (Shared) MC Bragg 2008-09 (Shared); 2009 AJ Gode 2009-10 (Shared); 2012 | 5-76 to 1980-81 |
| GJ Madders 1981-82; 1982-83 (Shared KC Wessels 1982-83 (Shared 7) WG Chapman 1982-83 (Shared 1) AR Border 1983-84 (Shared 3) TM Khan 1983-84 (Shared 9); 198 AB Henschell 1987-88 (Shared); 1988 JM Walker 1990-91 (Shared 2) GI Foley 1991-92 CM Ephraims 1987-88 (Shared); 1992 SG Law 1994-95 (Shared 3) LA Carseldine 1996-97 (Shared 1); 198 KG Kersnovske 1998-99 (Shared 2); 199 IJ Hansen 1998-99 (Shared 2); 200 JH Dawes 2000-01 (Shared 1); 200 GC Brown 2001-02 (Shared 1) NJ Kruger 2002-03 (Shared 1); 200 JB Neill 2003-04 HTPedrola 2004-05 to 2006-07; 20 SD Powell 2008-09 (Shared); 2009 AJ Gode 2009-10 (Shared); 2012 | 7 70 10 1700 01 |
| KC Wessels 1982-83 (Shared 7) WG Chapman 1982-83 (Shared 1) AR Border 1983-84 (Shared 3) TM Khan 1983-84 (Shared 9); 198 AB Henschell 1987-88 (Shared); 1988 JM Walker 1990-91 (Shared 2) GI Foley 1991-92 CM Ephraims 1987-88 (Shared); 1992 SG Law 1994-95 (Shared 3) LA Carseldine 1996-97 (Shared 1); 199 KG Kersnovske 1998-99 (Shared 2); 199 IJ Hansen 1998-99 (Shared 7) BM Shinnick 2000-01 (Shared 2); 200 JH Dawes 2000-01 (Shared 1); 200 GC Brown 2001-02 (Shared 1) NJ Kruger 2002-03 (Shared 1); 200 JB Neill 2003-04 HTPedrola 2004-05 to 2006-07; 20 SD Powell 2008-09 (Shared) MC Bragg 2008-09 (Shared); 2009 AJ Gode 2009-10 (Shared); 2012 | red 6) |
| WG Chapman 1982-83 (Shared 1) AR Border 1983-84 (Shared 3) TM Khan 1983-84 (Shared 9); 198 AB Henschell 1987-88 (Shared); 1988 JM Walker 1990-91 (Shared 2) GI Foley 1991-92 CM Ephraims 1987-88 (Shared); 1992 SG Law 1994-95 (Shared 3) LA Carseldine 1996-97 (Shared 1); 199 KG Kersnovske 1998-99 (Shared 2); 199 IJ Hansen 1998-99 (Shared 2); 200 JH Dawes 2000-01 (Shared 1); 200 GC Brown 2001-02 (Shared 1) NJ Kruger 2002-03 (Shared 1); 200 JB Neill 2003-04 HTPedrola 2004-05 to 2006-07; 20 SD Powell 2008-09 (Shared) MC Bragg 2008-09 (Shared); 2009 AJ Gode 2009-10 (Shared); 2012 | 100 0) |
| AR Border 1983-84 (Shared 3) TM Khan 1983-84 (Shared 9); 198 AB Henschell 1987-88 (Shared); 1988 JM Walker 1990-91 (Shared 2) GI Foley 1991-92 CM Ephraims 1987-88 (Shared); 1992 SG Law 1994-95 (Shared 3) LA Carseldine 1996-97 (Shared 1); 199 KG Kersnovske 1998-99 (Shared 2); 199 IJ Hansen 1998-99 (Shared 2); 200 JH Dawes 2000-01 (Shared 1); 200 GC Brown 2001-02 (Shared 1) NJ Kruger 2002-03 (Shared 1) NJ Kruger 2002-03 (Shared 1); 200 JB Neill 2003-04 HTPedrola 2004-05 to 2006-07; 20 SD Powell 2008-09 (Shared); 2009 AJ Gode 2009-10 (Shared); 2012 | |
| TM Khan 1983-84 (Shared 9); 198 AB Henschell 1987-88 (Shared); 1988 JM Walker 1990-91 (Shared 2) GI Foley 1991-92 CM Ephraims 1987-88 (Shared); 1992 SG Law 1994-95 (Shared 3) LA Carseldine 1996-97 (Shared 1); 199 KG Kersnovske 1998-99 (Shared 2); 199 IJ Hansen 1998-99 (Shared 7) BM Shinnick 2000-01 (Shared 2); 200 JH Dawes 2000-01 (Shared 1); 200 GC Brown 2001-02 (Shared 1) NJ Kruger 2002-03 (Shared 1); 200 JB Neill 2003-04 HTPedrola 2004-05 to 2006-07; 20 SD Powell 2008-09 (Shared) MC Bragg 2008-09 (Shared); 2009 AJ Gode 2009-10 (Shared); 2012 | |
| AB Henschell 1987-88 (Shared); 1988 JM Walker 1990-91 (Shared 2) GI Foley 1991-92 CM Ephraims 1987-88 (Shared); 1992 SG Law 1994-95 (Shared 3) LA Carseldine 1996-97 (Shared 1); 1998 KG Kersnovske 1998-99 (Shared 2); 1998 IJ Hansen 1998-99 (Shared 2); 1998 JH Dawes 2000-01 (Shared 2); 2008 GC Brown 2001-02 (Shared 1) NJ Kruger 2002-03 (Shared 1) NJ Kruger 2002-03 (Shared 1); 2008 JB Neill 2003-04 HTPedrola 2004-05 to 2006-07; 20 SD Powell 2008-09 (Shared) MC Bragg 2008-09 (Shared); 2009 AJ Gode 2009-10 (Shared); 2012 | 84-85 to 1986-87 |
| JM Walker 1990-91 (Shared 2) GI Foley 1991-92 CM Ephraims 1987-88 (Shared); 1992 SG Law 1994-95 (Shared 3) LA Carseldine 1996-97 (Shared 1); 199 KG Kersnovske 1998-99 (Shared 2); 199 IJ Hansen 1998-99 (Shared 7) BM Shinnick 2000-01 (Shared 2); 200 JH Dawes 2000-01 (Shared 1); 200 GC Brown 2001-02 (Shared 1) NJ Kruger 2002-03 (Shared 1); 200 JB Neill 2003-04 HTPedrola 2004-05 to 2006-07; 20 SD Powell 2008-09 (Shared) MC Bragg 2008-09 (Shared); 2009 AJ Gode 2009-10 (Shared); 2012 | 8-89 to 1990-91 1991-92 (Shared 2); 1994-95 to 1995-96 |
| GI Foley 1991-92 CM Ephraims 1987-88 (Shared); 1992 SG Law 1994-95 (Shared 3) LA Carseldine 1996-97 (Shared 1); 199 KG Kersnovske 1998-99 (Shared 2); 199 IJ Hansen 1998-99 (Shared 7) BM Shinnick 2000-01 (Shared 2); 200 JH Dawes 2000-01 (Shared 1); 200 GC Brown 2001-02 (Shared 1) NJ Kruger 2002-03 (Shared 1); 200 JB Neill 2003-04 HTPedrola 2004-05 to 2006-07; 20 SD Powell 2008-09 (Shared) MC Bragg 2008-09 (Shared); 2009 AJ Gode 2009-10 (Shared); 2012 | 5 05 to 1550 51 1551 52 (Similar 2), 155 150 to 1550 50 |
| CM Ephraims 1987-88 (Shared); 1992 SG Law 1994-95 (Shared 3) LA Carseldine 1996-97 (Shared 1); 199 KG Kersnovske 1998-99 (Shared 2); 199 IJ Hansen 1998-99 (Shared 7) BM Shinnick 2000-01 (Shared 2); 200 JH Dawes 2000-01 (Shared 1); 200 GC Brown 2001-02 (Shared 1) NJ Kruger 2002-03 (Shared 1); 200 JB Neill 2003-04 HTPedrola 2004-05 to 2006-07; 20 SD Powell 2008-09 (Shared) MC Bragg 2008-09 (Shared); 2009 AJ Gode 2009-10 (Shared); 2012 | |
| SG Law 1994-95 (Shared 3) LA Carseldine 1996-97 (Shared 1); 199 KG Kersnovske 1998-99 (Shared 2); 199 IJ Hansen 1998-99 (Shared 7) BM Shinnick 2000-01 (Shared 2); 200 JH Dawes 2000-01 (Shared 1); 200 GC Brown 2001-02 (Shared 1) NJ Kruger 2002-03 (Shared 1); 200 JB Neill 2003-04 HTPedrola 2004-05 to 2006-07; 20 SD Powell 2008-09 (Shared) MC Bragg 2008-09 (Shared); 2009 AJ Gode 2009-10 (Shared); 2012 | 2-93 to 1993-94; 1996-97 to 1997-98 |
| LA Carseldine 1996-97 (Shared 1); 199 KG Kersnovske 1998-99 (Shared 2); 199 IJ Hansen 1998-99 (Shared 7) BM Shinnick 2000-01 (Shared 2); 200 JH Dawes 2000-01 (Shared 1); 200 GC Brown 2001-02 (Shared 1) NJ Kruger 2002-03 (Shared 1); 200 JB Neill 2003-04 HTPedrola 2004-05 to 2006-07; 20 SD Powell 2008-09 (Shared) MC Bragg 2008-09 (Shared); 2009 AJ Gode 2009-10 (Shared); 2012 | |
| KG Kersnovske 1998-99 (Shared 2); 199 IJ Hansen 1998-99 (Shared 7) BM Shinnick 2000-01 (Shared 2); 200 JH Dawes 2000-01 (Shared 1); 200 GC Brown 2001-02 (Shared 1) NJ Kruger 2002-03 (Shared 1); 200 JB Neill 2003-04 HTPedrola 2004-05 to 2006-07; 20 SD Powell 2008-09 (Shared) MC Bragg 2008-09 (Shared); 2009 AJ Gode 2009-10 (Shared); 2012 | 98-99 (Shared 2), 2000-01 to 2001-02 |
| IJ Hansen 1998-99 (Shared 7) BM Shinnick 2000-01 (Shared 2); 200 JH Dawes 2000-01 (Shared 1); 200 GC Brown 2001-02 (Shared 1) NJ Kruger 2002-03 (Shared 1); 200 JB Neill 2003-04 HTPedrola 2004-05 to 2006-07; 20 SD Powell 2008-09 (Shared) MC Bragg 2008-09 (Shared); 2009 AJ Gode 2009-10 (Shared); 2012 | |
| BM Shinnick 2000-01 (Shared 2); 200 JH Dawes 2000-01 (Shared 1); 200 GC Brown 2001-02 (Shared 1) NJ Kruger 2002-03 (Shared 1); 200 JB Neill 2003-04 HTPedrola 2004-05 to 2006-07; 20 SD Powell 2008-09 (Shared) MC Bragg 2008-09 (Shared); 2009 AJ Gode 2009-10 (Shared); 2012 | |
| JH Dawes 2000-01 (Shared 1); 200 GC Brown 2001-02 (Shared 1) NJ Kruger 2002-03 (Shared 1); 200 JB Neill 2003-04 HTPedrola 2004-05 to 2006-07; 20 SD Powell 2008-09 (Shared) MC Bragg 2008-09 (Shared); 2009 AJ Gode 2009-10 (Shared); 2012 | 02-03 (Shared 3) |
| GC Brown 2001-02 (Shared 1) NJ Kruger 2002-03 (Shared 1); 200 JB Neill 2003-04 HTPedrola 2004-05 to 2006-07; 20 SD Powell 2008-09 (Shared) MC Bragg 2008-09 (Shared); 2009 AJ Gode 2009-10 (Shared); 2012 | |
| NJ Kruger 2002-03 (Shared 1); 200 JB Neill 2003-04 HTPedrola 2004-05 to 2006-07; 20 SD Powell 2008-09 (Shared) MC Bragg 2008-09 (Shared); 2009 AJ Gode 2009-10 (Shared); 2012 | × - ×- |
| JB Neill 2003-04 HTPedrola 2004-05 to 2006-07; 20 SD Powell 2008-09 (Shared) MC Bragg 2008-09 (Shared); 2009 AJ Gode 2009-10 (Shared); 2012 | 05-06 (Shared 1); 2006-07 (Shared 1); 2007-08; 2008-09 (Shared) |
| HTPedrola 2004-05 to 2006-07; 20 SD Powell 2008-09 (Shared) MC Bragg 2008-09 (Shared); 2009 AJ Gode 2009-10 (Shared); 2012 | 00 00 (000000 0), 2000 0. (000000 0), 2000 0) |
| SD Powell 2008-09 (Shared) MC Bragg 2008-09 (Shared); 2009 AJ Gode 2009-10 (Shared); 2012 | 011-12 (Shared 7) |
| MC Bragg 2008-09 (Shared); 2009 AJ Gode 2009-10 (Shared); 2012 | V |
| AJ Gode 2009-10 (Shared); 2012 | 9-10 (Shared) |
| ` '' | |
| 2010 11 (22 Sentiment | |
| JW Rogers 2011-12 (Shared 4) | , |
| AA Lockhart-Krause 2014-15 (Shared 3) | |
| JP (Josh) Neill 2021-22 (Shared); 2022 | 2-23 |
| JH (Jack) Beath 2021-22 (Shared) | |

FIRST GRADE ONE DAY GAME RECORDS

1000 RUNS


| | Player | Matches | Innings | Not Outs | 100s | Best Score | Runs | Average |
|----|---------------|---------|---------|-------------|------|---------------|------|---------|
| 1 | LA Carseldine | 73 | 70 | 7 | 3 | 130 | 2358 | 37.43 |
| 2 | ML Hayden | 41 | 41 | 4 | 4 | 167 | 1899 | 51.32 |
| 3 | AJ Gode | 54 | 53 | 6 | 4 | 139* | 1818 | 38.68 |
| 4 | AB Henschell | 58 | 48 | 12 | 3 | 113* | 1524 | 42.33 |
| 5 | CM Ephraims | 58 | 54 | 8 | 1 | 128* | 1473 | 32.02 |
| 6 | LD Pfeffer | 37 | 37 | 3 | 4 | 216 | 1410 | 41.47 |
| 7 | HT Pedrola | 51 | 50 | 4 | 0 | 80 | 1263 | 27.46 |
| 8 | TG Irvine | 56 | 53 | 9 | 2 | 114* | 1253 | 28.48 |
| 9 | NJ Kruger | 39 | 39 | 0 | 0 | 96 | 1116 | 28.62 |
| 10 | SG Law | 37 | 36 | 4 | 0 | 93* | 1108 | 34.63 |
| 11 | JD Wildermuth | 38 | 38 | 4 | 3 | 119 | 1048 | 30.82 |
| 12 | GC Brown | 48 | 46 | 1 | 2 | 120 | 1030 | 22.89 |

40 WICKETS

| | Player | Matches | Overs | Maidens | Runs | Wickets | Average |
|----|---------------|---------|-------|---------|------|---------|---------|
| 1 | DR Turner | 61 | 510 | 83 | 1801 | 100 | 18.01 |
| 2 | CJ Lanagan | 43 | 384 | 62 | 1343 | 72 | 18.65 |
| 3 | AJ Gode | 54 | 404 | 25 | 1850 | 70 | 26.43 |
| 4 | JH Dawes | 39 | 336 | 68 | 904 | 68 | 13.29 |
| 5 | MPW Jeh | 46 | 354 | 50 | 1253 | 53 | 23.64 |
| 6 | LA Carseldine | 73 | 268.2 | 31 | 1022 | 47 | 21.74 |
| 7 | DW Cottee | 38 | 300 | 38 | 1118 | 46 | 24.30 |
| 8 | PT McPhee | 23 | 203 | 11 | 805 | 45 | 17.89 |
| 9 | JG Dellit | 40 | 244 | 14 | 1099 | 44 | 24.98 |
| 10 | AB Henschell | 58 | 354 | 54 | 1287 | 43 | 29.93 |
| | MJ Petrie | 25 | 206.4 | 26 | 748 | 43 | 17.40 |
| 12 | HT Pedrola | 51 | 261.4 | 22 | 1048 | 41 | 25.56 |

30 DISMISSALS

| | Player | Matches | Catches | Stumpings | Total | | | | | | |
|---|---------------|---------|---------|-----------|-------|--|--|--|--|--|--|
| 1 | BM Shinnick | 57 | 82 | 10 | 92 | | | | | | |
| 2 | LD Pfeffer | 37 | 43 | 6 | 49 | | | | | | |
| 3 | PJ Drinnen | 18 | 33 | 6 | 39 | | | | | | |
| | AB Henschell | 58 | 39 | 0 | 39 | | | | | | |
| 5 | LA Carseldine | 73 | 36 | 0 | 36 | | | | | | |
| 6 | CM Ephraims | 58 | 35 | 0 | 35 | | | | | | |



Zanden Jeh has captured 100 wickets in all First Grade formats.

FIRST GRADE ONE DAY GAME RECORDS (continued)

CENTURIES

| Player | Score | Season | Opposition | Ground | |
|----------------|-------|---------|--------------------------|-------------------|--|
| AR Border | 116 | 1992/93 | Redlands | unknown | |
| | 107 | 1983/84 | Sandgate-Redcliffe | unknown | |
| GC Brown | 120 | 1993/94 | Northern Suburbs | Peter Easton Oval | |
| | 118 | 1987/88 | Toombul | Peter Easton Oval | |
| LA Carseldine | 130 | 2002/03 | Beenleigh/Logan | Peter Easton Oval | |
| | 116 | 2001/02 | Toombul | unknown | |
| | 111 | 2003/04 | unknown | unknown | |
| LR Dalton | 147 | 2000/01 | Beenleigh/Logan | Peter Easton Oval | |
| CM Ephraims | 128* | 1987/88 | unknown | unknown | |
| AJ Gode | 139* | 2017/18 | Ipswich-Logan | Peter Easton Oval | |
| | 125 | 2016/17 | Sandgate-Redcliffe | Trevor Hohns Oval | |
| | 111 | 2014/15 | Western Suburbs | Graceville #1 | |
| | 101 | 2012/13 | Redlands | Peter Easton Oval | |
| ML Hayden | 167 | 2003/04 | Toombul | Ken Mackay Oval | |
| | 137 | 1996/97 | University of Queensland | unknown | |
| | 113 | 1989/90 | University of Queensland | unknown | |
| | 100 | 1989/90 | unknown | unknown | |
| AB Henschell | 113* | 1993/94 | University of Queensland | unknown | |
| | 112* | 1992/93 | unknown | unknown | |
| | 106* | 1983/84 | Toombul | Peter Easton Oval | |
| TG Irvine | 114* | 2001/02 | Toombul | unknown | |
| | 101* | 1997/98 | Western Suburbs | unknown | |
| UT Khawaja | 162 | 2017/18 | Wynnum-Manly | Peter Easton Oval | |
| | 124* | 2020/21 | Sandgate-Redcliffe | Trevor Hohns Oval | |
| | 117* | 2021/22 | Sunshine Coast | Peter Easton Oval | |
| LD Pfeffer | 216 | 2020/21 | Wynnum-Manly | Albury Oval | |
| | 142 | 2020/21 | Redlands | Peter Easton Oval | |
| | 119* | 2019/20 | Gold Coast | Peter Easton Oval | |
| | 105 | 2017/18 | Gold Coast | Peter Easton Oval | |
| BD Schuhmacher | 111* | 2010/11 | Redlands | Peter Burge Oval | |
| JT Spargo | 110 | 2010/11 | Wynnum-Manly | Peter Easton Oval | |
| | 101 | 2011/12 | Beenleigh/Logan | Peter Easton Oval | |
| JM Walker | 109 | 1987/88 | University of Queensland | unknown | |
| KC Wessels | 137 | 1983/84 | Toombul | Peter Easton Oval | |
| JD Wildermuth | 119 | 2016/17 | University of Queensland | WEP Harris Oval | |
| | 113 | 2021/22 | Redlands | Peter Burge Oval | |
| | 102* | 2021/22 | University of Queensland | Peter Easton Oval | |

5 WICKETS IN AN INNINGS

| Player | Figures | Date | Opposition | Ground |
|-------------|---------|-----------|--------------------|--------------------------|
| MJ Petrie | 6-8 | 7-Jan-12 | Sandgate-Redcliffe | Peter Easton Oval |
| CL Knight | 6-31 | 7-Sep-19 | Redlands | Peter Burge Oval |
| DR Turner | 5-9 | 1-Nov-97 | unknown | unknown |
| DW Cottee | 5-14 | 1-Nov-92 | unknown | unknown |
| CJ Boyce | 5-14 | 17-Sep-22 | Toombul | Peter Easton Oval |
| IC Thompson | 5-17 | 1-Nov-02 | unknown | unknown |
| CJ Lanagan | 5-21 | 1-Nov-96 | Central Queensland | Maryborough |
| CJ Lanagan | 5-28 | 1-Nov-98 | Western Downs | Dalby |
| DW Cottee | 5-32 | 1-Nov-89 | unknown | unknown |
| BC Floros | 5-32 | 2-Oct-22 | Ipswich | Peter Easton Oval |
| AJ Gode | 5-35 | 21-Dec-13 | Sunshine Coast | John Blanck Oval |
| PT McPhee | 5-40 | 1-Nov-87 | unknown | unknown |
| DK Hines | 5-47 | 1-Nov-92 | unknown | unknown |
| SD Powell | 5-59 | 26-Oct-08 | Sunshine Coast | Brisbane Grammar Grounds |
| MJ Petrie | 5-59 | 7-Oct-12 | Redlands | Peter Easton Oval |

FIRST GRADE TWENTY 20 GAME RECORDS

200 RUNS

| | Player | Matches | Innings | Not Outs | 100s | Best Score | Runs | Average |
|----|--------------------|---------|---------|-------------|------|---------------|------|---------|
| 1 | AJ Gode | 77 | 76 | 5 | 3 | 179 | 2140 | 30.14 |
| 2 | LD Pfeffer | 49 | 49 | 4 | 1 | 105 | 1310 | 29.11 |
| 3 | JH Beath | 42 | 42 | 3 | 1 | 103* | 882 | 22.62 |
| 4 | JD Wildermuth | 30 | 29 | 3 | 0 | 85 | 678 | 26.08 |
| 5 | JT Spargo | 26 | 25 | 1 | 0 | 66 | 576 | 24.00 |
| 6 | LA Carseldine | 18 | 18 | 4 | 0 | 86 | 498 | 35.57 |
| 7 | AA Lockhart-Krause | 43 | 37 | 8 | 0 | 48* | 420 | 14.48 |
| 8 | JS Neill | 27 | 21 | 7 | 0 | 56 | 387 | 27.64 |
| 9 | HD Weibgen | 15 | 13 | 4 | 0 | 60 | 319 | 35.44 |
| 10 | DP McLachlan | 34 | 27 | 8 | 0 | 31 | 311 | 16.37 |
| 11 | ON Lynch | 21 | 19 | 7 | 0 | 44 | 296 | 24.67 |
| 12 | SS Kabel | 25 | 22 | 8 | 0 | 31 | 273 | 19.50 |
| 13 | JM Dascombe | 28 | 24 | 5 | 0 | 40 | 269 | 14.16 |
| 14 | NG Stevens | 14 | 14 | 0 | 0 | 50 | 207 | 14.79 |

15 WICKETS

| | Player | Matches | Overs | Maidens | Runs | Wickets | Best Bowling | 5 Wickets or more | Average |
|----|---------------|---------|-------|---------|------|---------|-----------------|-------------------|---------|
| 1 | AJ Gode | 77 | 252.1 | 1 | 1781 | 64 | 4-19 | - | 27.83 |
| 2 | JM Dascombe | 28 | 99.4 | 1 | 754 | 35 | 4-21 | - | 21.54 |
| 3 | LW Feldman | 29 | 104.3 | 1 | 624 | 34 | 3-6 | - | 18.35 |
| 4 | Z Jeh | 25 | 84 | 1 | 624 | 28 | 3-10 | - | 22.29 |
| 5 | MJ Petrie | 27 | 95.4 | 0 | 601 | 26 | 2-14 | - | 23.12 |
| 6 | CL Knight | 21 | 64.2 | 0 | 554 | 20 | 3-22 | - | 27.70 |
| | SD Powell | 18 | 56.1 | 0 | 485 | 20 | 4-7 | - | 24.25 |
| 8 | LA Carseldine | 18 | 55 | 0 | 370 | 18 | 2-1 | - | 20.56 |
| 9 | JD Wildermuth | 30 | 71 | 1 | 509 | 16 | 3-12 | - | 31.81 |
| 10 | GH Dockrell | 10 | 38.5 | 1 | 301 | 15 | 3-19 | - | 20.07 |
| | DM Whyte | 18 | 53.4 | 0 | 455 | 15 | 3-14 | - | 30.33 |

10 DISMISSALS

| | Player | Matches | Catches | Stumpings | Dismissals |
|---|--------------------|---------|---------|-----------|------------|
| 1 | LD Pfeffer | 49 | 23 | 8 | 31 |
| 2 | DP McLachlan | 34 | 21 | 4 | 25 |
| | AJ Gode | 77 | 25 | 0 | 25 |
| 4 | JH Beath | 42 | 20 | 0 | 20 |
| 5 | LJ Drennan | 18 | 13 | 3 | 16 |
| 6 | AA Lockhart-Krause | 43 | 11 | 2 | 13 |
| 7 | ON Lynch | 21 | 11 | 0 | 11 |
| | MC Bragg | 10 | 9 | 2 | 11 |
| 9 | SS Kabel | 25 | 10 | 0 | 10 |

SECOND GRADE TWO DAY BATTING - 1000 RUNS

| | ECOND GR | | | | | | | |
|-------|--------------------|---------|---------|----------|------|------------|------|---------|
| | Player | Matches | Innings | Not Outs | 100s | Best Score | Runs | Average |
| 1 | GC Brown | 141 | 180 | 7 | 6 | 145 | 5090 | 29.42 |
| 2 | AK Dudgeon | 119 | 149 | 14 | 6 | 182 | 3781 | 28.01 |
| 3 | AJ Brown | 123 | 149 | 10 | 2 | 132 | 3600 | 25.90 |
| 4 | RP Easton | 104 | 117 | 11 | 3 | 195 | 3083 | 29.08 |
| 5 | AR Forbes | 126 | 142 | 15 | 1 | 118* | 2897 | 22.81 |
| 6 | BC Marrinan | 117 | 127 | 16 | 3 | 121* | 2804 | 25.26 |
| 7 | MPW Jeh | 123 | 135 | 25 | 2 | 130 | 2527 | 22.97 |
| 8 | FA Short | 0 | 103 | 6 | 3 | 148 | 2249 | 23.19 |
| 9 | DW Picking | 7 | 93 | 8 | 0 | 92* | 2146 | 25.25 |
| 10 | J Badenhorst | 97 | 99 | 19 | 4 | 146 | 2143 | 26.79 |
| 11 | WC Iszlaub | 73 | 77 | 12 | 1 | 101 | 2120 | 32.62 |
| 12 | AA Lockhart-Krause | 60 | 74 | 9 | 2 | 235* | 2101 | 32.32 |
| 13 | OS Gilchrist | 43 | 62 | 5 | 4 | 176 | 2042 | 35.82 |
| 14 | JG Dellit | 57 | 75 | 6 | 3 | 129 | 2006 | 29.07 |
| 15 | WG Chapman | 93 | 103 | 12 | 1 | 129* | 1983 | 21.79 |
| 16 | WE Nolan | 118 | 148 | 23 | 0 | 92 | 1953 | 15.62 |
| | | | | | | | | |
| 17 | AG Haupt | 100 | 138 | 15 | 0 | 80 | 1819 | 14.79 |
| 18 | JD Nothdurft | 64 | 77 | 11 | 1 | 141 | 1808 | 27.39 |
| 19 | JF Welsh | 40 | 50 | 7 | 3 | 109 | 1729 | 40.21 |
| 20 | NJ King | 57 | 71 | 12 | 1 | 104* | 1685 | 28.56 |
| 21 | JT Harten | 40 | 48 | 8 | 4 | 204* | 1651 | 41.28 |
| 22 | GB Acton | 58 | 69 | 9 | 1 | 169* | 1643 | 27.38 |
| 23 | TGM Baines | 70 | 84 | 9 | 1 | 140 | 1641 | 21.88 |
| 24 | COM Farrell | 61 | 71 | 15 | 2 | 113 | 1608 | 28.71 |
| 25 | C Hoy | 85 | 112 | 11 | 0 | 68 | 1599 | 15.83 |
| 26 | KJ Logan | 100 | 99 | 14 | 2 | 113 | 1583 | 18.62 |
| 27 | BR Jennings | 57 | 72 | 10 | 1 | 100 | 1531 | 24.69 |
| 28 | SS Kabel | 58 | 68 | 7 | 1 | 150* | 1525 | 25.00 |
| 29 | CF Moncada | 46 | 60 | 10 | 1 | 105 | 1524 | 30.48 |
| 30 | GD Harvey | 54 | 58 | 7 | 1 | 104 | 1519 | 29.78 |
| 31 | MJ Toolis | 64 | 72 | 6 | 1 | 130 | 1499 | 22.71 |
| 32 | PD Whybird | 41 | 53 | 9 | 3 | 137 | 1479 | 33.61 |
| 33 | LT Bell | 72 | 82 | 11 | 0 | 74 | 1454 | 20.48 |
| _ | RG Perrett | | | | | | | |
| 34 | | 105 | 91 | 26 | 0 | 94 | 1439 | 22.14 |
| 35 | BD McLachlan | 60 | 63 | 5 | 0 | 81 | 1438 | 24.79 |
| 36 | MJE Wing | 53 | 68 | 8 | 1 | 119 | 1425 | 23.75 |
| 37 | CR Richards | 103 | 127 | 15 | 0 | 55 | 1403 | 12.53 |
| 38 | RD Haupt | 51 | 72 | 8 | 2 | 151 | 1402 | 21.91 |
| 39 | BJ Adams | 52 | 61 | 9 | 1 | 141 | 1395 | 26.83 |
| 40 | BD Evans | 33 | 42 | 3 | 2 | 105 | 1362 | 34.92 |
| | DJ Graham | 71 | 100 | 4 | 0 | 57 | 1362 | 14.19 |
| 42 | MA Wise | 44 | 51 | 3 | 2 | 120 | 1358 | 28.29 |
| 43 | JS Scott | 6 | 96 | 9 | 1 | 134 | 1350 | 15.52 |
| 44 | KL Biggs | 45 | 56 | 6 | 0 | 83* | 1334 | 26.68 |
| 45 | FA Vidler | 82 | 98 | 17 | 0 | 74 | 1316 | 16.25 |
| 46 | VR Gray | 0 | 161 | 29 | 0 | 39 | 1310 | 9.92 |
| 47 | DM Khan | 73 | 80 | 9 | 1 | 107 | 1306 | 18.39 |
| 48 | DJ Magee | 31 | 39 | 6 | 3 | 142* | 1274 | 38.61 |
| 49 | PD West | 37 | 49 | 9 | 1 | 100 | 1261 | 31.53 |
| 50 | LR Stutter | 38 | 43 | 1 | 1 | 136 | 1247 | 29.69 |
| 51 | MP Kling | 52 | 68 | 7 | 0 | 80 | 1247 | 20.38 |
| 52 | RF Shaw | 42 | 46 | 1 | 2 | 113* | 1195 | 26.56 |
| _ | VR Hodge | 0 | 60 | 7 | 2 | 109* | 1162 | 21.92 |
| 53 | • | | | | | | | |
| 54 | PL Cramb | 42 | 65 | 6 | 0 | 77 | 1153 | 19.54 |
| 55 | TH Nash | 103 | 109 | 17 | 0 | 79* | 1149 | 12.49 |
| 56 | GW Toshach | 24 | 31 | 1 | 5 | 139 | 1143 | 38.10 |
| 57 | MJ Nicol | 30 | 41 | 3 | 3 | 128* | 1122 | 29.53 |
| 58 | AJ Lynch | 0 | 107 | 6 | 0 | 58 | 1115 | 11.04 |
| 59 | GN Robins | 42 | 46 | 6 | 2 | 131* | 1097 | 27.43 |
| 60 | DR Waddell | 56 | 69 | 5 | 0 | 95 | 1075 | 16.80 |
| 61 | OG West | 26 | 35 | 5 | 1 | 100 | 1047 | 34.90 |
| 62 | KLM Harvey | 24 | 30 | 3 | 1 | 124 | 1041 | 38.56 |
| 63 | CS Lane | 34 | 38 | 6 | 2 | 122 | 1028 | 32.13 |
| 64 | TC Scott | 36 | 50 | 1 | 1 | 109 | 1015 | 20.71 |
| 65 | BA Morgan | 30 | 36 | 1 | 2 | 166 | 1012 | 28.91 |
| 66 | EJ Clegg | 0 | 73 | 4 | 1 | 134* | 1007 | 14.59 |
| 67 | CT Vinson | 0 | 26 | 2 | 4 | 130 | 1007 | 41.67 |
| _ J / | C1 + 1115O11 | U | 20 | - | - | 150 | 1000 | 71.07 |

SECOND GRADE TWO DAY BOWLING - 100 WICKETS

| | Player | Matches | Overs | Maidens | Runs | Wickets | Best Bowling | 5 Wickets or more | Average |
|----|--------------|---------|--------|---------|------|---------|-----------------|----------------------|---------|
| 1 | RAJ Anderson | 142 | 2630 | 708 | 6927 | 346 | 7-36 | 0 | 20.02 |
| 2 | TH Nash | 103 | 1372 | 242 | 3950 | 271 | 7-30 | 0 | 14.58 |
| 3 | RG Perrett | 105 | 1839 | 460 | 5103 | 257 | 7-18 | 0 | 19.86 |
| 4 | MPW Jeh | 123 | 2051 | 584 | 5262 | 235 | 7-24 | 0 | 22.39 |
| 5 | VR Gray | 0 | 1119 | 160 | 3733 | 233 | 10-63 | 0 | 16.02 |
| 6 | WE Nolan | 118 | 1008 | 130 | 3553 | 205 | 5-6 | 0 | 17.33 |
| 7 | GK Moore | 77 | 1082 | 190 | 3415 | 203 | 7-31 | 0 | 16.82 |
| 8 | JT Corrigan | 0 | 639 | 1 | 1831 | 200 | - | 0 | 9.16 |
| 9 | WB Hill | 0 | 739 | 0 | 1893 | 170 | - | 0 | 11.14 |
| | FA Short | 0 | 638 | 70 | 2608 | 170 | - | 0 | 15.34 |
| 11 | AR Forbes | 126 | 1382 | 263 | 4681 | 168 | - | 0 | 27.86 |
| 12 | J Badenhorst | 97 | 1170.3 | 239 | 3419 | 165 | 7-51 | 5 | 20.72 |
| 13 | EJ Clegg | 0 | 540 | 56 | 2122 | 159 | - | 0 | 13.35 |
| 14 | WC Iszlaub | 73 | 1395 | 270 | 4462 | 158 | 7-49 | 0 | 28.24 |
| 15 | FA Vidler | 82 | 677 | 95 | 2444 | 157 | 7-47 | 0 | 15.57 |
| 16 | CR Leggat | 78 | 997 | 154 | 3540 | 152 | - | 0 | 23.29 |
| 17 | C Hoy | 85 | 536 | 75 | 1885 | 132 | 5-33 | 0 | 14.28 |
| 18 | NT McMahon | 47 | 486 | 62 | 1693 | 126 | 8-30 | 0 | 13.44 |
| 19 | KJ Logan | 100 | 720 | 120 | 2359 | 124 | - | 0 | 19.02 |
| 20 | CS Lane | 34 | 530 | 125 | 1460 | 119 | 7-35 | 0 | 12.27 |
| 21 | ST Janes | 49 | 950 | 223 | 2831 | 116 | 7-52 | 0 | 24.41 |
| | RV Towner | 40 | 588 | 83 | 2083 | 116 | - | 0 | 17.96 |
| 23 | SS Kabel | 58 | 827.1 | 221 | 2107 | 110 | 5-22 | 4 | 19.15 |
| 24 | CJ Lanagan | 31 | 707 | 177 | 1839 | 108 | 8-52 | 1 | 17.03 |
| 25 | JG Dellit | 57 | 890.3 | 263 | 2417 | 107 | 6-40 | 1 | 22.59 |
| 26 | COM Farrell | 61 | 906.3 | 223 | 2375 | 105 | 6-52 | 2 | 22.62 |
| 27 | A Hendy | 0 | 391 | 0 | 1135 | 101 | - | 0 | 11.24 |

SECOND GRADE TWO DAY - 50 DISMISSALS

| | Player | Matches | Catches | Stumpings | Total |
|----|--------------------|---------|---------|-----------|-------|
| 1 | AA Lockhart-Krause | 60 | 92 | 10 | 102 |
| 2 | BC Marrinan | 117 | 91 | 6 | 97 |
| 3 | TGM Baines | 70 | 90 | 6 | 96 |
| | WG Chapman | 93 | 86 | 10 | 96 |
| 5 | PJ Irving | 34 | 84 | 10 | 94 |
| 6 | DR Waddell | 56 | 65 | 9 | 74 |
| 7 | GC Brown | 141 | 71 | 1 | 72 |
| 8 | DP McLachlan | 38 | 67 | 3 | 70 |
| | TR Mitchell | 38 | 60 | 10 | 70 |
| 10 | AD Moore | 33 | 67 | 2 | 69 |
| | AK Dudgeon | 119 | 69 | 0 | 69 |
| 12 | MPW Jeh | 123 | 63 | 0 | 63 |
| 13 | AR Forbes | 126 | 55 | 0 | 55 |
| 14 | RAJ Anderson | 142 | 52 | 0 | 52 |
| | GN Power | 28 | 49 | 3 | 52 |
| 16 | UD Thorne | 21 | 42 | 9 | 51 |
| 17 | AJ Brown | 123 | 50 | 0 | 50 |



Tom Collier receives the Gill Chapman Trophy for First Grade Squad Encouragement.

SECOND GRADE ONE DAY - 300 RUNS

| | Player | Matches | Innings | Not Outs | 100s | Best Score | Runs | Average |
|---|---------------|---------|---------|-------------|------|---------------|------|---------|
| 1 | SS Kabel | 20 | 19 | 0 | 1 | 135 | 631 | 33.21 |
| 2 | J Badenhorst | 29 | 28 | 2 | 0 | 65 | 531 | 20.42 |
| 3 | JS Neill | 12 | 11 | 0 | 0 | 82 | 389 | 35.36 |
| 4 | BD McLachlan | 21 | 19 | 4 | 0 | 74 | 380 | 25.33 |
| 5 | MJ Toolis | 20 | 20 | 0 | 1 | 116 | 378 | 18.90 |
| 6 | CG McElligott | 9 | 9 | 1 | 1 | 105 | 354 | 44.25 |
| 7 | J Knight | 17 | 15 | 1 | 0 | 81 | 337 | 24.07 |
| 8 | MJE Wing | 18 | 18 | 2 | 0 | 44 | 304 | 19.00 |

SECOND GRADE ONE DAY - 15 WICKETS

| | Player | Matches | Overs | Maidens | Runs | Wickets | Best Bowling | 5 Wickets or more | Average |
|---|--------------|---------|-------|---------|------|---------|-----------------|----------------------|---------|
| 1 | J Badenhorst | 29 | 213.2 | 16 | 1038 | 41 | 5-41 | 1 | 25.32 |
| 2 | SS Kabel | 20 | 160.3 | 12 | 712 | 23 | 4-50 | 0 | 30.96 |
| 3 | BD McLachlan | 21 | 135 | 9 | 590 | 22 | 3-25 | 0 | 26.82 |
| 4 | SA Asnicar | 10 | 79.3 | 1 | 370 | 21 | 4-64 | 0 | 17.62 |
| 5 | DM Whyte | 11 | 95.2 | 4 | 423 | 19 | 4-17 | 0 | 22.26 |
| 6 | CL Knight | 8 | 68.2 | 6 | 305 | 16 | 4-59 | 0 | 19.06 |

SECOND GRADE ONE DAY - 10 DISMISSALS

| | Player | Matches | Catches | Stumpings | Total |
|---|---------------|---------|---------|-----------|-------|
| 1 | J Badenhorst | 29 | 16 | 0 | 16 |
| 2 | CD Murphy | 9 | 12 | 1 | 13 |
| 3 | DP McLachlan | 13 | 8 | 4 | 12 |
| 4 | MG Shallcross | 7 | 10 | 0 | 10 |

SECOND GRADE TWENTY 20 - 250 RUNS

| | Player | Matches | Innings | Not Outs | 100s | Best Score | Runs | Average |
|---|--------------------|---------|---------|-------------|------|---------------|------|---------|
| 1 | SS Kabel | 31 | 30 | 2 | 0 | 66 | 649 | 23.18 |
| 2 | BD McLachlan | 26 | 23 | 3 | 0 | 55* | 437 | 21.85 |
| 3 | MJ Toolis | 25 | 23 | 3 | 0 | 67 | 413 | 20.65 |
| 4 | J Badenhorst | 34 | 31 | 0 | 0 | 44 | 371 | 11.97 |
| 5 | MJE Wing | 23 | 21 | 2 | 0 | 52 | 330 | 17.37 |
| 6 | GC Brown | 5 | 5 | 1 | 1 | 120* | 308 | 77.00 |
| 7 | J Knight | 18 | 18 | 1 | 0 | 36 | 255 | 15.00 |
| 8 | AA Lockhart-Krause | 10 | 10 | 2 | 0 | 67* | 254 | 31.75 |

SECOND GRADE TWENTY 20 - 15 WICKETS

| | Player | Matches | Overs | Maidens | Runs | Wickets | Best Bowling | 5 Wickets or more | Average |
|---|--------------|---------|-------|---------|------|---------|-----------------|----------------------|---------|
| 1 | J Badenhorst | 34 | 85.5 | 0 | 581 | 33 | 4-8 | 0 | 17.61 |
| 2 | SS Kabel | 31 | 100 | 0 | 733 | 33 | 4-20 | 0 | 22.21 |
| 3 | BD McLachlan | 26 | 79 | 3 | 503 | 22 | 4-4 | 0 | 22.86 |
| 4 | WJ Kruip | 8 | 31.2 | 0 | 166 | 16 | 4-12 | 0 | 10.38 |

SECOND GRADE TWENTY 20 - 10 DISMISSALS

| | Player | Matches | Catches | Stumpings | Total |
|---|--------------|---------|---------|-----------|-------|
| 1 | SS Kabel | 31 | 16 | 0 | 16 |
| 2 | BD McLachlan | 26 | 15 | 0 | 15 |
| 3 | ON Lynch | 14 | 13 | 0 | 13 |
| 4 | CD Murphy | 10 | 10 | 1 | 11 |
| 5 | DP McLachlan | 6 | 7 | 3 | 10 |

THIRD GRADE BATTING - 1000 RUNS

| | THIRD GRADE BATTING - 1000 KUNS | | | | | | | | | | |
|----|---------------------------------|---------|---------|----------|------|------------|------|---------|--|--|--|
| | Player | Matches | Innings | Not Outs | 100s | Best Score | Runs | Average | | | |
| 1 | GC Brown | 133 | 151 | 8 | 8 | 164 | 5138 | 35.93 | | | |
| 2 | DM Khan | 175 | 180 | 22 | 5 | 142 | 4625 | 29.27 | | | |
| 3 | WG Chapman | 113 | 135 | 17 | 5 | 207* | 3962 | 33.58 | | | |
| 4 | LS Jones | 170 | 266 | 11 | 0 | 73 | 3842 | 15.07 | | | |
| 5 | GW Mitchell | 121 | 138 | 13 | 1 | 113* | 2608 | 20.86 | | | |
| 6 | BR Jennings | 76 | 86 | 13 | 4 | 151* | 2384 | 32.66 | | | |
| 7 | MJ Weir | 69 | 94 | 11 | 2 | 112* | 2052 | 24.72 | | | |
| 8 | VF Thomas | 0 | 92 | 5 | 2 | 114* | 2025 | 23.28 | | | |
| 9 | AJ Brown | 69 | 78 | 6 | 1 | 122 | 1926 | 26.75 | | | |
| 10 | JL Harten | 87 | 119 | 7 | 0 | 90 | 1908 | 17.04 | | | |
| 11 | SD Grummitt | 75 | 66 | 13 | 4 | 147 | 1862 | 35.13 | | | |
| 12 | RF Shaw | 51 | 61 | 6 | 2 | 180 | 1837 | 33.40 | | | |
| 13 | SA Martin | 31 | 38 | 5 | 3 | 133 | 1592 | 48.24 | | | |
| 14 | DK Hickey | 78 | 82 | 15 | 1 | 100 | 1550 | 23.13 | | | |
| 15 | IA Noon | 78 | 108 | 12 | 0 | 73 | 1546 | 16.10 | | | |
| 16 | MPW Jeh | 89 | 92 | 19 | 1 | 100 | 1494 | 20.47 | | | |
| 17 | WE Nolan | 69 | 96 | 11 | 0 | 92 | 1467 | 17.26 | | | |
| 18 | C Hoy | 74 | 101 | 24 | 0 | 69 | 1440 | 18.70 | | | |
| 19 | SR Lawler | 119 | 107 | 27 | 0 | 79 | 1359 | 16.99 | | | |
| 20 | JM Stoddart | 62 | 78 | 11 | 0 | 68 | 1336 | 19.94 | | | |
| 21 | TR Mitchell | 69 | 78 | 10 | 0 | 75 | 1333 | 19.60 | | | |
| 22 | JR Jeha | 55 | 54 | 8 | 1 | 103* | 1320 | 28.70 | | | |
| 23 | AK Dudgeon | 32 | 34 | 3 | 4 | 136 | 1315 | 42.42 | | | |
| 24 | LA Dawes | 53 | 56 | 6 | 2 | 119 | 1286 | 25.72 | | | |
| 25 | TC Scott | 42 | 50 | 4 | 0 | 99 | 1250 | 27.17 | | | |
| 26 | BRJA Donker | 61 | 71 | 5 | 1 | 102 | 1233 | 18.68 | | | |
| 27 | ASM Tacey | 38 | 46 | 4 | 1 | 126* | 1226 | 29.19 | | | |
| 28 | MJ Law | 54 | 69 | 6 | 1 | 103 | 1225 | 19.44 | | | |
| 29 | KJ Easton | 70 | 84 | 17 | 0 | 58 | 1203 | 17.96 | | | |
| 30 | MKW Holmberg | 46 | 47 | 3 | 1 | 109 | 1128 | 25.64 | | | |
| 31 | BC Marrinan | 28 | 37 | 4 | 1 | 112 | 1127 | 34.15 | | | |
| | CA Proudlove | 63 | 59 | 7 | 0 | 87 | 1127 | 21.67 | | | |
| 33 | LC Bristow | 31 | 32 | 4 | 2 | 118 | 1101 | 39.32 | | | |
| 34 | DJ Graham | 51 | 69 | 8 | 0 | 79* | 1099 | 18.02 | | | |
| 35 | J Badenhorst | 41 | 38 | 5 | 0 | 99 | 1082 | 32.79 | | | |
| 36 | S Meredith | 28 | 35 | 5 | 1 | 133 | 1076 | 35.87 | | | |
| 37 | SR Muspratt | 41 | 52 | 12 | 0 | 81* | 1069 | 26.73 | | | |
| 38 | AV Landry | 0 | 38 | 4 | 2 | 113 | 1068 | 31.41 | | | |
| 39 | GF Martin | 41 | 55 | 4 | 0 | 67* | 1067 | 20.92 | | | |
| 40 | WJ Bramley | 40 | 48 | 7 | 1 | 116 | 1057 | 25.78 | | | |
| 41 | TR Bant | 28 | 37 | 4 | 1 | 104* | 1033 | 31.30 | | | |
| 42 | DGM Murphy | 40 | 59 | 2 | 0 | 85 | 1026 | 18.00 | | | |
| 43 | CR Leggat | 59 | 70 | 8 | 1 | 103* | 1020 | 16.45 | | | |
| 44 | G Waters | 31 | 40 | 2 | 1 | 126 | 1009 | 26.55 | | | |
| 45 | TL Dodson | 31 | 33 | 7 | 2 | 179* | 1005 | 38.65 | | | |

THIRD GRADE BOWLING - 100 WICKETS

| | Player | Matches | Overs | Maidens | Runs | Wickets | Best Bowling | 5 Wickets or more | Average |
|----|--------------|---------|--------|---------|------|---------|-----------------|----------------------|---------|
| 1 | LS Jones | 170 | 1336 | 120 | 5210 | 369 | 7-29 | 0 | 14.12 |
| 2 | DW Langdon | 66 | 971 | 181 | 3020 | 228 | 8-31 | 0 | 13.25 |
| 3 | TM Cramb | 91 | 951.1 | 144 | 3388 | 186 | 8-37 | 6 | 18.22 |
| 4 | SR Lawler | 119 | 1400 | 242 | 4596 | 176 | - | 0 | 26.11 |
| 5 | MPW Jeh | 89 | 1359.5 | 404 | 3433 | 172 | 7-75 | 3 | 19.96 |
| 6 | GE Baldwin | 78 | 575 | 37 | 2436 | 161 | 8-22 | 0 | 15.13 |
| 7 | WE Nolan | 69 | 666 | 86 | 2537 | 149 | 9-27 | 0 | 17.03 |
| 8 | MT Stubbings | 79 | 814 | 180 | 2607 | 145 | 6-39 | 4 | 17.98 |
| 9 | ST Barnard | 54 | 1030 | 196 | 3223 | 143 | 7-66 | 0 | 22.54 |
| 10 | G Blazak | 49 | 619 | 116 | 1940 | 140 | 8-42 | 0 | 13.86 |
| 11 | CP Hutton | 51 | 760.4 | 183 | 2086 | 131 | 6-33 | 3 | 15.92 |
| 12 | DK Hickey | 78 | 923 | 272 | 2345 | 127 | 6-10 | 0 | 18.46 |
| 13 | VF Thomas | 0 | 423 | 40 | 1807 | 121 | - | 0 | 14.93 |
| 14 | ST Janes | 45 | 893 | 287 | 2178 | 115 | 8-35 | 0 | 18.94 |
| 15 | CR Leggat | 59 | 478 | 78 | 1588 | 111 | 7-38 | 0 | 14.31 |
| | CA Proudlove | 63 | 704.1 | 150 | 2026 | 111 | 6-95 | 1 | 18.25 |
| 17 | AC Petrie | 37 | 434 | 62 | 1583 | 100 | 8-44 | 0 | 15.83 |

THIRD GRADE FIELDING - 50 DISMISSALS

| | Player | Matches | Catches | Stumpings | Total |
|----|-------------|---------|---------|-----------|-------|
| 1 | TR Mitchell | 69 | 96 | 16 | 112 |
| 2 | RA Cowles | 86 | 102 | 8 | 110 |
| 3 | DM Khan | 175 | 101 | 0 | 101 |
| 4 | JL Harten | 87 | 89 | 3 | 92 |
| 5 | SL Manteit | 56 | 83 | 8 | 91 |
| 6 | GC Brown | 133 | 86 | 0 | 86 |
| 7 | WG Chapman | 113 | 82 | 3 | 85 |
| 8 | GW Mitchell | 121 | 81 | 1 | 82 |
| 9 | A Marrinan | 32 | 63 | 8 | 71 |
| 10 | WA Garske | 33 | 55 | 9 | 64 |
| 11 | LS Jones | 170 | 57 | 3 | 60 |
| 12 | AJ Imrie | 43 | 55 | 4 | 59 |
| 13 | MB Lees | 32 | 47 | 9 | 56 |
| 14 | SR Lawler | 119 | 54 | 0 | 54 |
| | RF Shaw | 51 | 53 | 1 | 54 |
| 16 | JL Hughes | 22 | 47 | 3 | 50 |

FOURTH GRADE BATTING - 1000 RUNS

| | Player | Matches | Innings | Not Outs | 100s | Best Score | Runs | Average |
|----|---------------|---------|---------|----------|------|------------|------|---------|
| 1 | ML Dudgeon | 134 | 171 | 11 | 0 | 93 | 4287 | 26.79 |
| 2 | JM Stoddart | 151 | 176 | 24 | 1 | 108* | 4035 | 26.55 |
| 3 | LA Dawes | 81 | 91 | 12 | 4 | 146* | 3105 | 39.30 |
| 4 | BJ Boyd | 69 | 82 | 12 | 5 | 142 | 2596 | 37.09 |
| 5 | BRJA Donker | 132 | 131 | 14 | 3 | 138 | 2546 | 21.76 |
| 6 | MT Blackman | 75 | 83 | 11 | 1 | 101 | 2189 | 30.40 |
| 7 | IM Board | 86 | 117 | 15 | 0 | 89 | 2083 | 20.42 |
| 8 | PG Halpin | 76 | 100 | 8 | 1 | 130 | 2072 | 22.52 |
| 9 | TA Kimball | 82 | 105 | 7 | 0 | 82* | 2027 | 20.68 |
| 10 | BJ Irwin | 77 | 88 | 2 | 1 | 102* | 2007 | 23.34 |
| 11 | JS Scott | 81 | 125 | 14 | 0 | 83 | 1918 | 17.28 |
| 12 | MJ Law | 77 | 109 | 10 | 0 | 95 | 1896 | 19.15 |
| 13 | MT Jones | 109 | 104 | 25 | 0 | 94 | 1836 | 23.24 |
| 14 | D Toye | 53 | 70 | 7 | 6 | 160* | 1832 | 29.08 |
| 15 | K Hegerty | 90 | 117 | 18 | 0 | 95 | 1785 | 18.03 |
| 16 | PD Sherman | 62 | 76 | 8 | 2 | 150 | 1646 | 24.21 |
| 17 | DW Reeves | 55 | 63 | 11 | 1 | 135 | 1597 | 30.71 |
| 18 | AWC Thompson | 48 | 50 | 3 | 2 | 130 | 1584 | 33.70 |
| 19 | WG Chapman | 56 | 60 | 13 | 1 | 106 | 1563 | 33.26 |
| 20 | LB Hutley | 77 | 83 | 17 | 0 | 98 | 1525 | 23.11 |
| 21 | AR Anderson | 42 | 57 | 6 | 3 | 111 | 1452 | 28.47 |
| 22 | JR Jeha | 56 | 66 | 11 | 1 | 140* | 1426 | 25.93 |
| 23 | NJ Ryall | 55 | 55 | 4 | 2 | 109* | 1412 | 27.69 |
| 24 | GD Jennings | 44 | 56 | 8 | 2 | 156 | 1362 | 28.38 |
| 25 | SA Toon | 59 | 69 | 8 | 0 | 86 | 1328 | 21.77 |
| 26 | C Hoy | 86 | 99 | 18 | 0 | 71 | 1310 | 16.17 |
| 27 | PJE Nicholson | 35 | 39 | 3 | 2 | 129* | 1176 | 32.67 |
| 28 | DS Skirving | 60 | 64 | 11 | 1 | 111 | 1124 | 21.21 |
| 29 | GE Baldwin | 48 | 77 | 2 | 0 | 53 | 1110 | 14.80 |
| 30 | CR Leggat | 56 | 65 | 6 | 0 | 87 | 1080 | 18.31 |
| 31 | ML Shinnick | 59 | 67 | 5 | 0 | 99 | 1077 | 17.37 |
| 32 | DM Khan | 43 | 44 | 3 | 1 | 126 | 1074 | 26.20 |
| 33 | MKW Holmberg | 25 | 34 | 4 | 3 | 158 | 1052 | 35.07 |
| 34 | M Gavril | 28 | 42 | 6 | 1 | 101* | 1050 | 29.17 |
| 35 | L Nikolovski | 38 | 47 | 4 | 0 | 93 | 1044 | 24.28 |
| 36 | CF Kempnich | 146 | 132 | 41 | 0 | 56* | 1043 | 11.46 |
| 37 | JL Harten | 39 | 58 | 4 | 0 | 82 | 1009 | 18.69 |

FOURTH GRADE BOWLING - 100 WICKETS

| | Player | Matches | Overs | Maidens | Runs | Wickets | Best Bowling | 5 Wickets or more | Average |
|----|----------------|---------|-------|---------|------|---------|-----------------|----------------------|---------|
| 1 | CF Kempnich | 146 | 1808 | 487 | 4651 | 277 | 8-83 | 2 | 16.79 |
| 2 | EL Hoare | 57 | 842 | 143 | 2720 | 223 | 7-23 | 0 | 12.2 |
| 3 | MJ Tucker | 81 | 1163 | 302 | 2906 | 216 | 8-26 | 1 | 13.45 |
| 4 | K Hegerty | 90 | 715 | 121 | 2598 | 161 | 7-32 | 0 | 16.14 |
| 5 | SC Barlow | 36 | 783 | 199 | 2038 | 138 | 8-60 | 0 | 14.77 |
| 6 | BJ Boyd | 69 | 687.1 | 159 | 1791 | 136 | 8-35 | 2 | 13.17 |
| 7 | MB Irwin | 68 | 839 | 202 | 2226 | 124 | 8-43 | 0 | 17.95 |
| | KR Rogers | 69 | 818 | 153 | 2302 | 124 | 6-77 | 0 | 18.56 |
| 9 | RG Perrett | 45 | 796 | 207 | 2033 | 115 | 7-31 | 0 | 17.68 |
| 10 | CR Leggat | 56 | 536 | 103 | 1603 | 114 | 0-0 | 0 | 14.06 |
| 11 | AL Duncan | 25 | 332 | 75 | 927 | 107 | 8-14 | 0 | 8.66 |
| | GN Fitzpatrick | 66 | 429 | 71 | 1381 | 107 | 8-7 | 0 | 12.91 |
| | WE Nolan | 42 | 450 | 51 | 1734 | 107 | 0-0 | 0 | 16.21 |
| 14 | FM Francke | 33 | 656 | 158 | 1631 | 105 | 7-42 | 1 | 15.53 |
| | DS Skirving | 60 | 635 | 137 | 1786 | 105 | 6-7 | 0 | 17.01 |
| 16 | GE Baldwin | 48 | 339 | 24 | 1598 | 104 | - | 0 | 15.37 |
| | MT Blackman | 75 | 603.1 | 120 | 1609 | 104 | 5-43 | 1 | 15.47 |
| 18 | FJ Oberthur | 47 | 336 | 24 | 1462 | 103 | - | 0 | 14.19 |
| 19 | AC Petrie | 19 | 295 | 37 | 1144 | 102 | 8-44 | 0 | 11.22 |
| | R Squire | 32 | 401 | 84 | 1160 | 102 | 7-13 | 0 | 11.37 |
| 21 | G Crispe | 14 | 284 | 49 | 888 | 100 | 7-36 | 0 | 8.88 |

FOURTH GRADE FIELDING - 50 DISMISSALS

| | Player | Matches | Catches | Stumpings | Total |
|----|-------------|---------|---------|-----------|-------|
| 1 | MT Jones | 109 | 150 | 26 | 176 |
| 2 | ML Dudgeon | 134 | 119 | 0 | 119 |
| 3 | RA Cowles | 65 | 80 | 29 | 109 |
| 4 | BRJA Donker | 132 | 103 | 0 | 103 |
| 5 | PN Crouch | 56 | 88 | 5 | 93 |
| 6 | ML Shinnick | 59 | 72 | 5 | 77 |
| 7 | JM Stoddart | 151 | 73 | 0 | 73 |
| 8 | IC Vallely | 38 | 63 | 8 | 71 |
| 9 | KR Rogers | 69 | 57 | 0 | 57 |
| | LA Dawes | 81 | 57 | 0 | 57 |
| | K Hegerty | 90 | 57 | 0 | 57 |
| 12 | JS Scott | 81 | 41 | 11 | 52 |
| 13 | CF Kempnich | 146 | 51 | 0 | 51 |

FIFTH GRADE BATTING - 1000 RUNS

| | Player | Matches | Innings | Not Outs | 100s | Best Score | Runs | Average |
|----|--------------|---------|---------|----------|------|------------|------|---------|
| 1 | BJ Irwin | 115 | 155 | 9 | 7 | 178 | 4555 | 31.20 |
| 2 | RP Kay | 83 | 96 | 4 | 3 | 126 | 2704 | 29.39 |
| 3 | MG McFadden | 120 | 135 | 18 | 4 | 155 | 2643 | 22.59 |
| 4 | KR Rogers | 98 | 107 | 22 | 3 | 139 | 2613 | 30.74 |
| 5 | SA Toon | 71 | 82 | 8 | 2 | 129 | 2261 | 30.55 |
| 6 | CM Skinner | 109 | 113 | 7 | 2 | 113 | 2220 | 20.94 |
| 7 | WR Hamburger | 57 | 67 | 13 | 4 | 138* | 1958 | 36.26 |
| 8 | MB Irwin | 74 | 76 | 8 | 3 | 127 | 1921 | 28.25 |
| 9 | MT Blackman | 62 | 65 | 11 | 3 | 141* | 1781 | 32.98 |
| 10 | GF Martin | 70 | 87 | 11 | 3 | 116 | 1640 | 21.58 |
| 11 | BJ Carroll | 104 | 95 | 27 | 0 | 96 | 1466 | 21.56 |
| 12 | J Voll | 108 | 103 | 19 | 1 | 146 | 1460 | 17.38 |
| 13 | LA Dawes | 35 | 42 | 7 | 2 | 123 | 1378 | 39.37 |
| 14 | GD Jennings | 33 | 41 | 6 | 4 | 228* | 1362 | 38.91 |
| 15 | SE Rankine | 51 | 60 | 9 | 1 | 112 | 1271 | 24.92 |
| 16 | JD O'Connor | 45 | 52 | 3 | 1 | 100 | 1194 | 24.37 |
| 17 | CF Kempnich | 76 | 87 | 13 | 0 | 89 | 1146 | 15.49 |
| 18 | NJ Millard | 43 | 48 | 12 | 1 | 132* | 1123 | 31.19 |
| 19 | PD Sherman | 34 | 40 | 9 | 3 | 113 | 1096 | 35.35 |
| 20 | JE Robinson | 53 | 61 | 2 | 1 | 120 | 1015 | 17.20 |
| | BA Saw | 39 | 45 | 3 | 1 | 102 | 1015 | 24.17 |

FIFTH GRADE BOWLING - 100 WICKETS

| | | | 100 WICHELD | | | | | | |
|---|-------------|---------|-------------|---------|------|---------|-----------------|----------------------|---------|
| | Player | Matches | Overs | Maidens | Runs | Wickets | Best Bowling | 5 Wickets or more | Average |
| 1 | BJ Carroll | 104 | 1457 | 301 | 4467 | 220 | 6-35 | 0 | 20.30 |
| 2 | J Voll | 108 | 1138.2 | 254 | 3028 | 200 | 6-7 | 2 | 15.14 |
| 3 | CF Kempnich | 76 | 1020.5 | 263 | 2741 | 185 | 6-103 | 2 | 14.82 |
| | KR Rogers | 98 | 1035 | 242 | 2723 | 185 | 8-72 | 0 | 14.72 |
| 5 | MB Irwin | 74 | 1135 | 345 | 2560 | 161 | 6-21 | 0 | 15.90 |
| 6 | MT Blackman | 62 | 710.4 | 196 | 1735 | 132 | 6-6 | 5 | 13.14 |
| 7 | LR Warner | 63 | 734 | 125 | 2502 | 114 | 6-43 | 0 | 21.95 |
| 8 | GF Martin | 70 | 694 | 148 | 2031 | 113 | 7-22 | 0 | 17.97 |
| 9 | AR Horgan | 50 | 618.1 | 154 | 1712 | 109 | 6-13 | 4 | 15.71 |

FIFTH GRADE FIELDING - 50 DISMISSALS

| | Player | Matches | Catches | Stumpings | Total |
|----|-------------|---------|---------|-----------|-------|
| 1 | RP Kay | 83 | 82 | 20 | 102 |
| 2 | ML Shinnick | 56 | 83 | 5 | 88 |
| 3 | KR Rogers | 98 | 84 | 0 | 84 |
| 4 | CM Skinner | 109 | 77 | 2 | 79 |
| 5 | MG McFadden | 120 | 63 | 0 | 63 |
| 6 | PJ Hanrahan | 43 | 56 | 6 | 62 |
| 7 | IC Vallely | 49 | 54 | 6 | 60 |
| 8 | BJ Irwin | 115 | 57 | 0 | 57 |
| 9 | KG Tuite | 101 | 54 | 0 | 54 |
| 10 | BJ Carroll | 104 | 53 | 0 | 53 |
| 11 | PN Crouch | 20 | 47 | 4 | 51 |

SIXTH GRADE BATTING - 1000 RUNS

| | Player | Matches | Innings | Not Outs | 100s | Best Score | Runs | Average |
|----|---------------|---------|---------|----------|------|------------|------|---------|
| 1 | ML Shinnick | 166 | 160 | 18 | 4 | 137 | 4215 | 29.68 |
| 2 | JJ Hicks | 79 | 80 | 7 | 4 | 137 | 2487 | 34.07 |
| 3 | ML Dudgeon | 73 | 83 | 5 | 2 | 168 | 2300 | 29.49 |
| 4 | FL Rees | 65 | 69 | 14 | 1 | 100* | 1808 | 32.87 |
| 5 | B Badenhorst | 116 | 112 | 13 | 1 | 104* | 1590 | 16.06 |
| 6 | MT Blackman | 43 | 46 | 6 | 2 | 234* | 1588 | 39.70 |
| 7 | MG McFadden | 86 | 92 | 12 | 1 | 108 | 1557 | 19.46 |
| 8 | GC Brown | 43 | 50 | 1 | 4 | 109 | 1323 | 27.00 |
| 9 | MA Friend | 62 | 69 | 3 | 0 | 83 | 1248 | 18.91 |
| 10 | SA Rees | 93 | 96 | 16 | 0 | 99 | 1215 | 15.19 |
| 11 | BA Pendergast | 67 | 66 | 7 | 0 | 69 | 1194 | 20.24 |
| 12 | KJ Coleman | 57 | 51 | 9 | 0 | 86* | 1180 | 28.10 |
| 13 | AJ Watkinson | 44 | 46 | 3 | 2 | 153 | 1126 | 26.19 |
| 14 | JD O'Connor | 33 | 42 | 2 | 1 | 103 | 1069 | 26.73 |

SIXTH GRADE BOWLING - 100 WICKETS

| | Player | Matches | Overs | Maidens | Runs | Wickets | Best Bowling | 5 Wickets or more | Average |
|---|--------------|---------|--------|---------|------|---------|-----------------|----------------------|---------|
| 1 | CF Kempnich | 234 | 2618.1 | 844 | 5598 | 447 | 7-16 | 7 | 12.52 |
| 2 | BT Wilson | 72 | 844.2 | 188 | 2369 | 183 | 6-11 | 7 | 12.95 |
| 3 | B Badenhorst | 116 | 852.3 | 195 | 2398 | 132 | 5-24 | 1 | 18.17 |
| 4 | CIF Rees | 75 | 709.5 | 154 | 2183 | 121 | 6-31 | 3 | 18.04 |
| 5 | MB Irwin | 53 | 698 | 187 | 1732 | 114 | 6-25 | 0 | 15.19 |
| 6 | BJ Stinson | 42 | 546.5 | 162 | 1407 | 106 | 7-16 | 6 | 13.27 |
| 7 | KJ Coleman | 57 | 605.4 | 232 | 1276 | 105 | 6-8 | 4 | 12.15 |

SIXTH GRADE FIELDING - 50 DISMISSALS

| | Player | Matches | Catches | Stumpings | Total |
|---|-------------|---------|---------|-----------|-------|
| 1 | ML Shinnick | 166 | 129 | 31 | 160 |
| 2 | CF Kempnich | 234 | 83 | 0 | 83 |
| 3 | JK Bowe | 60 | 68 | 2 | 70 |
| 4 | ST Hicks | 41 | 50 | 13 | 63 |
| 5 | SA Rees | 93 | 56 | 4 | 60 |
| 6 | JS Johnston | 26 | 46 | 12 | 58 |

SUB DISTRICTS / WAREHOUSE BATTING - 1000 RUNS

| | Player | Matches | Innings | Not Outs | 100s | Best Score | Runs | Average |
|----|---------------|---------|---------|----------|------|------------|------|---------|
| 1 | PF Lynch | 250 | 290 | 28 | 0 | 92 | 4974 | 18.98 |
| 2 | IB Dewar | 97 | 122 | 20 | 2 | 128* | 3654 | 35.82 |
| 3 | WR Hamburger | 109 | 126 | 21 | 3 | 151 | 3097 | 29.50 |
| 4 | LA Dawes | 131 | 167 | 23 | 1 | 101* | 2900 | 20.14 |
| 5 | MB Irwin | 249 | 232 | 46 | 0 | 72* | 2702 | 14.53 |
| 6 | SD Farley | 110 | 127 | 16 | 1 | 128 | 2453 | 22.10 |
| 7 | PD Kent | 119 | 160 | 23 | 2 | 126* | 2324 | 16.96 |
| 8 | CJ Sheehan | 85 | 119 | 18 | 1 | 145 | 2223 | 22.01 |
| 9 | AA Coolwell | 74 | 95 | 10 | 3 | 111* | 2177 | 25.61 |
| 10 | AR Horgan | 58 | 65 | 8 | 3 | 110* | 1892 | 33.19 |
| 11 | JK Bowe | 52 | 69 | 7 | 1 | 182* | 1829 | 29.50 |
| 12 | CS Baldwin | 75 | 82 | 13 | 0 | 99 | 1759 | 25.49 |
| 13 | DW Moorhouse | 175 | 206 | 28 | 0 | 77 | 1608 | 9.03 |
| 14 | PM Horgan | 42 | 42 | 10 | 2 | 120* | 1466 | 45.81 |
| 15 | JE Boyd | 111 | 122 | 15 | 0 | 63* | 1423 | 13.30 |
| 16 | KG Tuite | 206 | 200 | 45 | 0 | 50 | 1402 | 9.05 |
| 17 | GM Currie | 90 | 116 | 13 | 0 | 77* | 1369 | 13.29 |
| 18 | R Musumeci | 75 | 100 | 10 | 0 | 81 | 1334 | 14.82 |
| 19 | RH Jones | 164 | 168 | 20 | 0 | 55 | 1256 | 8.49 |
| 20 | DJ Mackie | 161 | 141 | 29 | 0 | 62* | 1212 | 10.82 |
| 21 | J Voll | 102 | 106 | 16 | 0 | 67* | 1183 | 13.14 |
| 22 | BW Rainbow | 60 | 80 | 5 | 0 | 77 | 1154 | 15.39 |
| 23 | SJ French | 103 | 112 | 24 | 0 | 54* | 1101 | 12.51 |
| 24 | GJ Carlson | 70 | 71 | 11 | 0 | 88* | 1096 | 18.27 |
| 25 | ML Harvey | 48 | 60 | 3 | 1 | 150 | 1020 | 17.89 |
| 26 | ZT Pendergast | 55 | 62 | 5 | 0 | 77 | 1005 | 17.63 |

SUB DISTRICTS / WAREHOUSE BOWLING - 100 WICKETS

| | Player | Matches | Overs | Maidens | Runs | Wickets | Best Bowling | 5 Wickets or more | Average |
|----|--------------|---------|--------|---------|------|---------|-----------------|----------------------|---------|
| 1 | DJ Mackie | 161 | 2107.1 | 515 | 5390 | 505 | 8-69 | 21 | 10.67 |
| 2 | KIR McKay | 273 | 1569.3 | 150 | 7422 | 349 | 6-30 | 4 | 21.27 |
| 3 | JP Alexander | 106 | 1159.3 | 233 | 3610 | 301 | 8-27 | 17 | 11.99 |
| 4 | SD Farley | 110 | 1341.2 | 355 | 3777 | 280 | 6-18 | 0 | 13.49 |
| 5 | KG Tuite | 206 | 1071.5 | 254 | 3250 | 240 | 6-29 | 1 | 13.54 |
| 6 | IB Dewar | 97 | 1203.4 | 342 | 2793 | 238 | 7-32 | 1 | 11.74 |
| 7 | GJ Carlson | 70 | 629.4 | 221 | 1306 | 193 | 8-25 | 10 | 6.77 |
| 8 | MB Irwin | 249 | 863 | 164 | 2699 | 185 | 7-13 | 0 | 14.59 |
| 9 | J Voll | 102 | 769.1 | 175 | 2234 | 171 | 9-24 | 1 | 13.06 |
| 10 | RH Jones | 164 | 652.3 | 121 | 2083 | 138 | 6-24 | 5 | 15.09 |
| 11 | AR Horgan | 58 | 521.4 | 127 | 1367 | 122 | 8-44 | 3 | 11.20 |
| 12 | MM Hughes | 102 | 708.4 | 121 | 2596 | 117 | 4-19 | 0 | 22.19 |
| 13 | DK Hickey | 29 | 423 | 170 | 792 | 103 | 5-14 | 0 | 7.69 |
| 14 | PD Stout | 42 | 410 | 75 | 1267 | 100 | 6-36 | 0 | 12.67 |

SUB DISTRICTS / WAREHOUSE FIELDING - 50 DISMISSALS

| | Player | Matches | Catches | Stumpings | Total |
|----|--------------|---------|---------|-----------|-------|
| 1 | PD Kent | 119 | 106 | 36 | 142 |
| 2 | PF Lynch | 250 | 120 | 0 | 120 |
| 3 | KG Tuite | 206 | 116 | 0 | 116 |
| 4 | KT Tuite | 107 | 96 | 18 | 114 |
| 5 | MB Irwin | 249 | 112 | 0 | 112 |
| 6 | WR Hamburger | 109 | 98 | 6 | 104 |
| 7 | BW Rainbow | 60 | 56 | 19 | 75 |
| 8 | JE Boyd | 111 | 71 | 1 | 72 |
| 9 | DW Moorhouse | 175 | 70 | 0 | 70 |
| 10 | DJ Mackie | 161 | 67 | 0 | 67 |
| 11 | MG Horswill | 59 | 53 | 13 | 66 |
| 12 | RB Graham | 44 | 53 | 11 | 64 |
| 13 | KIR McKay | 273 | 62 | 0 | 62 |
| 14 | CJ Sheehan | 85 | 60 | 1 | 61 |
| 15 | JP Alexander | 106 | 60 | 0 | 60 |
| 16 | HB Boyd | 32 | 52 | 7 | 59 |
| 17 | LA Dawes | 131 | 58 | 0 | 58 |
| 18 | IB Dewar | 97 | 57 | 0 | 57 |
| 19 | SD Farley | 110 | 51 | 0 | 51 |

OVER 40's GRADE BATTING - 300 RUNS

| | Player | Matches | Innings | Not Outs | 100s | Best Score | Runs | Average |
|----|--------------|---------|---------|----------|------|------------|------|---------|
| 1 | JM Stoddart | 73 | 72 | 8 | 0 | 96 | 1368 | 21.38 |
| 2 | PD Sherman | 54 | 54 | 6 | 0 | 74 | 1194 | 24.88 |
| 3 | DM Khan | 32 | 31 | 8 | 0 | 64* | 852 | 37.04 |
| 4 | GC Brown | 19 | 18 | 3 | 0 | 95 | 577 | 38.47 |
| 5 | LA Dawes | 20 | 20 | 1 | 0 | 74* | 556 | 29.26 |
| 6 | WG Chapman | 35 | 34 | 8 | 0 | 68 | 528 | 20.31 |
| 7 | BC Marrinan | 19 | 18 | 2 | 0 | 93* | 423 | 26.44 |
| 8 | ST Janes | 44 | 37 | 13 | 0 | 73* | 386 | 16.08 |
| 9 | MA Gulliver | 29 | 26 | 3 | 0 | 55* | 367 | 15.96 |
| 10 | AA Coolwell | 17 | 15 | 4 | 0 | 47 | 366 | 33.27 |
| 11 | SD Farley | 26 | 22 | 3 | 0 | 60 | 345 | 18.16 |
| 12 | MG Horswill | 37 | 26 | 2 | 0 | 51* | 340 | 14.17 |
| 13 | RJM Crawford | 27 | 23 | 2 | 0 | 37 | 305 | 14.52 |
| 14 | MD Banvill | 23 | 23 | 1 | 0 | 30 | 302 | 13.73 |
| | P Spence | 52 | 40 | 10 | 0 | 22* | 302 | 10.07 |

OVER 40's GRADE BOWLING - 20 WICKETS

| | Player | Matches | Overs | Maidens | Runs | Wickets | Best Bowling | 5 Wickets or more | Average |
|---|--------------|---------|-------|---------|------|---------|-----------------|----------------------|---------|
| 1 | SJ Gode | 43 | 213.1 | 12 | 1022 | 59 | 5-24 | 1 | 17.32 |
| 2 | ST Janes | 44 | 195.4 | 24 | 920 | 47 | 5-20 | 0 | 19.57 |
| 3 | MF Frame | 36 | 187.5 | 14 | 883 | 38 | 4-6 | 0 | 23.24 |
| 4 | PD Sherman | 54 | 128.2 | 4 | 607 | 35 | 4-17 | 0 | 17.34 |
| 5 | RJM Crawford | 27 | 117.1 | 5 | 664 | 34 | 4-28 | 0 | 19.53 |
| 6 | SD Farley | 26 | 139 | 21 | 501 | 30 | 3-10 | 0 | 16.70 |
| 7 | BM Dascombe | 24 | 126.4 | 11 | 611 | 24 | 4-26 | 0 | 25.46 |
| 8 | JR Whyte | 14 | 76 | 8 | 312 | 21 | 3-20 | 0 | 14.86 |
| 9 | AA Coolwell | 17 | 102.5 | 9 | 432 | 20 | 3-35 | 0 | 21.60 |
| | MA Gulliver | 29 | 92.2 | 5 | 464 | 20 | 3-10 | 0 | 23.20 |
| | RV Towner | 22 | 130 | 23 | 538 | 20 | 3-8 | 0 | 26.90 |

OVER 40's GRADE FIELDING - 10 DISMISSALS

| | Player | Matches | Catches | Stumpings | Total |
|---|-------------|---------|---------|-----------|-------|
| 1 | P Spence | 52 | 28 | 4 | 32 |
| 2 | MG Horswill | 37 | 21 | 6 | 27 |
| 3 | JM Stoddart | 73 | 18 | 0 | 18 |
| | PD Sherman | 54 | 18 | 0 | 18 |
| 5 | RA Cowles | 30 | 9 | 5 | 14 |
| 6 | WG Chapman | 35 | 11 | 1 | 12 |
| | ST Janes | 44 | 12 | 0 | 12 |
| 8 | AA Coolwell | 17 | 11 | 0 | 11 |
| | MF Frame | 36 | 11 | 0 | 11 |

UNDER 19 GRADE BATTING - 500 RUNS

| | Player | Era | Matches | Innings | Not Outs | 100s | Best Score | Runs | Average | Cat/St |
|---|------------|---------|---------|---------|----------|------|------------|------|---------|--------|
| 1 | SG Law | 1984-88 | 15 | 17 | 5 | 4 | 202* | 1129 | 94.08 | 10 |
| 2 | GI Foley | 1983-87 | 21 | 23 | 5 | 2 | 156 | 909 | 50.50 | 7 |
| 3 | ML Hayden | 1988-91 | 14 | 14 | 2 | 4 | 130* | 736 | 61.33 | 14 |
| 4 | DW Reeves | 1990-93 | 11 | 11 | 2 | 1 | 119* | 631 | 70.11 | 4 |
| 5 | MJ Nicol | 2004-08 | 10 | 10 | 2 | 3 | 115* | 614 | 76.75 | 4 |
| 6 | HD Weibgen | 2020-23 | 11 | 11 | 6 | 1 | 137 | 592 | 118.40 | 6 |
| 7 | GC Brown | 1982-85 | 18 | 18 | 0 | 1 | 153 | 580 | 32.22 | 12/1 |

UNDER 19 GRADE BOWLING - 25 WICKETS

| | Player | Era | Matches | Overs | Maidens | Runs | Wickets | Best Bowling | 5 Wickets or more | Average | Cat/St |
|---|---------------|---------|---------|-------|---------|------|---------|-----------------|----------------------|---------|--------|
| 1 | JE Bourke | 1969-73 | 26 | 299 | 58 | 872 | 101 | 8-22 | 0 | 8.63 | 9 |
| 2 | J Waldron | 1983-87 | 17 | 278 | 70 | 774 | 36 | - | 0 | 21.50 | 4 |
| 3 | ID Williamson | 1984-88 | 15 | 269 | 59 | 856 | 33 | - | 0 | 25.94 | 8 |
| 4 | Z Jeh | 2020-22 | 11 | 101.5 | 19 | 240 | 29 | 4-5 | 0 | 8.28 | 6 |
| | DW Cottee | 1981-85 | 23 | 186 | 45 | 524 | 29 | 7-28 | 0 | 18.07 | 9 |
| 6 | J Badenhorst | 2006-09 | 12 | 84.1 | 13 | 329 | 25 | 4-24 | 0 | 13.16 | 6 |
| 7 | GI Foley | 1983-87 | 21 | 185 | 40 | 567 | 25 | - | 0 | 22.68 | 7 |

UNDER 18 GRADE BATTING - 750 RUNS

| | Player | Era | Matches | Innings | Not Outs | 100s | Best Score | Runs | Average |
|----|--------------|---------|---------|---------|----------|------|------------|------|---------|
| 1 | WG Chapman | 1963-65 | 32 | 46 | 3 | 2 | 136 | 1078 | 25.07 |
| 2 | DE Barber | 1953-57 | 43 | 60 | 12 | | 91* | 1063 | 22.15 |
| 3 | MKW Holmberg | 1978-83 | 41 | 52 | 3 | | 82 | 1001 | 20.43 |
| 4 | RD Heilbronn | 1982-84 | 18 | 21 | 3 | 3 | 169 | 991 | 55.06 |
| 5 | GJ Power | 1970-74 | 33 | 42 | 4 | 2 | 157 | 963 | 25.34 |
| 6 | PA Davis | 1986-89 | 28 | 34 | 5 | | 94 | 962 | 33.17 |
| 7 | DW Cottee | 1981-84 | 32 | 36 | 4 | 1 | 129 | 959 | 29.97 |
| 8 | P Gibson | 1966-69 | 33 | 45 | 3 | 1 | 102 | 959 | 22.83 |
| 9 | NJ King | 1957-60 | 32 | 34 | 10 | | 91 | 893 | 37.21 |
| 10 | DJ Greaves | 1948-51 | 27 | 34 | 4 | 1 | 115* | 830 | 27.67 |
| 11 | BS Warlow | 1954-58 | 34 | 47 | 6 | | 74 | 824 | 20.10 |
| 12 | A Hooper | 1980-83 | 23 | 31 | 3 | 1 | 108 | 797 | 28.46 |
| 13 | PC Chatman | 1969-74 | 28 | 34 | 2 | 1 | 105* | 787 | 24.59 |
| | RP Easton | 1950-53 | 20 | 30 | 2 | 1 | 114 | 787 | 28.11 |
| 15 | T Long | 1956-60 | 39 | 54 | 11 | | 69* | 764 | 17.77 |

UNDER 18 GRADE BOWLING - 75 WICKETS

| | Player | Era | Matches | Overs | Maidens | Runs | Wickets | Average |
|---|------------|---------|---------|-------|---------|------|---------|---------|
| 1 | ST Janes | 1974-78 | 34 | 555 | 115 | 1663 | 156 | 10.66 |
| 2 | BS Warlow | 1954-58 | 34 | 309 | 45 | 1168 | 115 | 10.16 |
| 3 | A Schmidt | 1961-63 | 25 | 321 | 66 | 867 | 96 | 9.03 |
| 4 | DW Langdon | 1962-65 | 38 | 372 | 61 | 1326 | 95 | 13.96 |
| 5 | DE Barber | 1953-57 | 43 | 254 | 27 | 1095 | 91 | 12.03 |
| 6 | NJ Barber | 1953-56 | 28 | 257 | 23 | 868 | 90 | 9.64 |
| 7 | J Herbert | 1972-76 | 30 | 427 | 97 | 1260 | 90 | 14.00 |

UNDER 18 GRADE FIELDING - 30 DISMISSALS

| | Player | Era | Matches | Catches | Stumpings | Total |
|----|-------------|---------|---------|---------|-----------|-------|
| 1 | RC Dempster | 1955-58 | 34 | 18 | 30 | 48 |
| 2 | S Forsyth | 1981-84 | 32 | 41 | 4 | 45 |
| 3 | BC Marrinan | 1973-76 | 18 | 30 | 10 | 40 |
| | SA Lakeland | 1997-99 | 14 | 38 | 2 | 40 |
| 5 | WG Chapman | 1963-65 | 32 | 29 | 3 | 32 |
| | R Mantell | 1964-67 | 23 | 22 | 10 | 32 |
| | GN Power | 1970-74 | 21 | 29 | 3 | 32 |
| | C Atkinson | 1984-86 | 15 | 27 | 5 | 32 |
| 9 | DE Barber | 1953-57 | 43 | 30 | 1 | 31 |
| | D Toye | 1976-78 | 16 | 30 | 1 | 31 |
| 11 | LMD Hill | 1998-99 | 12 | 29 | 1 | 30 |

UNDER 16/17/18 LORD'S TAVERNERS GRADE BATTING - 500 RUNS

| | Player | Matches | Innings | Not Outs | 100s | Best Score | Runs | Average |
|----|---------------|---------|---------|----------|------|------------|------|---------|
| 1 | TG Irvine | 18 | 21 | 4 | 7 | 210 | 1529 | 89.94 |
| 2 | GT Chapman | 20 | 24 | 4 | 3 | 128 | 1015 | 50.75 |
| 3 | HD Weibgen | 24 | 23 | 5 | 1 | 101* | 845 | 46.94 |
| 4 | CE Fitzgerald | 23 | 20 | 2 | 1 | 113 | 788 | 43.78 |
| 5 | NM McGIII | 20 | 20 | 2 | 3 | 113 | 744 | 41.33 |
| 6 | HR Frost | 24 | 24 | 0 | 1 | 114 | 646 | 26.92 |
| 7 | ON Lynch | 15 | 14 | 3 | 2 | 126* | 639 | 58.09 |
| 8 | AS Tolhurst | 23 | 19 | 5 | 0 | 83 | 613 | 43.79 |
| 9 | SA Somerville | 17 | 21 | 3 | 1 | 172 | 604 | 33.56 |
| 10 | LM Ward | 22 | 22 | 1 | 0 | 99 | 581 | 27.67 |
| 11 | JD Wildermuth | 15 | 14 | 1 | 2 | 147 | 554 | 42.62 |
| 12 | DDG Hutcheon | 16 | 22 | 3 | 0 | 94 | 537 | 28.26 |
| 13 | JS Neill | 14 | 13 | 2 | 2 | 105 | 514 | 46.73 |
| 14 | SW Purvis | 16 | 18 | 2 | 0 | 71 | 502 | 31.38 |

UNDER 16/17/18 LORD'S TAVERNERS GRADE BOWLING - 30 WICKETS

| | Player | Matches | Overs | Maidens | Runs | Wickets | Best Bowling | 5 Wickets or more | Average |
|----|-------------|---------|-------|---------|------|---------|-----------------|----------------------|---------|
| 1 | CD Raimondi | 17 | 287 | 72 | 750 | 49 | 8-40 | 0 | 15.31 |
| 2 | AH Barlow | 15 | 265 | 66 | 688 | 40 | 5-61 | 0 | 17.20 |
| | DM Whyte | 14 | 141.4 | 42 | 345 | 40 | 7-12 | 2 | 8.63 |
| 4 | S Jeh | 23 | 169.3 | 17 | 646 | 36 | 4-24 | 0 | 17.94 |
| 5 | JG Dellit | 18 | 184 | 42 | 492 | 34 | 5-29 | 0 | 14.47 |
| | CA Vidler | 17 | 127.4 | 20 | 394 | 34 | 5-21 | 1 | 11.59 |
| 7 | MP Robinson | 18 | 219 | 69 | 516 | 33 | 5-22 | 0 | 15.64 |
| 8 | ST Wade | 19 | 320 | 60 | 1014 | 32 | - | 0 | 31.69 |
| 9 | HG Harris | 18 | 136.2 | 10 | 485 | 31 | 4-30 | 0 | 15.65 |
| | RJ Harten | 19 | 132.3 | 5 | 545 | 31 | 4-21 | 0 | 17.58 |
| 11 | PA Patel | 14 | 217.3 | 54 | 684 | 30 | 6-77 | 1 | 22.80 |

UNDER 16/17/18 GRADE FIELDING - 20 DISMISSALS

| | Player | Matches | Catches | Stumpings | Total |
|---|--------------|---------|---------|-----------|-------|
| 1 | JK Joyce | 19 | 33 | 3 | 36 |
| 2 | JD Street | 17 | 29 | 2 | 31 |
| 3 | DP McLachlan | 16 | 25 | 5 | 30 |
| 4 | WA Nickelson | 22 | 14 | 10 | 24 |
| 5 | DB Viney | 14 | 23 | 0 | 23 |
| | LMD Hill | 18 | 19 | 4 | 23 |
| 7 | T Douglass | 11 | 15 | 6 | 21 |
| | ML Shinnick | 16 | 9 | 12 | 21 |

SCHOOLBOY (UNDER 15) GRADE BATTING

| | Player | Era | Matches | Innings | Not Outs | Best Score | Runs | Average | Cat/St |
|---|------------|---------|---------|---------|----------|------------|------|---------|--------|
| 1 | G McEwan | 1971-74 | 24 | 25 | 4 | 122 | 980 | 46.67 | 12 |
| 2 | GN Power | 1970-73 | 26 | 23 | 2 | 129 | 847 | 40.33 | 7 |
| 3 | LT Bell | 1964-68 | 16 | 23 | 5 | 113* | 846 | 47.00 | 6 |
| 4 | GR Kruger | 1966-70 | 30 | 35 | 9 | 104 | 647 | 24.88 | 5 |
| 5 | N Anderson | 1957-59 | 21 | 30 | 2 | 78 | 588 | 21.00 | 7 |

SCHOOLBOY (UNDER 15) GRADE BOWLING

| | Player | Era | Matches | Overs | Maidens | Runs | Wickets | Average | Cat/St |
|---|-----------|---------|---------|-------|---------|------|---------|---------|--------|
| 1 | GR Kruger | 1966-70 | 30 | 219 | 25 | 786 | 70 | 11.23 | 5 |
| 2 | R Barber | 1957-59 | 14 | 138 | 10 | 456 | 56 | 8.14 | 5 |

WOMEN'S FIRST GRADE BATTING - 750 RUNS

| | WONEN STIRST GRADE BITTING 750 REINS | | | | | | | |
|----|--------------------------------------|---------|---------|----------|------|------------|------|---------|
| | Player | Matches | Innings | Not Outs | 100s | Best Score | Runs | Average |
| 1 | VL Pickering | 90 | 94 | 23 | 6 | 114* | 2676 | 37.69 |
| 2 | MM Brandon | 93 | 94 | 13 | 3 | 156 | 2225 | 27.47 |
| 3 | MC Hinkley | 53 | 52 | 12 | 5 | 154 | 1970 | 49.25 |
| 4 | TE Brown | 46 | 51 | 6 | 4 | 143* | 1969 | 43.76 |
| 5 | LJ Randall | 100 | 69 | 8 | 2 | 105 | 1665 | 27.30 |
| 6 | CR Knott | 67 | 61 | 5 | 2 | 129* | 1577 | 28.16 |
| 7 | KJ Holmes | 54 | 53 | 5 | 2 | 139 | 1505 | 31.35 |
| 8 | KL Rich | 46 | 39 | 6 | 1 | 104* | 1371 | 41.55 |
| 9 | LK Muller | 93 | 84 | 10 | 0 | 79 | 1200 | 16.22 |
| 10 | SU Ginger | 52 | 50 | 13 | 0 | 93* | 1176 | 31.78 |
| 11 | SL Bow | 44 | 49 | 8 | 0 | 84 | 1099 | 26.80 |
| 12 | LBK Bourke | 62 | 55 | 2 | 0 | 93 | 1065 | 20.09 |
| 13 | CR Coulson | 131 | 100 | 24 | 0 | 88* | 1042 | 13.71 |
| 14 | CG Kross | 45 | 46 | 5 | 1 | 126* | 1030 | 25.12 |
| 15 | K Sutherland | 31 | 29 | 8 | 1 | 102 | 917 | 43.67 |
| 16 | LA Scott | 54 | 38 | 6 | 0 | 78 | 886 | 27.69 |
| 17 | SE Woolway | 80 | 75 | 7 | 0 | 71 | 883 | 12.99 |
| 18 | GK Prestwidge | 51 | 47 | 4 | 0 | 75 | 878 | 20.42 |
| 19 | ML White | 29 | 26 | 7 | 0 | 88* | 815 | 42.89 |
| 20 | M Stephenson | 30 | 34 | 4 | 1 | 108 | 795 | 26.50 |

WOMEN'S FIRST GRADE BOWLING - 50 WICKETS

| | Player | Matches | Overs | Maidens | Runs | Wickets | Best Bowling | 5 Wickets or more | Average |
|----|---------------|---------|-------|---------|------|---------|-----------------|----------------------|---------|
| 1 | CR Coulson | 131 | 642.2 | 73 | 2347 | 148 | 5-17 | 4 | 15.86 |
| 2 | SL Bow | 44 | 642 | 145 | 1268 | 131 | 7-28 | 0 | 9.68 |
| 3 | SE Woolway | 80 | 751 | 172 | 1910 | 108 | 4-12 | 0 | 17.69 |
| 4 | TE Brown | 46 | 467 | 89 | 1351 | 104 | 8-39 | 0 | 12.99 |
| 5 | VL Pickering | 90 | 479 | 104 | 1325 | 98 | 5-40 | 0 | 13.52 |
| 6 | LJ Weller | 69 | 479 | 86 | 1511 | 87 | 6-117 | 0 | 17.37 |
| 7 | LJ Randall | 100 | 274.3 | 18 | 1201 | 73 | 4-16 | 0 | 16.45 |
| 8 | LK Muller | 93 | 374.5 | 30 | 1696 | 67 | 5-40 | 1 | 25.31 |
| 9 | GK Prestwidge | 51 | 300 | 31 | 1182 | 66 | 6-32 | 2 | 17.91 |
| 10 | CG Kross | 45 | 437 | 101 | 1089 | 61 | 4-23 | 0 | 17.85 |
| 11 | KL Rich | 46 | 386 | 85 | 964 | 60 | 3-14 | 0 | 16.07 |
| 12 | SU Ginger | 52 | 254.1 | 23 | 1005 | 59 | 4-4 | 0 | 17.03 |
| 13 | CR Knott | 67 | 266.2 | 18 | 1227 | 56 | 5-11 | 1 | 21.91 |

WOMEN'S FIRST GRADE FIELDING - 20 DISMISSALS

| | Player | Matches | Catches | Stumpings | Total |
|----|----------------|---------|---------|-----------|-------|
| 1 | MM Brandon | 93 | 62 | 35 | 97 |
| 2 | KJ Holmes | 54 | 45 | 21 | 66 |
| 3 | JA Bradley | 38 | 25 | 11 | 36 |
| 4 | LK Muller | 93 | 31 | 0 | 31 |
| 5 | MC Hinkley | 53 | 29 | 1 | 30 |
| 6 | GK Prestwidge | 51 | 27 | 0 | 27 |
| | SE Woolway | 80 | 27 | 0 | 27 |
| 8 | CR Knott | 67 | 26 | 0 | 26 |
| 9 | RA Wotherspoon | 17 | 14 | 11 | 25 |
| 10 | VL Pickering | 90 | 21 | 3 | 24 |
| 11 | LJ Weller | 69 | 23 | 0 | 23 |
| | CR Coulson | 131 | 23 | 0 | 23 |
| 13 | SL Bow | 44 | 22 | 0 | 22 |
| 14 | SU Ginger | 52 | 20 | 0 | 20 |
| | LA Scott | 54 | 20 | 0 | 20 |

WOMEN'S SECOND GRADE BATTING - 300 RUNS

| | Player | Matches | Innings | Not Outs | 100s | Best Score | Runs | Average |
|----|---------------|---------|---------|----------|------|------------|------|---------|
| 1 | CN Lewis | 91 | 81 | 15 | 0 | 74 | 1532 | 23.21 |
| 2 | CR Coulson | 33 | 31 | 2 | 0 | 66 | 626 | 21.59 |
| 3 | EJ Swanepoel | 27 | 20 | 2 | 0 | 78 | 593 | 32.94 |
| 4 | LK Taylor | 27 | 24 | 5 | 0 | 93* | 576 | 30.32 |
| 5 | J O'Brien | 25 | 25 | 10 | 0 | 98* | 535 | 35.67 |
| 6 | KA White | 18 | 18 | 3 | 0 | 71 | 496 | 33.07 |
| 7 | B Fisher | 26 | 21 | 8 | 1 | 106 | 445 | 34.23 |
| 8 | CA Musk | 30 | 22 | 8 | 0 | 50* | 440 | 31.43 |
| 9 | EG Colen | 39 | 36 | 8 | 0 | 47* | 435 | 15.54 |
| 10 | AG Childs | 43 | 40 | 7 | 0 | 57* | 419 | 12.70 |
| 11 | M Stephenson | 20 | 17 | 4 | 1 | 104* | 418 | 32.15 |
| 12 | GM Moloney | 16 | 20 | 4 | 0 | 52 | 401 | 25.06 |
| 13 | TM Sunderland | 24 | 24 | 4 | 0 | 55* | 385 | 19.25 |
| 14 | N Irwin | 27 | 29 | 1 | 0 | 42 | 362 | 12.93 |
| 15 | MT Kelly | 18 | 18 | 2 | 0 | 65 | 357 | 22.31 |
| 16 | AL Harris | 34 | 31 | 4 | 0 | 34* | 301 | 11.15 |

WOMEN'S SECOND GRADE BOWLING - 30 WICKETS

| | Player | Matches | Overs | Maidens | Runs | Wickets | Best Bowling | 5 Wickets or more | Average |
|----|--------------|---------|-------|---------|------|---------|-----------------|----------------------|---------|
| 1 | D Huckstadt | 33 | 720 | 327 | 817 | 142 | 8-18 | 0 | 5.75 |
| 2 | B Melbourne | 16 | 295 | 79 | 492 | 63 | - | 0 | 7.81 |
| 3 | CR Coulson | 33 | 166 | 37 | 461 | 55 | 5-11 | 1 | 8.38 |
| 4 | B Fisher | 26 | 244 | 70 | 459 | 54 | - | 0 | 8.50 |
| 5 | BH Ryan | 42 | 213.5 | 33 | 745 | 53 | 6-21 | 1 | 14.06 |
| 6 | M Stephenson | 20 | 184 | 59 | 295 | 39 | - | 0 | 7.56 |
| 7 | K Griffin | 19 | 202 | 89 | 204 | 36 | - | 0 | 5.67 |
| 8 | J Ellis | 10 | 212 | 72 | 311 | 33 | - | 0 | 9.42 |
| 9 | JE Cope | 31 | 111.5 | 6 | 478 | 31 | 4-14 | 0 | 15.42 |
| 10 | AL Harris | 34 | 135.3 | 5 | 549 | 30 | 4-8 | 0 | 18.30 |

WOMEN'S SECOND GRADE FIELDING - 10 DISMISSALS

| | Player | Matches | Catches | Stumpings | Total |
|----|---------------|---------|---------|-----------|-------|
| 1 | CN Lewis | 91 | 27 | 8 | 35 |
| 2 | EG Colen | 39 | 20 | 3 | 23 |
| 3 | T Kavanagh | 19 | 21 | 1 | 22 |
| 4 | FH Tiel | 26 | 18 | 0 | 18 |
| 5 | D Huckstadt | 33 | 16 | 0 | 16 |
| 6 | MA Doohan | 45 | 14 | 0 | 14 |
| 7 | AE Barker | 24 | 12 | 0 | 12 |
| 8 | CA Musk | 30 | 11 | 0 | 11 |
| | EJ Swanepoel | 27 | 11 | 0 | 11 |
| 10 | LK Taylor | 27 | 10 | 0 | 10 |
| | LA Sunderland | 24 | 10 | 0 | 10 |
| | TM Sunderland | 24 | 9 | 1 | 10 |

BEST INDIVIDUAL PERFORMANCES

HIGHEST SCORE

| First Grade | CF Morgan | 258* | 1904-05 |
|--------------------------------|--------------------|------|---------|
| First Grade – One Day Games | LD Pfeffer | 216 | 2020-21 |
| First Grade – Twenty 20 Games | AJ Gode | 179 | 2019-20 |
| Second Grade | AA Lockhart-Krause | 235* | 2022-23 |
| Second Grade – One Day Games | SS Kabel | 135 | 2019-20 |
| Second Grade – Twenty 20 Games | GC Brown | 120* | 2009-10 |
| Third Grade | S Perkins | 211 | 1982-83 |
| Fourth Grade | MH Mossop | 197 | 1936-37 |
| Fifth Grade | DS Skirving | 233* | 1979-80 |
| Sixth Grade: | MT Blackman | 234* | 2015-16 |
| Sub Districts/Warehouse | AWC Thompson | 197 | 2010-11 |
| Over 40's Grade | CS Baldwin | 98* | 2008-09 |
| Sunday T20 Legends | OS Gilchrist | 95* | 2013-14 |
| Under 19 Grade (male) | SG Law | 202* | 1986-87 |
| Under 18 Grade | RD Heilbronn | 169 | 1983-84 |
| Under 16/17 L/T Grade | TG Irvine | 210 | 1993-94 |
| "Schoolboy" Grade | GN Power | 129 | 1972-73 |
| Women's First Grade | MM Brandon | 156 | 2000-01 |
| Women's Second Grade | B Fisher | 106 | 1982-83 |
| Under 19 Grade (female) | SU Ginger | 97* | 2021-22 |
| Youth Girls Competion | AL Harris | 71 | 2019-20 |

HIGHEST AGGREGATE RUNS

| First Grade | NJ Kruger | 903 | 2005-06 |
|--------------------------------|--------------|-------|---------|
| First Grade - One Day Games | LD Pfeffer | 499 | 2021-21 |
| Fist Grade – T20 | AJ Gode | 460 | 2018-19 |
| Second Grade | GC Brown | 743 | 1989-90 |
| Second Grade – One Day Games | SS Kabel | 219 | 2019-20 |
| Second Grade – Twenty 20 Games | GC Brown | 308 | 2009-10 |
| Third Grade | WG Chapman | 905 | 1977-78 |
| Fourth Grade | D Toye | 746 | 1982-83 |
| Fifth Grade | BJ Irwin | 610 | 1993-94 |
| Sixth Grade | ML Dudgeon | 824 | 2011-12 |
| Sub Districts/Warehouse | IB Dewar | 759 | 2012-13 |
| Over 40's Grade | JM Stoddart | 188 | 2007-08 |
| Sunday T20 Legends | OS Gilchrist | 178 | 2015-16 |
| Under 19 Grade (male) | SG Law | 444 | 1986-87 |
| Under 18 Grade | GJ Power | 656 | 1973-74 |
| Under 16/17 L/T Grade | TG Irvine | 1,054 | 1993-94 |
| "Schoolboy" Grade | GN Power | 536 | 1972-73 |
| Women's First Grade | KJ Holmes | 865 | 2022-23 |
| Women's Second Grade | LK Taylor | 424 | 2021-22 |
| Under 19 Grade (female) | SU Ginger | 147 | 2021-22 |
| Youth Girls Competition | DG Bateman | 150 | 2019-20 |

BEST BATTING AVERAGE

| First Grade | R MacDonald | 203.00 | 1898-99 |
|--------------------------------|--------------------|--------|---------|
| First Grade - One Day Games | JD Wildermuth | 219.00 | 2021-22 |
| First Grade – T20 | AJ Gode | 100.00 | 2017-18 |
| Second Grade | TM Khan | 85.75 | 1988-89 |
| Second Grade – One Day Games | HD Weibgen | 99.00 | 2021-22 |
| Second Grade – Twenty 20 Games | AA Lockhart-Krause | 85.00 | 2020-21 |
| Third Grade | SA Martin | 84.50 | 2003-04 |
| Fourth Grade | M Gavril | 80.50 | 1985-86 |
| Fifth Grade | NJ Millard | 81.00 | 2003-04 |
| Sixth Grade | SA Edge | 61.75 | 1994-95 |
| Sub Districts/Warehouse | DJ Doak | 57.67 | 1992-93 |
| Over 40's Grade | DM Khan | 139.00 | 2017-18 |
| Sunday T20 Legends | JA Maddox | 136.00 | 2014-15 |
| Under 19 Grade (male) | SG Law | 222.00 | 1986-87 |
| Under 18 Grade | RD Heilbronn | 61.63 | 1983-84 |
| Under 16/17 L/T Grade | TG Irvine | 131.75 | 1993-94 |
| "Schoolboy" Grade | GR Kruger | 62.16 | 1969-70 |
| Women's First Grade | VL Pickering | 78.17 | 1994-95 |
| Women's Second Grade | LA Sunderland | 105.00 | 2021-21 |
| Under 19 Grade (female) | SU Ginger | 147 | 2021-22 |
| Youth Girls Competition | DG Bateman | 50.00 | 2019-20 |

HIGHEST AGGREGATE WICKETS

| First Grade | JW McLaren | 73 | 1910-11 |
|--------------------------------|--------------|-----|---------|
| First Grade - One Day Games | CJ Lanagan | 19 | 1996-97 |
| | DR Turner | 19 | 1997-98 |
| First Grade – T20 | LW Feldman | 11 | 2018-19 |
| | JM Dascombe | 11 | 2018-19 |
| | Z Jeh | 11 | 2019-20 |
| Second Grade | JT Corrigan | 65 | 1908-09 |
| Second Grade – One Day Games | LP Corlis | 10 | 2019-20 |
| Second Grade – Twenty 20 Games | SS Kabel | 12 | 2018-19 |
| Third Grade | LS Jones | 65 | 1955-56 |
| Fourth Grade | G Crispe | 100 | 1964-65 |
| Fifth Grade | KR Rogers | 51 | 1985-86 |
| Sixth Grade | BJ Stinson | 49 | 2011-12 |
| Sub Districts/Warehouse | JP Alexander | 62 | 2013-14 |
| Over 40's Grade | SD Farley | 9 | 2004-05 |
| | RAJ Anderson | 9 | 2022-23 |
| Sunday T20 Legends | AJ Brown | 9 | 2014-15 |
| | CJ Lanagan | 9 | 2019-20 |
| Under 19 Grade (male) | JE Bourke | 42 | 1971-72 |
| Under 18 Grade | ST Janes | 68 | 1976-77 |
| Under 16/17 L/T Grade | CD Raimondi | 36 | 2001-02 |
| "Schoolboy" Grade | R Barber | 38 | 1958-59 |
| Women's First Grade | SL Bow | 50 | 1999-00 |
| Women's Second Grade | D Huckstadt | 51 | 1983-84 |
| Under 19 Grade (female) | EG Harvey | 4 | 2021-22 |
| | SU Ginger | 4 | 2021-22 |
| | FP Hoger | 4 | 2022-23 |
| Youth Girls Competition | E Appleyard | 5 | 2019-20 |
| | CL Dale | 5 | 2022-23 |

BEST BOWLING AVERAGE

| 5irst Grade | JW McLaren | 4.50 | 1912-13 |
|--------------------------------|--------------|-------|---------|
| First Grade - One Day Games | DR Turner | 7.95 | 1997-98 |
| First Grade – T20 | LW Feldman | 7.67 | 2012-13 |
| Second Grade | VM Mylne | 6.67 | 1932-33 |
| Second Grade – One Day Games | COM Farrell | 10.50 | 2017-18 |
| Second Grade – Twenty 20 Games | J Badenhorst | 9.50 | 2011-12 |
| Third Grade | SJ Ferguson | 6.04 | 1946-47 |
| Fourth Grade | DG Kirkman | 5.48 | 1959-60 |
| Fifth Grade | BJ Boyd | 6.51 | 1999-00 |
| Sixth Grade | CIF Rees | 6.81 | 2021-22 |
| Sub Districts/Warehouse | GJ Carlson | 5.68 | 2015-16 |
| Over 40's Grade | GC Brown | 3.00 | 2010-11 |
| Sunday T20 Legends | GC Brown | 3.33 | 2017-18 |
| Under 19 Grade (male) | JE Bourke | 5.79 | 1971-72 |
| Under 18 Grade | GK McKenzie | 7.18 | 1956-57 |
| Under 16/17 L/T Grade | MKS Smith | 10.05 | 1995-96 |
| "Schoolboy" Grade | A Green | 5.23 | 1961-62 |
| Women's First Grade | TE Brown | 6.79 | 1998-99 |
| Women's Second Grade | D Huckstadt | 3.33 | 1985-86 |
| Under 19 Grade (female) | SU Ginger | 22.00 | 2021-22 |
| Youth Girls Competition | E Appleyard | 18.60 | 2019-20 |

MOST CATCHES

| First Grade | BM Shinnick | 39 | 1996-97 |
|--------------------------------|------------------|----|---------|
| First Grade - One Day Games | PJ Drinnen | 13 | 1989-90 |
| First Grade – T20 | LD Pfeffer | 6 | 2017-18 |
| | ON Lynch | 6 | 2018-19 |
| | LD Pfeffer | 6 | 2018-19 |
| | DP McLachlan | 6 | 2022-23 |
| | JD Wildermuth | 6 | 2022-23 |
| Second Grade | PJ Irving | 31 | 1989-90 |
| | DP McLachlan | 31 | 2016/17 |
| Second Grade – One Day Games | CD Murphy | 7 | 2019-20 |
| Second Grade – Twenty 20 Games | CD Murphy | 7 | 2019-20 |
| Third Grade | MJ Collins | 30 | 1974-75 |
| Fourth Grade | LK Trotter | 33 | 1964-65 |
| Fifth Grade | PN Crouch | 35 | 1994-95 |
| Sixth Grade | JK Bowe | 28 | 2014-15 |
| Sub Districts/Warehouse | WR Hamburger | 31 | 1997-98 |
| Over 40's Grade | P Spence | 6 | 2001-02 |
| Sunday T20 Legends | OS Gilchrist | 6 | 2016-17 |
| Under 19 Grade | BM Shinnick | 11 | 1991-92 |
| Under 18 Grade | SA Lakeland | 34 | 1997-98 |
| Under 16/17 L/T Grade | JD Street | 27 | 1998-99 |
| "Schoolboy" Grade | P Dunlop | 10 | 1973-74 |
| Women's First Grade | KJ Holmes | 26 | 2022-23 |
| Women's Second Grade | EG Colen | 15 | 2022-23 |
| Under 19 Grade (female) | SU Ginger | 3 | 2021-22 |
| | HR Hogan | 3 | 2022-23 |
| Youth Girls Competition | SB Bhandarker | 4 | 2021-22 |
| | HH Paranavithana | 4 | 2022-23 |
| | | | |

MOST STUMPINGS

| First Grade | RD Pyke | 13 | 1904-05 |
|-----------------------------|----------------|----|---------------------------|
| First Grade - One Day Games | PW Anderson | 4 | 1984-85 |
| | PJ Drinnen | 4 | 1991-92 |
| First Grade – T20 | DP McLachlan | 4 | 2022-23 |
| Second Grade | W Duncan | 14 | 1931-32 |
| Third Grade | PW Nilon | 14 | 1954-55 |
| Fourth Grade | RA Potter | 9 | 1934-35 |
| | RA Cowles | 9 | 1983-84 |
| | E Lamke | 9 | 1985-86 |
| Fifth Grade | M Denholm | 16 | 1982-83 |
| Sixth Grade | ST Hicks | 9 | 2018/19 |
| Sub Districts/Warehouse | PD Kent | 9 | 1999-00, 2002-03, 2004-05 |
| Over 40's Grade | RA Cowles | 3 | 2006-07 |
| | MG Horswill | 3 | 2018-19 |
| Sunday T20 Legends | OS Gilchrist | 5 | 2014-15 |
| Under 19 Grade (male) | CD Murphy | 5 | 2020-21 |
| Under 18 Grade | RC Dempster | 14 | 1955-56 |
| Under 16/17 L/T Grade | WA Nickelson | 8 | 2022-23 |
| "Schoolboy" Grade | K Marr | 15 | 1958-59 |
| Women's First Grade | RA Wotherspoon | 11 | 2019-20 |
| | KJ Holmes | 11 | 2022-23 |
| Women's Second Grade | CN Lewis | 5 | 2021-22 |
| Under 19 Grade (female) | KJ Holmes | 2 | 2021-22 |
| Youth Girls Competition | GEH King | 1 | 2022-23 |

HIGHEST TEAM SCORES

| First Grade | 9/490 | 1994-95 |
|--------------------------------|-------|---------|
| First Grade – One Day Games | 7/428 | 2020-21 |
| First Grade – Twenty 20 Games | 5/261 | 2018-19 |
| Second Grade | 480 | 1990-91 |
| Second Grade – One Day Games | 5/346 | 2016-17 |
| Second Grade – Twenty 20 Games | 3/200 | 2009-10 |
| Third Grade | 443 | 1986-87 |
| Fourth Grade | 551 | 2006-07 |
| Fifth Grade | 9/574 | 1991-92 |
| Sixth Grade | 6/508 | 1992-93 |
| Sub Districts/Warehouse | 8/442 | 2002-03 |
| Over 40's Grade | 3/266 | 2013-14 |
| Sunday T20 Legends | 1/189 | 2013-14 |
| Under 19 Grade (male) | 6/542 | 1984-85 |
| Under 18 Grade | 427 | 1989-90 |
| Under 16/17 L/T Grade | 4/526 | 1993-94 |
| "Schoolboy" Grade | 249 | 1972-73 |
| Women's First Grade | 9/404 | 1994-95 |
| Women's Second Grade | 6/228 | 2022-23 |
| Under 19 Grade (female) | 4/170 | 2021-22 |
| Youth Girls Competition | 6/185 | 2019-20 |





HIGHEST PARTNERSHIPS

FIRST GRADE

| 1st Wicket | RM Levy | LPD O'Connor | 282* | 1931-32 |
|-------------|---------------|---------------|------|---------|
| 2nd Wicket | ML Hayden | AJ Brown | 272 | 1991-92 |
| 3rd Wicket | JS Neill | DP McLachlan | 324 | 2022-23 |
| 4th Wicket | ML Hayden | LA Carseldine | 314 | 1994-95 |
| 5th Wicket | LPD O'Connor | AB Mossop | 284 | 1930-31 |
| 6th Wicket | JT Harten | DE Wise | 174 | 1947-48 |
| 7th Wicket | CF Morgan | RW Eve | 278* | 1904-05 |
| 8th Wicket | LD Pfeffer | LW Feldman | 146 | 2017-18 |
| 9th Wicket | LA Carseldine | MJ Petrie | 134 | 2011-12 |
| 10th Wicket | JD Wildermuth | MJ Petrie | 97 | 2012-13 |

FIRST GRADE ONE DAY COMPETITION MATCHES

| 1st Wicket | LD Pfeffer | AT Khawaja | 231 | 2021-22 |
|-------------|--------------------|---------------|------|---------|
| 2nd Wicket | ML Hayden | LA Carseldine | 198 | 2003-04 |
| 3rd Wicket | KC Wessels | AB Henschell | 200 | 1983-84 |
| 4th Wicket | SG Law | CM Ephraims | 154 | 1987-88 |
| 5th Wicket | AN Brown | PW Anderson | 131* | 1985-86 |
| 6th Wicket | AA Lockhart-Krause | LD Pfeffer | 111 | 2014-15 |
| 7th Wicket | T Irvine | LA Carseldine | 167 | 2001-02 |
| 8th Wicket | AK Dudgeon | MC Bragg | 103 | 2004-05 |
| 9th Wicket | Z Jeh | HJ Collier | 66 | 2021-22 |
| 10th Wicket | DR Turner | JH Dawes | 54 | 2002-03 |
| | JD Wildermuth | DM Whyte | 54 | 2021-22 |

FIRST GRADE TWENTY 20 COMPETITION MATCHES

| 1st Wicket | LD Pfeffer | AJ Gode | 149 | 2019-20 |
|-------------|--------------------|---------------|-----|---------|
| 2nd Wicket | LD Pfeffer | JH Beath | 138 | 2019-20 |
| 3rd Wicket | HD Weibgen | JS Neill | 105 | 2022-23 |
| 4th Wicket | LA Carseldine | JD Wildermuth | 93 | 2013-14 |
| 5th Wicket | JS Neill | MT Steketee | 80 | 2018-19 |
| 6th Wicket | AA Lockhart-Krause | SS Kabel | 46* | 2013-14 |
| 7th Wicket | JS Neill | HD Weibgen | 54* | 2022-23 |
| 8th Wicket | JG Dellit | AJ Gode | 36* | 2007-08 |
| 9th Wicket | DP McLachlan | DC Mullen | 35 | 2018-19 |
| 10th Wicket | JM Dascombe | DC Mullen | 69* | 2018-19 |

SECOND GRADE

| 1st Wicket | AJ Brown | PJ Irving | 198 | 1991-92 |
|-------------|--------------------|--------------|------|---------|
| 2nd Wicket | MJ Toolis | JS Neill | 246 | 2020-21 |
| 3rd Wicket | LN Hegvold | KL Biggs | 212 | 1964-65 |
| 4th Wicket | RP Easton | DJ Magee | 325 | 1969-70 |
| 5th Wicket | AA Lockhart-Krause | FDW McCreath | 294* | 2022-23 |
| 6th Wicket | SD Hancock | MPW Jeh | 176 | 1988-89 |
| 7th Wicket | WJ Greinke | DR Waddell | 152 | 1961-62 |
| 8th Wicket | JT Harten | WG Chapman | 148 | 1965-66 |
| 9th Wicket | MP Du Payne | PL Symonds | 212 | 1991-92 |
| 10th Wicket | AJ Gode | CA Proudlove | 197 | 2007-08 |

SECOND GRADE ONE DAY COMPETITION MATCHES

| 1st Wicket | SS Kabel | MJ Toolis | 226 | 2019-20 |
|-------------|--------------|--------------|-----|---------|
| 2nd Wicket | NM McGill | OG West | 64 | 2019-20 |
| 3rd Wicket | JS Neill | BD McLachlan | 105 | 2020-21 |
| 4th Wicket | HD Weibgen | BD McLachlan | 82 | 2021-22 |
| 5th Wicket | JS Neill | BE Gale | 96 | 2020-21 |
| 6th Wicket | DC Mullen | MJE Wing | 97 | 2019-20 |
| 7th Wicket | KA Horan | MJ Galvin | 89 | 2022-23 |
| 8th Wicket | JK Joyce | MJ Galvin | 35 | 2022-23 |
| 9th Wicket | JK Joyce | JJ Pratt | 63 | 2022-23 |
| 10th Wicket | MT Stubbings | TM Cramb | 33 | 2020-21 |

SECOND GRADE TWENTY 20 COMPETITION MATCHES

| 1st Wicket | SS Kabel | MJ Toolis | 95 | 2017-18 |
|-------------|--------------|--------------------|------|---------|
| 2nd Wicket | LR Stutter | MJ Toolis | 67 | 2019-20 |
| 3rd Wicket | BD McLachlan | TA Collier | 69 | 2022-23 |
| 4th Wicket | HD Weibgen | AA Lockhart-Krause | 99 | 2020-21 |
| 5th Wicket | JS Neill | OG West | 129* | 2018-19 |
| 6th Wicket | TA Collier | LG Petersen | 61 | 2021-22 |
| 7th Wicket | CR Garden | WJ Kruip | 73 | 2017-18 |
| 8th Wicket | JS Neill | SA Asnicar | 57* | 2017-18 |
| 9th Wicket | RB Sanders | DP Gale | 14 | 2022-23 |
| 10th Wicket | MJ Toolis | S Puri | 24 | 2020-21 |

THIRD GRADE

| 1st Wicket | GT Chapman | C Simpson | 246 | 1994-95 |
|-------------|--------------|-------------|------|---------|
| 2nd Wicket | AJ Brown | RF Shaw | 216 | 2004-05 |
| 3rd Wicket | WG Chapman | N McAuliffe | 266 | 1977-78 |
| 4th Wicket | OS Gilchrist | GO Jones | 247 | 2001-02 |
| 5th Wicket | PD Sherman | GW Mitchell | 200 | 1991-92 |
| 6th Wicket | DM Khan | JD Street | 174* | 2000-01 |
| 7th Wicket | S Aitken | M Gordon | 152 | 1986-87 |
| 8th Wicket | CR Leggat | T Drummond | 145 | 1973-74 |
| 9th Wicket | BM Shinnick | PE Lewis | 93 | 1991-92 |
| 10th Wicket | R Hough | RV Salmon | 97 | 1946-47 |

FOURTH GRADE

| 1st Wicket | D Sinnamon | R Logan | 256 | 1963-64 |
|-------------|----------------|-------------|-----|---------|
| 2nd Wicket | LM Boncompagni | WA Garske | 209 | 2018-19 |
| 3rd Wicket | WJ Bramley | RL McKenna | 209 | 1995-96 |
| 4th Wicket | BN Quinn | PG Halpin | 168 | 1978-79 |
| 5th Wicket | MA Wise | J Meldrum | 177 | 1972-73 |
| 6th Wicket | AR Anderson | J Stevenson | 169 | 1974-75 |
| 7th Wicket | JM Stoddart | IB Dewar | 121 | 1995-96 |
| 8th Wicket | MT Jones | AC Lynch | 113 | 2014-15 |
| 9th Wicket | K Hockley | B Austin | 128 | 1989-90 |
| 10th Wicket | MT Stubbings | LJG McRae | 134 | 2019-20 |

FIFTH GRADE

| 1st Wicket | TJ Tummon | JB Neill | 222 | 1999-00 |
|-------------|---------------|-------------|------|---------|
| 2nd Wicket | SA Edge | LA Dawes | 216 | 1992-93 |
| 3rd Wicket | JS Neill | BRJA Donker | 217 | 2013-14 |
| 4th Wicket | MJ Dearness | DS McMillan | 223 | 2010-11 |
| 5th Wicket | NM Francis | JM Francis | 226 | 2013-14 |
| 6th Wicket | T Hicks | T Brown | 213 | 1987-88 |
| 7th Wicket | DJ Cross | D Lumb | 133 | 1981-82 |
| 8th Wicket | KR Rogers | J Voll | 197 | 1991-92 |
| 9th Wicket | M Stegman | I Smith | 120 | 1980-81 |
| 10th Wicket | CI Weatherley | LR Warner | 118* | 1998-99 |

SIXTH GRADE

| 1st Wicket | WR Hawkins | TA Kimball | 182 | 1996-97 |
|-------------|--------------|-------------|------|---------|
| 2nd Wicket | AJ Raven | R Oswald | 230 | 1992-93 |
| 3rd Wicket | MT Blackman | KE Bailey | 353* | 2015-16 |
| 4th Wicket | DG Larke | HG Whyte | 153 | 2016-17 |
| 5th Wicket | DC Souter | MJ Ogilvie | 148 | 1992-93 |
| 6th Wicket | GB Minns | D Russell | 111 | 1992-93 |
| 7th Wicket | B Badenhorst | P Singh | 175 | 2018-19 |
| 8th Wicket | SA Rees | KJ Coleman | 89 | 2019-20 |
| 9th Wicket | CJ Arnold | HJ Thompson | 99 | 2012-13 |
| 10th Wicket | NJ Condon | MD Cook | 106* | 1998-97 |

SUB DISTRICTS / WAREHOUSE

| 1st Wicket | PD Kent | GM Currie | 227* | 1991-92 |
|-------------|---------------|----------------|------|---------|
| 2nd Wicket | R Knights | GN Fitzpatrick | 192 | 1977-78 |
| 3rd Wicket | PM Horgan | BA Pendergast | 231* | 2016-17 |
| 4th Wicket | JK Bowe | RB Graham | 149 | 2008-09 |
| 5th Wicket | JK Bowe | JE Boyd | 219* | 2011-12 |
| 6th Wicket | IB Dewar | SD Farley | 179 | 2002-03 |
| 7th Wicket | AA Coolwell | DJE Sulzer | 191 | 2011-12 |
| | SDM Fleming | SR Niven | 191 | 2012-13 |
| 8th Wicket | DW Moorhouse | JE Boyd | 130 | 2015-16 |
| 9th Wicket | ZT Pendergast | MB Irwin | 69 | 2013-14 |
| 10th Wicket | KB St Hill | GM Philp | 66 | 2022-23 |

OVER 40's GRADE

| 1st Wicket | JM Stoddart | WG Chapman | 152 | 2007-08 |
|-------------|--------------|-------------|-----|---------|
| 2nd Wicket | OS Gilchrist | GC Brown | 105 | 2022-23 |
| 3rd Wicket | JM Stoddart | SD Farley | 148 | 2004-05 |
| 4th Wicket | MA Gulliver | RL McKenna | 93 | 2015-16 |
| 5th Wicket | WR Hamburger | JR Whyte | 79 | 2019-20 |
| 6th Wicket | ST Janes | L Poustie | 97 | 2006-07 |
| 7th Wicket | RH Jones | PR Fryer | 40* | 2001-02 |
| 8th Wicket | MG McFadden | AA Meincke | 45* | 2008-09 |
| 9th Wicket | P Spence | S Brandon | 38 | 2009-10 |
| 10th Wicket | NI Harvey | BM Dascombe | 46 | 2014-15 |

LEGENDS T20 GRADE

| 1st Wicket | BM Shinnick | SG Law | 70 | 2017-18 |
|-------------|---------------|-------------|------|---------|
| 2nd Wicket | OS Gilch rist | AK Dudgeon | 173* | 2013-14 |
| 3rd Wicket | OS Gilchrist | DW Cottee | 72* | 2018-19 |
| 4th Wicket | JA Maddox | AA Coolwell | 62 | 2014-15 |
| 5th Wicket | MP Du Payne | DW Cottee | 66* | 2017-18 |
| 6th Wicket | MP Du Payne | GW Mitchell | 42 | 2013-14 |
| 7th Wicket | AJ Brown | GC Brown | 32 | 2019-20 |
| 8th Wicket | JA Maddox | CJ Lanagan | 28 | 2015-16 |
| 9th Wicket | AA Coolwell | DR Turner | 28 | 2012-13 |
| 10th Wicket | RAJ Anderson | DR Turner | 6* | 2019-20 |
| | RAJ Anderson | DR Turner | 6 | 2013-14 |

UNDER 19 GRADE (male)

| 1st Wicket | BA Morgan | LD Pfeffer | 203* | 2008-09 |
|-------------|------------|---------------|------|---------|
| 2nd Wicket | CP Mackie | HD Weibgen | 164* | 2022-23 |
| 3rd Wicket | SG Law | JM Walker | 151 | 1985-86 |
| 4th Wicket | SG Law | GC Brown | 162 | 1984-85 |
| 5th Wicket | MP Wade | T Anderson | 103 | 1993-94 |
| | M Denholm | DM Khan | 103 | 1985-86 |
| | TG Irvine | MT Richardson | 103 | 1995-96 |
| 6th Wicket | TG Irvine | TC Scott | 124 | 1995-96 |
| 7th Wicket | HD Weibgen | JK Joyce | 101 | 2021-22 |
| 8th Wicket | T Wolski | A Moran | 94 | 1993-94 |
| 9th Wicket | TA Collier | PW Draheim | 9 | 2021-22 |
| 10th Wicket | K Bedford | RJ Toovey | 61 | 1971-72 |

UNDER 18 GRADE

| 1st Wicket | WG Chapman | GJ Saxby | 184 | 1964-65 |
|-------------|--------------|-------------|------|---------|
| 2nd Wicket | BC Marrinan | GD Harvey | 176 | 1974-75 |
| 3rd Wicket | GW Mitchell | T Knox | 241 | 1989-90 |
| 4th Wicket | A Milosevic | T Knox | 159 | 1989-90 |
| 5th Wicket | M Griffen | P Gibson | 164 | 1968-69 |
| 6th Wicket | PA Davis | MP Du Payne | 140 | 1987-88 |
| 7th Wicket | DS Cuddihy | BM Shinnick | 104 | 1990-91 |
| 8th Wicket | BA Clarke | T Rynders | 115* | 2003-04 |
| | RD Heilbronn | J Waldron | 115 | 1982-83 |
| 9th Wicket | A Gibson | D Hobson | 122 | 1966-67 |
| 10th Wicket | KLM Harvey | AR Townsley | 71 | 1999-00 |

UNDER 16/17/18 LORD'S TAVERNERS GRADE

| 1st Wicket | GT Chapman | MA Baker | 162 | 1993-94 |
|-------------|---------------|----------------|------|---------|
| 2nd Wicket | TG Irvine | SP Myers | 221 | 1993-94 |
| 3rd Wicket | TA Collier | FS Thomasson | 193 | 2018-19 |
| 4th Wicket | AS Tolhurst | EG Du Payne | 159* | 2020-21 |
| 5th Wicket | JS Neill | HC McNeilly | 153 | 2013-14 |
| 6th Wicket | JD Wildermuth | TF Whip | 266 | 2010-11 |
| 7th Wicket | TJ Frisby | BA Clarke | 203 | 2002-03 |
| 8th Wicket | NM McGIll | MX Gonzalez | 70 | 2016-17 |
| 9th Wicket | LG Petersen | HP Willmington | 103* | 2014-15 |
| 10th Wicket | DF Butt | AA Marriott | 72 | 1997-98 |

SCHOOLBOY (UNDER 15) GRADE

| | | (- ' - ' - ' - ' - ' - ' - ' - ' - ' - | | |
|-------------|------------|---|-----|---------|
| 1st Wicket | T Drummond | GJ Power | 135 | 1970-71 |
| 2nd Wicket | G McEwan | GD Harvey | 117 | 1973-74 |
| 3rd Wicket | G McEwan | T Osborne | 116 | 1973-74 |
| 4th Wicket | R Brown | A Schmidt | 180 | 1958-59 |
| 5th Wicket | J Barker | D McKie | 112 | 1970-71 |
| 6th Wicket | LT Bell | R Lavery | 115 | 1966-67 |
| 7th Wicket | GN Power | M Dall | 84 | 1971-72 |
| 8th Wicket | | | | |
| 9th Wicket | | | | |
| 10th Wicket | LT Bell | M Porter | 57 | 1966-67 |

WOMEN'S FIRST GRADE

| 1st Wicket | TE Brown | MM Brandon | 286 | 1998-99 |
|-------------|--------------|-------------|-----|---------|
| 2nd Wicket | KJ Holmes | HR Hogan | 132 | 2022-23 |
| 3rd Wicket | MC Hinkley | SU Ginger | 237 | 2022-23 |
| 4th Wicket | MC Hinkley | LK Muller | 156 | 2020-21 |
| 5th Wicket | CR Knott | JA Bradley | 157 | 2017-18 |
| 6th Wicket | VL Pickering | G Hall | 185 | 1996-97 |
| 7th Wicket | EP Vallance | CN Lewis | 47 | 2019-20 |
| 8th Wicket | LJ Randall | EAJ Reppion | 64 | 2016-17 |
| 9th Wicket | NEE Lynch | EJ Charman | 24 | 2017-18 |
| 10th Wicket | S Jeh | SL Maddox | 41 | 2020-21 |

WOMEN'S SECOND GRADE

| 1st Wicket | KA White | EG Harvey | 114 | 2022-23 |
|-------------|-----------|---------------|-----|---------|
| 2nd Wicket | J O'Brien | M Stephenson | 178 | 1985-86 |
| 3rd Wicket | CN Lewis | LA Sunderland | 107 | 2020-21 |
| 4th Wicket | CN Lewis | NJ Wills | 97 | 2016-17 |
| 5th Wicket | MT Kelly | JE Cope | 66 | 2016-17 |
| 6th Wicket | ED O'Kane | FP Hoger | 70 | 2022-23 |
| 7th Wicket | A Van Eyk | MA O'Connell | 58 | 1985-86 |
| 8th Wicket | FH Tiel | T Campbell | 50 | 1983-84 |
| 9th Wicket | AE Barker | S Jeh | 45* | 2018-19 |
| 10th Wicket | LK Miller | ED O'Kane | 30* | 2020-21 |

UNDER 19 GRADE (female)

| 1st Wicket | EG Harvey | LK Taylor | 46 | 2021-22 |
|-------------|-----------|------------|------|---------|
| 2nd Wicket | EG Harvey | S Jeh | 60* | 2021-22 |
| 3rd Wicket | LK Taylor | EG Harvey | 102* | 2022-23 |
| 4th Wicket | SU Ginger | LBK Bourke | 57 | 2021-22 |
| 5th Wicket | SU Ginger | HR Hogan | 61* | 2021-22 |
| 6th Wicket | | | | |
| 7th Wicket | | | | |
| 8th Wicket | | | | |
| 9th Wicket | | | | |
| 10th Wicket | | | | |

YOUTH GIRLS COMPETITION

| 1st Wicket | AL Harris | FY Goodwin | 96 | 2019-20 |
|-------------|--------------------------|------------|-----|---------|
| 2nd Wicket | 2nd Wicket GEH King CA S | | 53 | 2022-23 |
| 3rd Wicket | AL Harris | AJ Pollack | 74 | 2018-19 |
| 4th Wicket | GEH King | ME Laing | 88* | 2022-23 |
| 5th Wicket | AL Harris | VM Lakkoju | 38 | 2018-19 |
| 6th Wicket | DG Bateman | ED O'Kane | 20 | 2019-20 |
| 7th Wicket | DG Bateman | BH Ryan | 22* | 2019-20 |
| 8th Wicket | BA Lyons | A Gardner | 11 | 2018-19 |
| 9th Wicket | BH Ryan | EL Smith | 1* | 2019-20 |
| 10th Wicket | | | | |

PJ FRAWLEY MEMORIAL SHIELD

Highest Batting Partnership Recorded Each Season by Valley Players in Q.C.A. Fixture Matches from 1949-50 to 1960-61

| Season | Players | Grade | Wicket | Runs |
|---------|---------------------------|--------------|--------|------|
| 1949-50 | DJ Greaves & E Cairns | Intermediate | Fifth | 140 |
| 1950-51 | R Jones & RR Shackleton | Intermediate | Third | 124 |
| 1951-52 | RP Easton & A McGill | Intermediate | Third | 129 |
| 1952-53 | JT Harten & RD Haupt | A | Second | 135 |
| 1953-54 | GB Nilsson & JK Bell | Intermediate | First | 173 |
| 1954-55 | JT Harten & DF Simpson | A | Third | 128 |
| 1955-56 | JG Collings & DR Grimwade | Reserve | Sixth | 126 |
| 1956-57 | JT Harten & CR Hossack | A | Fifth | 135 |
| 1957-58 | RD Haupt & BG Gibbs | Reserve | Third | 196 |
| 1958-59 | R Brown & A Schmidt | Schoolboy | Fourth | 180* |
| 1959-60 | NJ King & L Hauritz | Intermediate | Second | 111 |
| 1960-61 | JT Harten & GM Egan | A | Third | 188 |

CR THORNE MEMORIAL SHIELD

Highest Batting Partnership Recorded Each Season by Valley Players in Q.C.A. Fixture Matches from 1961-62

| Batting Parti | iersnip Recorded Each Season by val | ney Players in Q.C.A | . Fixture Mate | enes from |
|---|--|---|--|--|
| Season | Players | Grade | Wicket | Runs |
| 1961-62 | WJ Grienke & DR Waddell | | Seventh | 153 |
| 1962-63 | WE Nolan & DG Kirkman | В | Fifth | 127 |
| 1963-64 | D Sinnamon & R Logan | C | First | 256 |
| 1964-65 | KL Biggs & LN Hegvold | Reserve | Third | 212 |
| 1965-66 | D Crane & TM Gannon | Reserve | Third | 174 |
| 1966-67 | JT Harten & ND Campbell | | Sixth | 129 |
| 1967-68 | JL Harten & KM Gunn | B | Second | 123 |
| 1968-69 | BR Leggat & SR Muspratt | В | Fourth | 172 |
| 1969-70 | RP Easton & D Magee | Reserve | Fourth | 325 |
| 1970-71 | WG Chapman & M Griffen | Reserve | Third | 148 |
| 1970-71 | CS Lane & D Magee | Reserve | Third | 148 |
| 1971-72 | R Hall & LT Bell | B | Fourth | 198 |
| 1972-73 | J Meldrum & MA Wise | C | Fifth | 177 |
| 1973-74 | CS Lane & T Sims | Reserve | Second | 145 |
| 19/3-74 | CR Leggat & T Drummond | B | Eighth | 145 |
| 1074.75 | | | | |
| 1974-75 | BC Marrinan & GD Harvey | | Second | 176 |
| 1975-76 | G Waters & DS Skirving | В | Fourth | 159 |
| 1976-77 | | A | Fourth | 137 |
| 1977-78 | WG Chapman & N McAuliffe | В | Third | 266 |
| 1978-79 | GM Egan & MA Wise | Second | Fourth | 228 |
| 1979-80 | DS Skirving & LA Dawes | Fifth (1) | Fourth | 207 |
| 1980-81 | C New & D Lee | Fifth (2) | First | 164 |
| 1981-82 | KC Wessels & GJ Madders | First | First | 177 |
| 1982-83 | AN Brown & TM Khan | First | Second | 219 |
| 1983-84 | D Tove & S Meredith | Third (1) | First | 232 |
| 1984-85 | AB Henschell & JF Welsh | First | Second | 212 |
| 1985-86 | AB Henschell & KC Wessels | First | Fourth | 174 |
| 1986-87 | M Gordon & LA Dawes | Fourth | Third | 201 |
| 1987-88 | PL Graham & BN Ouinn | Second (1) | Fourth | 216 |
| 1988-89 | WG Chapman & W Leader | Fourth | Third | 196 |
| 1989-90 | GW Mitchell & T Knox | Under 18 | Third | 241 |
| 1990-91 | SG Law & ML Havden | First | Second | 271 |
| 1991-92 | ML Hayden & AJ Brown | First | Second | 272 |
| 1992-93 | ML Havden & AB Henschell | First | Third | 249 |
| 1993-94 | TG Irvine & SP Myers | Under 16 | Second | 221 |
| 1994-95 | ML Hayden & LA Carseldine | First | Fourth | 314 |
| 1995-96 | WJ Bramley & RL McKenna | Fourth | Third | 209 |
| 1996-97 | ML Havden & LA Carseldine | First | Second | 233 |
| 1997-98 | AR Forbes & WJ Bramley | Third (1) | Third | 198 |
| 1998-99 | TE Brown & MM Br&on | Women's 1st | First | 286 |
| 1999-00 | TJ Tummon & JB Neill | Fifth (1) | First | 222 |
| 2000-01 | | Third | Third | 213 |
| 2001-02 | OS Gilchrist & GO Jones | Third | Fourth | 247 |
| 2002-03 | OS Gilchrist & BM Shinnick | First | Fifth | 279 |
| 2002-03 | AJ Brown & TC Scott | Second | First | 169 |
| 2004-05 | AJ Brown & RF Shaw | Third (2) | Second | 216 |
| | | | | |
| 2005-06 | | | | 216 |
| 2005-06 | NJ Kruger & MC Bragg | First | Fourth | 216 198 |
| 2006-07 | NJ Kruger & MC Bragg AK Dudgeon & JG Dellit | First Second | Fourth Third | 198 |
| 2006-07 2007-08 | NJ Kruger & MC Bragg AK Dudgeon & JG Dellit NJ Kruger & LA Carseldine | First Second First | Fourth Third Second | 198 239 |
| 2006-07 2007-08 2008-09 | NJ Kruger & MC Bragg AK Dudgeon & JG Dellit NJ Kruger & LA Carseldine BA Morgan & L Pfeffer | First Second First Under 19 | Fourth Third Second First | 198 239 203* |
| 2006-07 2007-08 2008-09 2009-10 | NJ Kruger & MC Bragg AK Dudgeon & JG Dellit NJ Kruger & LA Carseldine BA Morgan & L Pfeffer MA Macionis & JP Alexander | First Second First Under 19 Sub Districts | Fourth Third Second First Third | 198 239 203* 180 |
| 2006-07 2007-08 2008-09 2009-10 2010-11 | NJ Kruger & MC Bragg AK Dudgeon & JG Dellit NJ Kruger & LA Carseldine BA Morgan & L Pfeffer MA Macionis & JP Alexander JD Wildermuth & TF Whip | First Second First Under 19 Sub Districts Under 18 L/T | Fourth Third Second First Third Sixth | 198 239 203* 180 266 |
| 2006-07 2007-08 2008-09 2009-10 2010-11 2011-12 | NJ Kruger & MC Bragg AK Dudgeon & JG Dellit NJ Kruger & LA Carseldine BA Morgan & L Pfeffer MA Macionis & JP Alexander JD Wildermuth & TF Whip JK Bowe & JE Bovd | First Second First Under 19 Sub Districts Under 18 L/T Sub Districts | Fourth Third Second First Third Sixth Fifth | 198 239 203* 180 266 219* |
| 2006-07 2007-08 2008-09 2009-10 2010-11 2011-12 2012-13 | NJ Kruger & MC Bragg AK Dudgeon & JG Dellit NJ Kruger & LA Carseldine BA Morgan & L Pfeffer MA Macionis & JP Alexander JD Wildermuth & TF Whip JK Bowe & JE Bovd AJ Gode & JT Spargo | First Second First Under 19 Sub Districts Under 18 L/T Sub Districts First | Fourth Third Second First Third Sixth Fifth Third | 198 239 203* 180 266 219* 232 |
| 2006-07 2007-08 2008-09 2009-10 2010-11 2011-12 2012-13 2013-14 | NJ Kruger & MC Bragg AK Dudgeon & JG Dellit NJ Kruger & LA Carseldine BA Morean & L Pfeffer MA Macionis & JP Alexander JD Wildermuth & TF Whip JK Bowe & JE Bovd AJ Gode & JT Spargo NM & JM Francis | First Second First Under 19 Sub Districts Under 18 L/T Sub Districts First Fifth | Fourth Third Second First Third Sixth Fifth Third Fifth | 198 239 203* 180 266 219* 232 226 |
| 2006-07 2007-08 2008-09 2009-10 2010-11 2011-12 2012-13 2013-14 2014-15 | NJ Kruger & MC Bragg AK Dudgeon & JG Dellit NJ Kruger & LA Carseldine BA Morgan & L. Pfeffer MA Macionis & JP Alexander JD Wildermuth & TF Whip JK Bowe & JE Bovd AJ Gode & JT Spargo NM & JM Francis MJE Wing & JS Neill | First Second First Under 19 Sub Districts Under 18 L/T Sub Districts First Fifth Second | Fourth Third Second First Third Sixth Fifth Third Fifth Second | 198 239 203* 180 266 219* 232 226 207 |
| 2006-07 2007-08 2008-09 2009-10 2010-11 2011-12 2012-13 2013-14 2014-15 2015-16 | NJ Kruger & MC Bragg AK Dudgeon & JG Dellit NJ Kruger & LA Carseldine BA Morgan & L Pfeffer MA Macionis & JP Alexander JD Wildermuth & TF Whip JK Bowe & JE Bovd AJ Gode & JT Spargo NM & JM Francis MJE Wing & JS Neill MT Blackman & KE Bailey | First Second First Under 19 Sub Districts Under 18 L/T Sub Districts First Fifth Second Sixth (1) | Fourth Third Second First Third Sixth Fifth Third Fifth Second Third | 198 239 203* 180 266 219* 232 226 207 353* |
| 2006-07 2007-08 2008-09 2009-10 2010-11 2011-12 2012-13 2013-14 2014-15 2015-16 2016-17 | NJ Kruger & MC Braeg AK Dudgeon & JG Dellit NJ Kruger & LA Carseldine BA Morgan & L Pfeffer MA Macionis & JP Alexander JD Wildermuth & TF Whip JK Bowe & JE Bovd AJ Gode & JT Spargo NM & JM Francis MJE Wing & JS Neill MT Blackman & KE Bailev PM Horgan & BA Pendergast | First Second First Under 19 Sub Districts Under 18 L/T Sub Districts First Fifth Second Sixth (1) Sub Districts | Fourth Third Second First Third Sixth Fifth Third Fifth Second Third Third | 198 239 203* 180 266 219* 232 226 207 353* 231* |
| 2006-07 2007-08 2008-09 2009-10 2010-11 2011-12 2012-13 2013-14 2014-15 2015-16 2016-17 | NJ Kruger & MC Braeg AK Dudgeon & JG Dellit NJ Kruger & LA Carseldine BA Morsan & L Pfeffer MA Macionis & JP Alexander JD Wildermuth & TF Whip JK Bowe & JE Bovd AJ Gode & JT Spargo NM & JM Francis MJE Wing & JS Neill MT Blackman & KE Bailev PM Horsan & BA Pendergast LD Pfeffer & JH Beath | First Second First Under 19 Sub Districts Under 18 L/T Sub Districts First Fifth Second Sixth (1) Sub Districts | Fourth Third Second First Third Sixth Fifth Third Fifth Second Third Third Third | 198 239 203* 180 266 219* 232 226 207 353* 231* 194 |
| 2006-07 2007-08 2008-09 2009-10 2010-11 2011-12 2012-13 2013-14 2014-15 2015-16 2016-17 2017-18 | NJ Kruger & MC Bragg AK Dudgeon & JG Dellit NJ Kruger & LA Carseldine BA Morgan & L Pfeffer MA Macionis & JP Alexander JD Wildermuth & TF Whip JK Bowe & JE Bovd AJ Gode & JT Spargo NM & JM Francis MJE Wing & JS Neill MT Blackman & KE Bailev PM Horgan & BA Pendergast LD Pfeffer & JH Beath DM Perkins & TA Collier | First Second First Under 19 Sub Districts Under 18 L/T Sub Districts First Fifth Second Sixth (1) Sub Districts First Second Sixth (2) Sub Districts First Second | Fourth Third Second First Third Sixth Fifth Third Fifth Second Third Third Third Third | 198 239 203* 180 266 219* 232 226 207 353* 231* 194 228 |
| 2006-07 2007-08 2008-09 2009-10 2010-11 2011-12 2012-13 2013-14 2014-15 2015-16 2016-17 2017-18 2018-19 | NJ Kruger & MC Braeg AK Dudgeon & JG Dellit NJ Kruger & LA Carseldine BA Morsan & L Pfeffer MA Macionis & JP Alexander JD Wildermuth & TF Whip JK Bowe & JE Bovd AJ Gode & JT Spargo NM & JM Francis MJE Wing & JS Neill MT Blackman & KE Bailev PM Horsan & BA Pendergast LD Pfeffer & JH Beath | First Second First Under 19 Sub Districts Under 18 L/T Sub Districts First Fifth Second Sixth (1) Sub Districts First Second Sixth (2) Sub Districts First Second Sixth (3) Sub Districts First Second Second | Fourth Third Second First Third Sixth Fifth Third Fifth Second Third | 198 239 203* 180 266 219* 232 226 207 353* 231* 194 228 240 |
| 2006-07 2007-08 2008-09 2009-10 2010-11 2011-12 2012-13 2013-14 2014-15 2015-16 2016-17 2017-18 | NJ Kruger & MC Bragg AK Dudgeon & JG Dellit NJ Kruger & LA Carseldine BA Morgan & L Pfeffer MA Macionis & JP Alexander JD Wildermuth & TF Whip JK Bowe & JE Bovd AJ Gode & JT Spargo NM & JM Francis MJE Wing & JS Neill MT Blackman & KE Bailev PM Horgan & BA Pendergast LD Pfeffer & JH Beath DM Perkins & TA Collier | First Second First Under 19 Sub Districts Under 18 L/T Sub Districts First Fifth Second Sixth (1) Sub Districts First Second Sixth (2) Sub Districts First Second | Fourth Third Second First Third Sixth Fifth Third Fifth Second Third Third Third Third | 198 239 203* 180 266 219* 232 226 207 353* 231* 194 228 |

OUTSTANDING BATTING ACHIEVEMENTS

CENTURY IN EACH INNINGS OF A MATCH

| | Player | Scores | Season | Grade | Opposition |
|---|-------------|-----------|---------|--------------------------------|--------------------|
| 1 | AJ Brown | 119 / 132 | 1991-92 | First (day 2) / Second (day 1) | Sandgate-Redcliffe |
| 2 | JD Connolly | 121 & 105 | 1969-70 | Third | Balmoral/Wynnum |

1,000 RUNS OR MORE IN A SEASON

| | Player | Season | Total Runs | Grade | Runs |
|---|--------------|---------|-------------------|-----------------|-------|
| 1 | ML Hayden | 1989-90 | 1 418 | First | 187 |
| | | | | First (One Day) | 409 |
| | | | | Second | 387 |
| | | | | Under 19 | 435 |
| 2 | AJ Gode | 2018-19 | 1 348 | First | 607 |
| | | | | First (One Day) | 281 |
| | | | | First T20 | 460 |
| 3 | TG Irvine | 1993-94 | 1 250 | Third | 196 |
| | | | | Under 16 | 1 054 |
| 4 | LD Pfeffer | 2017-18 | 1 004 | First | 692 |
| | | | | First (One Day) | 201 |
| | | | | First T20 | 111 |
| 5 | AB Henschell | 1992-93 | 1 002 | First | 705 |
| | | | | First (One Day) | 297 |

OUTSTANDING BOWLING ACHIEVEMENTS

| 1937-38 | Third Grade dismissed Toombul/Sandgate for 9 (A Landry 4/5, B Thomas 3/4) |
|---------|--|
| 1972-73 | Schoolboy Grade dismissed Sandgate-Redcliffe for 7 (GN Power 7/1, J Herbert 3/6) |

100 WICKETS IN A SEASON

| l | | Player | Wickets | Season | Grade |
|---|---|----------|---------|---------|--------|
| | 1 | G Crispe | 100 | 1964-65 | Fourth |

10 WICKETS IN AN INNINGS

| | Player | Figures | Season | Grade | Opposition |
|---|---------------|---------|---------|--------|-----------------|
| 1 | JH Dawes | 10/18 | 1998-99 | First | Beenleigh/Logan |
| 2 | VR Gray | 10/63 | 1933-34 | Second | University |
| 3 | NJO McDermott | 10/70 | 1924-25 | Fourth | Wests |

9 WICKETS IN AN INNINGS

| | Player | Figures | Season | Grade | Opposition |
|---|-------------|---------|---------|------------------|--------------------|
| 1 | AL Duncan | 9/6 | 1958-59 | Third | Toombul/Sandgate 1 |
| 2 | SW Ayres | 9/14 | 1914-15 | First | Goodna |
| 3 | AL Duncan | 9/23 | 1958-59 | Second | Wests |
| 4 | J Voll | 9/24 | 1999-00 | B2 Sub Districts | Bayside Muddies |
| 5 | WE Nolan | 9/27 | 1957-58 | Third | Wests |
| 6 | JW McLaren | 9/34 | 1907-08 | First | South Brisbane |
| 7 | DG Larke | 9/35 | 2017-18 | Fourth | Western Suburbs |
| 8 | W Armstrong | 9/74 | 1933-34 | Second | Norths |

TWO HAT TRICKS IN ONE INNINGS

| | Player | Figures | Season | Grade | Opposition |
|---|-------------|---------|---------|----------|------------|
| 1 | M Retchless | 8/13 | 1957-58 | Under 18 | Toombul |

DOUBLE HAT TRICKS (4 Wickets in 4 Balls)

| | | | | \ | |
|---|--------|---------|--------|------------------|--|
| | Player | Season | Grade | Opposition | |
| 1 | C Hov | 1951-52 | Second | Toombul/Sandgate | |

HAT TRICKS

| | | ПА | T TRICKS | |
|----------|----------------------------|--------------------|-----------------------------------|-------------------------------|
| - | Player | Season | Grade | Opposition |
| 1 | V Macdonald T Byrne | 1899-00 | First First | Nundah Toombul-Nundah |
| 3 | AV Vallely | 1902-03 1905-06 | First | Oxley |
| 4 | JW McLaren | 1906-07 | First | Oxley |
| 5 | SW Ayres | 1911-12 | First | Toombul |
| 6 | A Hurwood | 1922-23 | First | N/R |
| 7 | J Stafford | 1926-27 | First | QCA Colts |
| 8 | A Hurwood | 1930-31 | First | Toombul |
| 9 | M O'Connell | 1934-35 | Third | Norths |
| 10 | D Johnston | 1935-36 | Second | Norths |
| 11 | SJ Ferguson | 1937-38 | Second | Toombul-Sandgate |
| 12 | WE Nolan | 1938-39 | Fourth | Toombul |
| 13 | EI Maguire | 1939-40 | Third | N/R |
| 14 | N Simpson | 1946-47 | Second | University |
| 15 | ND Campbell JD Spain | 1949-50 | Third Third | Valley (1) |
| 16 17 | M O'Shea | 1949-50 1953-54 | Fourth | Easts-Balmoral N/R |
| 18 | BS Warlow | 1955-56 | Under 18 | N/R |
| 19 | BS Warlow | 1955-56 | Under 18 | N/R |
| 20 | AL Duncan | 1955-56 | Fourth | N/R |
| 21 | AJ T Bailey | 1956-57 | First | Wests |
| 22 | RL Barber | 1957-58 | Schoolboy | N/R |
| 23 | AL Duncan | 1959-60 | Second | N/R |
| 24 | JT Oliphant | 1959-60 | Schoolboy | N/R |
| 25 | BR Freeman | 1963-64 | Second | Souths |
| 26 | L Groves | 1964-65 | Under 18 | Balmoral-Wynnum |
| 27 | A Gibson | 1966-67 | Under 18 | Sandgate-Redcliffe |
| 28 | C Thorley | 1966-67 | Under 18 | Easts |
| 29 | B Sharp | 1966-67 | Third | Balmoral-Wynnum |
| 30 | K Flanders | 1967-68 | Fourth | N/R |
| 31 | PH McMurdo | 1969-70 | Under 18 | N/R Easts |
| 33 | C Thorley CR Leggat | 1970-71 1971-72 | Schoolboy Fourths | Norths |
| 34 | DR O'Rourke | 1976-77 | Under 18 | Wynnum-Manly |
| 35 | ST Janes | 1978-79 | Fourth | Easts 2 |
| 36 | A Simcox | 1980-81 | Fourth | Toombul |
| 37 | A Simcox | 1980-81 | Fifth | Wests |
| 38 | RAJ Anderson | 1992-93 | Second | Gold Coast |
| 39 | MJ Ogilvie | 1992-93 | Sixth | Wynnum-Manly |
| 40 | CF Kempnich | 1995-96 | Sixth | Toombul |
| 41 | JW Watts | 1996-97 | Third (1) | Norths |
| 42 | MK Smith | 1997-98 | Third (2) | Sandgate-Redcliffe |
| 43 | DK Hickey | 1997-98 | B1 (Sub Districts) | Toombul |
| 44 | KG Tuite | 1997-98 | C1 (Sub Districts) | Stafford |
| 45 | SC Barlow R Gmeinder | 1998-99 | Fourth (2) B2 (Sub Districts) | Valley (1) |
| 46 | AR Townsley | 1998-99 1998-99 | C2 (Sub Districts) | Bayside Muddies Brookfield |
| 48 | G Hall | 1998-99 | Women's First | Redbank Plains |
| 49 | BI Creevey | 1999-00 | Fourth (1) | Beenleigh-Logan |
| 50 | A Mason | 1999-00 | B2 (Sub Districts) | Taringa Rovers |
| 51 | R Appruzzese | 1999-00 | C3 (Sub Districts) | Brookfield |
| 52 | MI Mortimer | 2000-01 | Under 18 | Souths |
| 53 | TE Brown | 2001-02 | Women's First | Sandgate-Redcliffe |
| 54 | TE Brown | 2002-03 | Women's First | Wests |
| 55 | NM Hutton | 2002-03 | Fourth (2) | Valley (1) |
| 56 | NJ Condon | 2003-04 | Fifth (2) | Souths (1) |
| 57 | ST Barnard | 2005-06 | Over 40's | University |
| 58 | DC Ham | 2007-08 | B1 (Sub Districts) | Alexandra H ills |
| 59 | AK Dudgeon | 2008-09 | T20 Second | University |
| 60 | KIR McKay | 2012-13 | C2 (Sub Districts) | Rochedale South Souths |
| 61 | HT Pedrola JP Alexander | 2012-13 2013-14 | T20 Legends C2 (Sub Districts) | Brackenridge |
| 63 | AJ Gode | 2015-14 | First | Toombul |
| 64 | DJ Cook | 2015-16 | Sixth (1) | South Brisbane |
| 65 | ML Taylor | 2015-16 | Sixth (2) | Redlands |
| 66 | JE Cope | 2016-17 | Women's Second | Gold Coast |
| 67 | KG Cronin | 2017-18 | Fourth | Western Suburbs |
| 68 | K Sutherland | 2017-18 | Women's First | University of Queensland |
| 69 | DJ Robinson | 2019-20 | C3 (Sub Districts) | West Brisbane |
| 70 | LT Cook | 2019-20 | C3 (Sub Districts) | West Brisbane |
| 71 | MM Hughes | 2019-20 | C3 (Sub Districts) | Ashgrove |
| 72 | JG Jones | 2019-20 | Women's Second | Redlands |
| 73 | GA Bond | 2020-21 | Women's Second | Sunshine Coast |
| 74 | JA Badenhorst | 2021-22 | T20 Second | South Brisbane |
| | | | | |

THE FRANK & NOREEN VIDLER MEMORIAL TROPHY FOR CONTRIBUTION TO JUNIOR CRICKET

The Frank & Noreen Vidler Memorial Trophy is an important trophy awarded to a player, coach, administrator, committee member, mentor or volunteer who has done something significant in relation to junior or youth cricket during the season as Frank Vidler loved to encourage young players to enjoy the game and improve their skills. Frank was a very fine fast bowler. In 225 premiership matches from 1948 to 1968 he took 486 wickets. 123 of those matches were in First Grade where he captured 273 wickets. Frank and Noreen were wonderful people and great supporters of the club. Thanks to the financial support of the Vidler family this trophy will be presented every year as long as the club exists.

| Season | Winner | Achievement |
|---------|-----------------|---|
| 2010-11 | Jack Beath | Outstanding season as a player in junior and senior cricket |
| 2011-12 | Jai Lembryk | Outstanding season as a player in junior and senior cricket |
| 2012-13 | Gillian Bristow | Outstanding service as an administrator of junior cricket |
| 2013-14 | Steve Farley | Outstanding service as an administrator of junior cricket |
| 2014-15 | Emma Kirkland | Outstanding service as an administrator of junior cricket |
| 2015-16 | Martin Bell | Outstanding service as an administrator of junior cricket |
| 2016-17 | Karen Willis | Outstanding service as an administrator of junior cricket |
| 2017-18 | Robert Bailey | Outstanding service as an administrator of junior cricket |
| 2018-19 | Chris Zipf | Outstanding service as an administrator of junior cricket |
| 2019/20 | Andrew Warhurst | Outstanding service as an administrator of junior cricket |
| 2020/21 | Tracey McLagan | Outstanding service as an administrator of junior cricket |
| 2021-22 | Kim Lawley | Outstanding service as an administrator of junior cricket |
| 2022-23 | Brett Sweeney | Outstanding service as an administrator of junior cricket |



Brett Sweeney proudly receives the Frank & Noreen Vidler Memorial Trophy.

JUNIORS SECTION 2022/2023

JUNIOR MANAGEMENT COMMITTEE & COACHING REPORT

Another big season with lots of changes, new initiatives, and learning opportunities. From a personal perspective I feel the club is in a 'sweet spot' and is moving to new and improved levels across all aspects of business we conduct. The mood is right, and we have seen significant steps taken to improve many areas of operations. The large steps taken fit well within a sound infrastructure that is providing all players with opportunities to meet and reach their expectations.

Junior cricket was again a huge component of the club and this season we looked to address areas that needed new approaches. In addition to our 'coach the coaches' sessions we also introduced 'Back to the club' nights for each age group from 12's up. This allowed coaches to assist players and get a good working knowledge of the skill levels in each age group. We have recognised that some teams do not get the opportunity to train or play at Valleys and these nights provided a chance to return to the club and use the high-class infrastructure, as well as gaining some coaching tips. These nights were very successful and will continue this coming season.

The add on initiative of the Under 16 development side also helped those in that age group to be immersed in more cricket with good mentoring to improve the game sense of those involved. Many thanks to Craig Willis and Danny Malone for their efforts here. No doubt their efforts and the other clubs involved created an impression, as Queensland Cricket (QC) have now set up an official Under 16 Development competition for next season. Last season we also identified that the Under 15 group needed further development to set them up for transition into older age groups and their eventual progression to seniors. We attempted to get this happening but unfortunately fell short. However, it is now confirmed that four clubs will participate in an Under 15 Development competition, with VDCC entering two sides.

Our revised trophy day was a resounding success with a good turnout in our new clubhouse and the highest level of trophy collection to date. Special guests Hugh Weigben and Zanden Jeh added to the sense of club and gave those present a sense of potential pathways available at the club. The end of season Family Fun Night for the U8-U11 cohort was again a massive night enjoyed by all.

During last season it was apparent that the selection of and communication with juniors transitioning to senior cricket had challenges that resulted in the potential loss of players and confusion over what was the best path forward for cricket after juniors.

To improve this process we formed a subcommittee to address the issues in this space. The Junior Transition to Seniors Pathway Group has worked hard and has a set of initiatives that will be rolled out this season. A talent identification day will look to not only identify where players are at and advise them on skill sets and possible areas for improvement, but it will also clearly set out all the possible pathways open to them. In this way we will map out their expectations and provide a clear set of options. We are aware that there will be small steps initially but feel this will take a couple of seasons to gain full traction. With key youth personnel now sprinkled through our coaching ranks, we are in a strong position to offer key advice to players, ultimately keeping them in the game.

Not everyone can or will play high level cricket. That does not mean you cannot enjoy your cricket, enjoy the team you are in, continue to improve the best you can and be a massive value add to the club.

Our relationship with the Brisbane North Junior Cricket Association (BNJCA) remains strong. Being a committee member allows for good information flow to guide our decision making. Special thanks to our BNJCA delegate Craig Willis for his service here over the past two seasons.

The Junior Management Committee continues to be a source of great inspiration for me. The amount of work undertaken is immense. Committee members just make it happen with a smile. I would like to thank them all for their efforts and wonderful demeanour. Special mention to Andrea Mercer who has taken an even bigger role in help driving some of our new initiatives. There is an adage "nobody is irreplaceable", however, I am not so sure when it comes to Karen 'Kaz' Willis. I cannot overstate what a driving force Kaz is for the club. Her knowledge, drive and eye for detail is unsurpassed. Thank you for being such a key resource for the club and for myself. Another special mention to our equipment manager Brett Sweeney... Brett not only looks after all our equipment and kits, but he also volunteers countless hours at the club covering wickets and generally lending a helping hand wherever it is needed. Well done mate.

We thank Peter Kent who took over the Junior Registrar position vacated last season. Thanks for your efforts during your time with us and no doubt you will have continued connection with the club. We have now appointed Kim Lawley as our Junior Registrar and as our first point of contact for juniors. Kim will be a stellar appointment that will assist in day-to-day operations of the juniors. I'd also like to thank our outgoing JMC members for all of their great work over past seasons.

One of the biggest challenges facing all sporting clubs, and particularly a club of our size, is finding volunteer help. The amount of work carried out by a small few is huge. The bigger issue at hand is that those existing volunteers quickly get burnt out. In closing I would ask all to remember that without these volunteers we have no cricket, so be respectful to them and consider the sterling job they do. I would also invite anybody to consider volunteering even a few hours to help us remain such a strong and happy club. If you have any time to spare, please email junior.registrar@valleycricket.org.au.

Last plea here is for parents to join our junior Facebook page and to check emails. When we send comms (emails and social media) out we do our best to include all relevant parties. So please stay engaged by checking these sources of information.

I look forward to a great season ahead and look forward to welcoming you to Valleys!

Clinton "George" Kempnich Chairman Junior Management Committee Director of Junior Coaching CA Level 3 High Performance Coach VDCC Life Member

KEEPING YOUTH BUSY IN SPORT

JUNIOR TEAM COACHES & MANAGERS FOR 99 TEAMS

| Age Group | Team | Coach | Manager |
|------------|------------|--------------------------------------|-------------------------------|
| Under 8 | Brumbies | Nigel Hardie | Justine McCarthy |
| (6 teams) | Eagles | Andrew Browne | Michelle Sakzewski |
| | Hawks | Dan Tracey & Jarred Wyatt | Jayna Danckert |
| | Marlins | Brett Elliott | Emily Elliott |
| | Taipans | Damian McHugh | Sarah Bell |
| | Wallabies | Gary Courtis | Danyelle Nolan |
| Under 9 | Bulls | Damien Greig & Thomas Kern | Kirsten Kern |
| (16 teams) | Colts | Sam Rigby | Kurt Sakzewski |
| | Crocodiles | Damian Cramp & Gary Mawdsley | Belinda Daniels |
| | Dolphins | Julian Farrugia | Adin Townsley |
| | Falcons | Conrad Hall | Yolanda Sullivan |
| | Goannas | Gareth Horton | Mark Hampson |
| | Kangaroos | Paul Blinkoff | Tim Heenan |
| | Koalas | Chris Exintaris | Greta Hodge |
| | Lions | Rob Diamond | Leighton Thomas |
| | Magpies | Steve Vos, Tom Mylne & Matt Beacroft | Michelle Vos |
| | Platypus | Greg Connors | Chemay Ward |
| | Rams | Tom Slaughter | Grant Halyday |
| | Redbacks | Alexander Newberry | Grant Henman & Michael Bates |
| | Rosellas | Justin Howes | Greg Howes |
| | Sharks | Matt Davis | Danyelle Nolan |
| | Stingrays | Tim Kidd | Angela Richardson |
| Under 10 | Amber | Dave Hutchinson | Prue Maclean |
| (12 teams) | Aqua | Stephen Dwyer & Karl Perkins | Shane Jackson & Heidi Perkins |
| | Blue | Jeremy Zampech | Christine Petrie |
| | Brown | Brad Munro | Cass Thies |
| | Gold | Andrew Schimke | Sara Burke |
| | Green | Matt James | Matt Arnott |
| | Grey | Damien Fallon | Liz Larkin |
| | Maroon | Simon Cox | Gabrielle Richmond |
| | Navy | Joel Robinson | Sally Doolan |
| | Red | Jon Jankowski | Siobhan Jankowski |
| | Silver | Rohan Rainbow | Scott Norrish |
| | Yellow | Brett Elliott | Michael Wise |
| Under 11 | Amber | Rory O'Shea | Franki Simmons |
| (15 teams) | Aqua | James Durkin | Justin Howes |
| | Black | Justin Baulch | Jacqui Baulch |
| | Blue | Gavin Peach | Matt Castley |
| | Brown | Simon Archibald | Carolyn Burton |
| | Gold | Damien Greig | Brett Rosenthal |
| | Green | Jason Nowlan | Marco Masci |
| | Grey | Gareth Collins | Katie Bridges |
| | Navy | Jared Robinson | Tiby Irani |
| | Orange | Nick Brown & Tommy Raad | Ruth Raad |
| | Purple | Andrew Quinn | Lauren Quinn |
| | Red | Simon Hambleton & Niall Carey | Erin Hamblemton |
| | Silver | Robert Mackay | Kevin Frisch |
| | White | Pete Wise | Tammie Lawrie |
| | Yellow | Matthew Newlands | Anna Biggs |

JUNIOR TEAM COACHES & MANAGERS continued

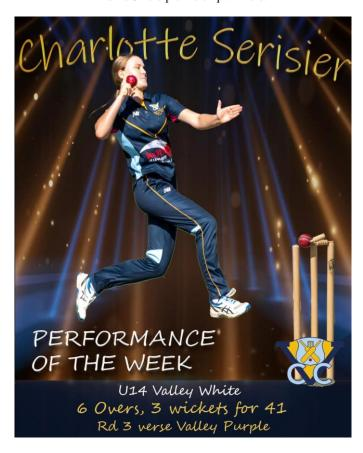
| Age Group | Team | Coach | Manager |
|---|----------------|---------------------------------|-------------------------------------|
| Under 12 | Amber | Ben Whitaker | Megan Whitaker |
| (15 teams) | Aqua | Geoff Bell | Sarah Coates |
| | Black | Dan Barnard | |
| | Blue | Rob Swan | Niki Rose |
| | Brown | Andrew Colen | Andrew Smith |
| | Gold | Scott Read | Michael Wise |
| | Green | Michael Carey | Rochelle Carey |
| | Grey | Tim Slack & Rob McDonald | Peter Ryan |
| | Maroon | Brett Mastenbroek | Karen Mastenbroek |
| | Navy | David Bamford | Matt McAndrew |
| | Orange | Dan Anderson | Kate Vale |
| | Purple | Greg Cahill | Sarah Cahill |
| | Red | Julian Farrugia | |
| | Silver | Michael Garrett | Kristy MacDonald |
| | Yellow | Duncan Gorham | Tony Narbey |
| Under 13 | Amber | Scott Hooper | Darryl Vaughan |
| (12 teams) | Aqua | Martin Blaszczyk | Danielle Huffels |
| | Blue | Shaun O'Leary | Julia Thurgood |
| | Gold | Bill Stafford & Bill Mauger | Kirsty Clune |
| | Grey | Andrew Schimke | Gerry Murphy |
| | Maroon | Marc Banvill | Ryan Spain & Belinda Spain |
| | Navy | Gerard Williams | Tim Gordon |
| | Red | Tim Kershaw | Debra Heather |
| | Silver | Greg Sakzewski | Eileen Lambley |
| | White | JP Bester & David Carroll | Vanessa Johansen |
| | Yellow | Ian Bathgate | Mike Grady |
| | Black | Phil Brown | |
| Under 14 | Aqua | Paul Szumowski | Daniel Clementson |
| (9 teams) | Blue | Tim Ferguson | Nicola O'Ryan |
| (* ************************************ | Gold | Ashih Shah | Charutta Wadhwani |
| | Green | Andrew Carlson | Belinda McCormack |
| | Grey | Julian Page & Alister Whitta | Peta Spence |
| | Maroon | Geoff de Jager & Philip Collins | Darshit Thaker |
| | Orange | Jeremy Bird | Steve Thirgood |
| | Purple | Glenn Watson | Joel Hockey |
| | White | Phil Tinetti | Stephen King |
| Under 15 | Blue | | Jason Beikoff |
| (7 teams) | Gold | Clinton Easter | Louise Easter |
| (, ,,,,,,,,,,,,,,,,,,,,,,,,,,,,,,,,,,,, | Green | 71111111 | Darren Jones |
| | Grey | Steele Tallon | Daniel Hayes |
| | Navy | Chris Smith | Sean Rothwell |
| | Red | Cinis dimui | Vanessa Gillman |
| | White | Brian Polich | Matt McPhee |
| Open Div | Blue | Terry Gurr | Jim Gordon |
| (7 teams) | Gold | Rufus Gandhi | Leigh Hillier |
| (1 wants) | Green | Rob Dunne | Nicola Buck |
| | | Rod Huntley | Peter Hilditch |
| | Grey Maroon | Peter Barr | Michael Abdilla & Duncan Macfarlane |
| | | Josh Durkin. | Andrew Barron |
| | Orange | | |
| | White | Nick Syrett | Steve Frankel |

JUNIOR GIRLS TEAM COACHES & MANAGERS FOR 5 TEAMS

| Age Group | Team | Coach | Manager |
|-----------|-------|---------------|--------------------|
| Under 11 | Ruby | Paul Logan | Charlotte Smith |
| (2 teams) | Sky | Chris Kirk | Patrick Collins |
| Under 13 | Azure | Ben Wallwork | Peter Cridland |
| (2 teams) | Sky | Warwick Walsh | Michael Yannarakis |
| Under 14 | White | Phil Tinetti | Stephen King |



Harris Shield premiership winners.



BRISBANE NORTH JUNIOR CRICKET ASSOCIATION TEAM POINTS TABLES

The points below are taken from the BNJCA website. They are based on results and statistics entered into the MyCricket system by club and team volunteers.

OPEN DIVISION FORREST Pre-Christmas

| St Patricks Green | 49.69 |
|---------------------------|-------|
| Valley Grey | 47.40 |
| Sandgate - Redcliffe Pink | 29.48 |
| Wilston-Norths Green | 27.22 |
| Pine Rivers Gold | 21.79 |
| Albany Creek Eagle Hawks | 16.77 |

| Sandgate - Redcliffe Swepson | 45.09 |
|------------------------------|-------|
| Valley White | 34.28 |
| Valley Blue | 29.17 |
| Toombul Red | 14.01 |

OPEN DIVISION RENSHAW Pre-Christmas

OPEN DIVISION CLARKE Post-Christmas

| Pine Rivers Gold | 47.78 |
|---------------------------|-------|
| Valley Gold | 41.07 |
| Valley White | 32.94 |
| Albany Creek Eagle Hawks | 24.22 |
| Sandgate - Redcliffe Pink | 21.84 |

UNDER 15 HOPES Pre-Christmas

| Wilston-Norths Aqua | 51.99 |
|-----------------------------|-------|
| Valley White | 33.56 |
| The Lakes Cricket Club Blue | 32.20 |
| Albany Creek Tomahawks | 29.50 |
| Valley Blue | 26.72 |
| | |

UNDER 15 SIMPSON Pre-Christmas

| Wilston-Norths Bronze | 43.03 |
|-----------------------|-------|
| Toombul Silver | 41.59 |
| Valley Grey | 30.57 |
| Toombul Black | 27.78 |
| Wilston-Norths Gold | 20.18 |
| Wilston-Norths Blue | 13.20 |

UNDER 14 LEHMANN Post-Christmas

| Valley Gold | 56.65 |
|--------------------------|-------|
| Albany Creek Eagle Hawks | 35.24 |
| Wilston-Norths Green | 33.84 |
| Toombul Grey | 33.27 |
| The Lakes Cricket Blue | 32.06 |
| Ferny Green | 21.34 |
| Redcliffe City Cyclones | 17.48 |

OPEN DIVISION LYNN Pre-Christmas

| Toombul Gold | 56.32 |
|----------------------------|-------|
| Valley Orange | 39.73 |
| Sandgate - Redcliffe Dixon | 34.06 |
| Valley Green | 32.97 |
| St Patricks Gold | 17.56 |

OPEN DIVISION PEIRSON Pre-Christmas

| Valley Gold | 50.14 |
|---------------------|-------|
| Valley Maroon | 37.43 |
| Wilston-Norths Blue | 28.98 |
| Toombul Blue | 17.38 |

UNDER 15 CUTTING Post-Christmas

| Redcliffe City Cyclones | 55.10 |
|---------------------------|-------|
| Valley Green | 36.26 |
| Albany Creek Tomahawks | 35.65 |
| Sandgate - Redcliffe Kent | 34.59 |
| Ferny Green | 29.40 |
| Albany Creek Falcon Hawks | 26.43 |
| Wilston-Norths White | 20.21 |

UNDER 15 LILLEE Pre-Christmas

| Wilston-Norths Green | 49.80 |
|----------------------------|-------|
| Sandgate - Redcliffe Lihou | 48.52 |
| Wilston-Norths Silver | 44.63 |
| Wilston-Norths Maroon | 35.61 |
| Wilston-Norths Teal | 25.91 |
| Valley Green | 20.21 |
| Wilston-Norths White | 19.90 |
| Valley Gold | 14.85 |

UNDER 15 REARDON Pre-Christmas

| Redcliffe City Cyclones | 49.50 |
|---------------------------|-------|
| Valley Red | 43.73 |
| Valley Navy | 40.11 |
| Sandgate - Redcliffe Kent | 36.41 |
| Ferny Districts Green | 19.64 |
| Albany Creek Falcon Hawks | 12.97 |

UNDER 14 MCKAY Post-Christmas

| The Lakes Red | 42.05 |
|--------------------------|-------|
| Valley Purple | 39.16 |
| Ferny Red | 34.90 |
| Albany Creek Night Hawks | 27.12 |
| Valley White | 20.74 |
| Wilston-Norths Red | 7.84 |

BRISBANE NORTH JUNIOR CRICKET ASSOCIATION TEAM POINTS TABLES continued

UNDER 14 BRACKEN Pre-Christmas

| Valley Aqua | 55.32 |
|--------------------------|-------|
| Albany Creek Eagle Hawks | 43.08 |
| Valley Grey | 31.11 |
| Ferny Districts Green | 20.40 |
| Redcliffe City Cyclones | 17.41 |
| Wilston-Norths Gold | 16.19 |

UNDER 14 JOHNSON Pre-Christmas

| Wilston-Norths Green | 44.64 |
|----------------------|-------|
| Ferny Districts Red | 44.27 |
| Toombul Red | 41.72 |
| Valley Gold | 29.13 |
| Valley Blue | 20.86 |
| Valley Orange | 14.26 |

UNDER 13 LOVE – Pre Christmas

| Wilston-Norths Red | 54.44 |
|-----------------------|-------|
| Wilston-Norths Maroon | 38.27 |
| St Patricks Gold | 34.04 |
| Valley Blue | 19.78 |
| Wilston-Norths Grey | 17.82 |
| Valley Maroon | 17.03 |

UNDER 13 MAHER Pre-Christmas

| Wilston-Norths White | 47.66 |
|----------------------|-------|
| Wilston-Norths Teal | 39.26 |
| Valley Grey | 36.52 |
| Toombul White | 33.82 |
| Toombul Red | 28.30 |
| Toombul Yellow | 23.56 |
| Valley Aqua | 21.36 |

UNDER 13 HENSCHELL Pre-Christmas

| Burpengary Brumbies | 48.46 |
|-------------------------------|-------|
| Toombul Black | 41.37 |
| Valley Red | 32.71 |
| Sandgate - Redcliffe Hemphrey | 22.83 |
| St Patricks Green | 15.25 |
| Albany Creek Falcon Hawks | 14.40 |

UNDER 13 FINCH Post-Christmas

| Burpengary Brumbies | 52.82 |
|---------------------------|-------|
| Ferny Green | 44.71 |
| Albany Creek Eagle Hawks | 21.59 |
| Albany Creek Falcon Hawks | 20.96 |
| Pine Rivers Green | 20.06 |
| Valley Black | 19.57 |

UNDER 14 HARRIS Pre-Christmas

| Sandgate - Redcliffe Pike | 58.23 |
|-----------------------------|-------|
| Valley Purple | 44.66 |
| Valley White | 28.60 |
| Valley Maroon | 26.62 |
| Albany Creek Night Hawks | 22.08 |
| The Lakes Cricket Club Blue | 15.63 |

UNDER 14 SYMONDS Pre-Christmas

| Sandgate - Redcliffe Rimmington | 51.08 |
|---------------------------------|-------|
| Valley Green | 40.71 |
| St Patricks Green | 31.90 |
| Toombul Black | 28.65 |
| Wilston-Norths Red | 21.21 |

UNDER 13 TOWNSEND Pre Christmas

| The Lakes Cricket Blue | 55.65 |
|---------------------------------|-------|
| Sandgate - Redcliffe Stackpoole | 50.58 |
| Valley Amber | 39.65 |
| Valley Yellow | 23.16 |
| Albany Creek Night Hawks | 20.77 |
| Pine Rivers Green | 18.90 |

UNDER 13 BURNS Pre Christmas

| Valley White | 49.06 |
|----------------------|-------|
| Albany Creek Hawks | 37.07 |
| Wilston-Norths Green | 34.07 |
| Toombul Grey | 32.01 |
| Valley Silver | 28.58 |
| Ferny Districts Red | 7.59 |

UNDER 13 KERR Pre Christmas

| Redcliffe City Cyclones | 53.01 |
|--------------------------|-------|
| Wilston-Norths Aqua | 45.88 |
| Valley Gold | 30.16 |
| Valley Navy | 26.82 |
| Ferny Districts Green | 22.41 |
| Albany Creek Eagle Hawks | 12.47 |

UNDER 13 MARSH Post-Christmas

| Redcliffe City Cyclones | 50.76 |
|-------------------------------|-------|
| The Lakes Blue | 38.79 |
| Valley Grey | 29.41 |
| Sandgate - Redcliffe Hemphrey | 10.31 |

UNDER 13 GILBERT Post Christmas

| The Lakes White | 47.94 |
|--------------------------|-------|
| Wilston-Norths Grey | 33.71 |
| Albany Creek Night Hawks | 29.82 |
| Valley Maroon | 13.26 |

REPRESENTATIVE PLAYER DEVELOPMENT COMPETITIONS

Each year, many Valleys junior players participate in the trial process for representative cricket, striving for selection in Brisbane North (BNJCA) representative teams that compete in either State Championships or other junior development carnivals.

U12 CASEY CUP U13 REEVESIE CUP U14 ANSTEY LA FRANTZ SHIELD

Played over consecutive Sundays on turf wickets, these competitions form part of the trial process for selection in these BNJCA representative teams. They also provide an important development opportunity for those selected to play cricket at a higher level than the regular Saturday morning junior club competition.

BNJCA Representative Teams

A number of Valleys junior players were selected to represent Brisbane North at Hub Challenges and other junior development carnivals.

U12 State Championship Team

Adam Johansen, Devam Shah, Aadya Wadhwani, Aamay Wadhwani

U12 Development Teams

Blue: Ethan Bester, Lewis Carroll, Henry Germon

Maroon: Nicholas Anderson, Angus Hetherington, Heath Mayor, Pranaviyer Pradeep, Marcus Swan

U13 Championship Team (Hub Challenge)

Harry Weibgen, Oliver Harris, Tom Rollason

U13 Development Team

Blue: Andy Mercer, Joshua Pope

Maroon: Adam Noon, Francis Wallwork, Noah Sriskandarajah

U14 Championship Team (Hub Challenge)

Mitchell Ackerman

U14 Development Team (Sunshine Coast)

Blue: Patrick Anderson, Hugh Clementson, Oliver Hayes, Lachlan Szumowski, James Worthley

Maroon: William Easter, Francis Heenan, Preston Lovell, Archer Tallon

U15 Championship Team (Hub Challenge)

Luke Ward, Hugh Burke

U15 Development Team

Benjamin Rothwell, Xavier Cheesman, Oliver Dauber

U13 Girls Development Team

Ruby: Abigail Smith, Amira McGown, Abby Logan, Emily Rose, Mia Hixon, Jessica Logan, Ishika Royce, Mikaela Eckhardt-Benzie,

Saphira Hart.

Sky: Cate Daniel, Georgina O'Connell, Clara Kirk, Madelaine Collins, JG Milhouse, Elise Blakemore, Bethan Fuller

U15 Girls Team - Harris Shield

Grace King, Chelsea Dale, Lilly Rosengren, Alyssa Tinetti, Madison Laing, Lilly Hoe, Hayley Pope, Mia Ferguson, Abigail Messer, Tara Millott, Emma Swanepoel, Ophelia Donohue, KR Walsh, Margot Wallwork, Clare Daley, Minnie Vickery



Heath Mayor scored 74 runs from 90 balls for U12 Navy

HONOUR BOARD PERFORMANCES 2022/23 JUNIOR GRADES U12 – OPEN

TOP 10 RUN-SCORERS

| | Player | Team | Innings | Runs | Avg | |
|----|----------------|--------------------|---------|------|--------|--|
| 1 | Archer Tallon | 14 White & 15 Grey | 11 | 430 | 61.43 | |
| 2 | Preston Lovell | 14 Gold & 15 Grey | 7 | 393 | 78.60 | |
| 3 | Joel Colen | 14 Purple | 11 | 362 | 45.25 | |
| 4 | Jackson Davies | 12 Purple | 12 | 355 | 44.38 | |
| 5 | Harrison Smith | 12 Brown | 13 | 341 | 37.89 | |
| 6 | William Tozer | Open Maroon | 6 | 329 | 329.00 | |
| 7 | Max Gorham | 12 Yellow | 8 | 327 | 109.00 | |
| 8 | Callum Mulcahy | 12 Navy | 11 | 313 | 44.71 | |
| 9 | James Martin | 12 Brown | 13 | 308 | 30.80 | |
| 10 | Luca Brown | 12 Purple | 11 | 288 | 32.00 | |

TOP 10 WICKET-TAKERS

| | Player | Team | Matches | Overs | Runs | Wkts | Avg | BBowl |
|---|-----------------|-------------------------|---------|-------|------|------|-------|-------|
| 1 | Edward Bryce | 12 Silver | 15 | 44.1 | 282 | 16 | 17.63 | 3/36 |
| | Jack Easter | 12 Amber | 5 | 24 | 54 | 16 | 3.38 | 4/4 |
| | Riley Roberts | Open Maroon & Open Gold | 8 | 50.2 | 247 | 16 | 15.44 | 4/93 |
| 4 | Luca Brown | 12 Purple | 11 | 35.5 | 102 | 14 | 7.29 | 3/25 |
| | Abigail Messer | 14 White | 10 | 50.5 | 148 | 14 | 10.57 | 3/5 |
| | Adam Murphy | 13 Grey & 14 Gold | 11 | 53.5 | 145 | 14 | 10.36 | 2/4 |
| 7 | Thomas Arthur | 14 Gold & 15 Grey | 8 | 39 | 94 | 13 | 7.23 | 2/7 |
| | Ethan Cross | 14 Purple & 15 Red | 10 | 48 | 150 | 13 | 11.54 | 5/9 |
| | Joseph Gall | 13 Grey | 10 | 37.2 | 207 | 13 | 15.92 | 3/17 |
| | Tasmin Gandhi | Open Gold | 9 | 40 | 140 | 13 | 10.77 | 5/15 |
| | Kade Hillier | Open Gold | 9 | 44 | 134 | 13 | 10.31 | 4/7 |
| | Gilbert Kershaw | 15 Green | 10 | 58 | 209 | 13 | 16.08 | 2/9 |
| | Angus Phillips | 12 Yellow & 12 Silver | 15 | 43.4 | 276 | 13 | 21.23 | 3/3 |
| | Darren Roberts | 15 Green | 9 | 39.2 | 257 | 13 | 19.77 | 3/22 |

5 WICKETS OR MORE IN AN INNINGS

| e wieners on more man man | | | | | | |
|---------------------------|-----------------|-------------|---------|--|--|--|
| | Player | Team | Figures | | | |
| 1 | Roman Watt | Open Blue | 6/25 | | | |
| 2 | Matthew Rowston | Open Orange | 6/30 | | | |
| 3 | Angus McNeill | 15 Red | 5/7 | | | |
| 4 | Ethan Cross | 14 Purple | 5/9 | | | |
| 5 | Tasmin Gandhi | Open Gold | 5/15 | | | |
| 6 | William Tozer | Open Maroon | 5/18 | | | |
| 7 | Eden Van Gorp | Open White | 5/22 | | | |
| 8 | Nicholas Walker | 14 Maroon | 5/24 | | | |

HAT TRICKS

| | Player | Team | Figures |
|---|---------------|---------|---------|
| 1 | Thomas Arthur | 14 Gold | 4/10 |



Will Tozer took 5/18 off 9 overs (all clean bowled) for Open Maroon.

TOP 10 FIELDING DISMISSALS (including 'keepers)

| | Player | Team | Matches | Catches | Stumpings | Total |
|---|-----------------|-------------------------|---------|---------|-----------|-------|
| 1 | Cooper Lush | Open Maroon & Open Gold | 9 | 17 | 2 | 19 |
| 2 | Aidan Schimke | 13 Grey & 14 Blue | 12 | 16 | 0 | 16 |
| 3 | Lewis Carroll | 13 White | 5 | 7 | 6 | 13 |
| | Thomas Ianna | 14 Purple & 15 Blue | 11 | 11 | 2 | 13 |
| | James Martin | 12 Brown | 13 | 13 | 0 | 13 |
| 6 | Elliott Gillman | 15 Red | 5 | 7 | 4 | 11 |
| 7 | Joel Colen | 14 Purple | 10 | 10 | 0 | 10 |
| | Kade Hillier | Open Gold | 9 | 10 | 0 | 10 |
| | Adam Noon | 14 Gold | 9 | 9 | 1 | 10 |
| | Harry Wesley | 13 Grey | 10 | 9 | 1 | 10 |

CENTURY SCORERS

| | Player | Team | Runs |
|----|-----------------|-------------|------|
| 1 | Archer Tallon | 14 Gold | 114 |
| 2 | Aidan Schimke | 13 Grey | 109 |
| 3 | Preston Lovell | 14 Gold | 107* |
| 4 | Matthew Nisbett | Open Orange | 106* |
| | Andrew Cavanagh | 14 Maroon | 106 |
| 6 | Jack Mercer | 15 Navy | 104* |
| | George Hooper | 13 Amber | 104* |
| 8 | Jack Watson | 15 White | 103* |
| | Eden Van Gorp | Open White | 103* |
| 10 | Jock Horton | Open Grey | 100* |
| | Lucas Mercer | 12 Brown | 100* |



Jock Horton (100* from 44 balls) and Lachlan Huntley (51* from 42 balls) after their 150 run partnership. With team manager Peter Hilditch.

HALF-CENTURY SCORERS

| | HAL | | | | | | |
|-----|----------------------------|-----------------------|------|--|--|--|--|
| | Player | Team | Runs | | | | |
| 1 | Cameron Hobart | Open Grey | 99* | | | | |
| 2 | Luca Brown | 12 Purple | 95 | | | | |
| 3 | Cooper Heather | 13 Red | 94 | | | | |
| 4 | Aiden Grady | 13 Yellow | 93 | | | | |
| 5 | William Tozer | Open Maroon | 91* | | | | |
| 6 | William Tozer | Open Maroon | 89* | | | | |
| 7 | Aadya Wadhwani | 14 Gold | 87* | | | | |
| | | | | | | | |
| 8 | Harrison Smith | 12 Brown | 86* | | | | |
| 9 | Darren Roberts | 15 Green | 85 | | | | |
| 10 | Eden Van Gorp | Open White | 84 | | | | |
| 11 | Jack McAndrew | 12 Navy | 83* | | | | |
| 12 | Alexander Spence | 15 Blue | 81* | | | | |
| | Rory Lee-Archer | 12 Green | 81* | | | | |
| 14 | Preston Lovell | 15 Grey | 80* | | | | |
| 15 | Jack Mercer | 15 Navy | 77* | | | | |
| 16 | Lachlan Coleman | Open Orange | 75 | | | | |
| | Noah Sriskandarajah | 13 White | 75* | | | | |
| | Edward Hopes | 12 Silver | 75 | | | | |
| 19 | Adam Johansen | 13 White | 74* | | | | |
| 20 | George Coates | Open White | 73 | | | | |
| | Hugh Clementson | 14 Aqua | 73* | | | | |
| | Samuel Colen | 12 Brown | 73 | | | | |
| 23 | Michael Garske | Open Blue | 70* | | | | |
| | James Martin | 12 Brown | 70 | | | | |
| 25 | Thomas Caristo | 13 Grey | 67 | | | | |
| | Lucas Mercer | 12 Brown | 67* | | | | |
| 27 | Archie Waller | 13 Red | 66 | | | | |
| | George Hooper | 13 Amber | 66 | | | | |
| 29 | William Tozer | Open Maroon | 65* | | | | |
| 2) | Callum Mulcahy | 12 Navy | 65 | | | | |
| 31 | Archer Tallon | 14 White | 64 | | | | |
| 31 | Jake McDowell | 13 Yellow | 64 | | | | |
| | Callum Mulcahy | 12 Navy | 64* | | | | |
| 34 | Archer Tallon | 14 Gold | 63* | | | | |
| 34 | Thomas Arthur | | 63* | | | | |
| 36 | | 14 Gold 12 Yellow | 62* | | | | |
| 30 | Max Gorham Dominic Whitham | 12 Henow 12 Maroon | 62* | | | | |
| 20 | | | | | | | |
| 38 | Hayden Jones | Open Gold | 61 | | | | |
| 10 | Armaan Timblo | 15 Red | 61* | | | | |
| 40 | Joel Colen | 14 Purple | 60* | | | | |
| | Joshua de Jager | 14 Maroon | 60 | | | | |
| | Aamay Wadhwani | 14 Gold | 60* | | | | |
| | Ethan Jeremijenko | 12 Grey | 60* | | | | |
| , - | Isaac Nicholson | 12 Gold | 60* | | | | |
| 45 | Owen Arnold | Open White | 59* | | | | |
| | Archer Tallon | 14 Gold | 59* | | | | |
| 47 | Cooper Lush | Open Gold | 58* | | | | |
| | Oliver Dauber | 15 Red | 58* | | | | |
| | Vrish Shah | 14 Gold | 58* | | | | |
| | Jackson Davies | 12 Purple | 58* | | | | |
| 51 | Ben Sinclair | 15 Gold | 57 | | | | |
| | Joshua de Jager | 14 Maroon | 57* | | | | |
| | Archie Waller | 13 Red | 57* | | | | |
| 54 | George Coates | Open White | 56* | | | | |
| | Paul Nilsen | Open Grey | 56 | | | | |
| | Jock Horton | Open Grey | 56 | | | | |
| | Hugh Burke | 15 Navy | 56 | | | | |
| | Preston Lovell | 15 Grey | 56 | | | | |
| | Hunter Guise | 13 Blue | 56 | | | | |
| | | 10 2140 | 1 | | | | |

| | Player | Team | Runs |
|-----|-----------------------------|----------------------|-----------|
| 61 | George Coates | Open White | 55 |
| | Matthew Rowston | Open Orange | 55 |
| | Joel Colen | 14 Purple | 55 |
| | Max Woolley | 14 Aqua | 55* |
| | Riley Peacock | 13 Navy | 55 |
| | Jackson Davies | 12 Purple | 55* |
| | Patrick Carey | 12 Green | 55* |
| 68 | Avkarn Dhamrait | Open White | 54* |
| | Noah Curtin | Open Blue | 54 |
| | Joseph Murphy | 15 Gold | 54 |
| | Frederik van van Oudtshoorn | 13 Yellow | 54 |
| | Jackson Davies | 12 Purple | 54 |
| 73 | Hugh Burke | 15 Navy | 53 |
| | Preston Lovell | 15 Grey | 53 |
| | Archer Tallon | 15 Grey | 53* |
| | Ethan Cross | 14 Purple | 53 |
| | Joel Colen | 14 Purple | 53 |
| | Preston Lovell | 14 Gold | 53 |
| | Lachlan Szumowski | 14 Aqua | 53* |
| | Adam Johansen | 13 White | 53* |
| | Harrison Falk | 13 Maroon | 53* |
| | Max Gorham | 12 Yellow | 53* |
| 83 | Ted Barron | Open Orange | 52* |
| | Matthew Nisbett | Open Orange | 52* |
| | William Tozer | Open Maroon | 52* |
| | Alexander Barr-Thomson | Open Maroon | 52 |
| | Perry Irwin | Open Green | 52* |
| | Angus McNeill | 15 Red | 52 |
| | Jed Siganto | 15 Red | 52* |
| | James Worthley | 15 Navy | 52* |
| | Alexander Spence | 15 Blue | 52 |
| | Henry Germon | 13 White | 52* |
| | Curtis Cuddihy | 13 Navy | 52* |
| | Frederick Vaughan | 13 Amber | 52* |
| | Jackson Davies | 12 Purple | 52* |
| 96 | Lachlan Huntley | Open Grey | 51* |
| | Oliver Dauber | 15 Red | 51* |
| | Joshua Watson | 14 Purple | 51* |
| | Harry Weibgen | 14 Maroon | 51* |
| | Jack Cahill | 12 Purple | 51* |
| | Oliver Elphinston | 12 Maroon | 51 |
| 100 | Tom Rose | 12 Blue | 51* |
| 103 | Mitchell Syrett | Open White | 50 |
| | Xavier Cheesman | Open Orange | 50* |
| | Elliott Gillman | 15 Red | 50* |
| | Benjamin Rothwell | 15 Navy | 50* |
| | Matthew Yannarakis | 15 Navy | 50* |
| | Oliver Salmon | 15 Green | 50* |
| | Ryan Jones | 15 Green | 50 50 |
| | Aadya Wadhwani | 14 Gold | |
| | Axel Marschke | 12 Red | 50 50* |
| | Patrick Carey James Martin | 12 Green 12 Brown | 50* |
| | Samuel Colen | 12 Brown 12 Brown | 50* |
| | Charlie Barnett | 12 Amber | 50* |
| | Charle Barnett | 12 / 1111001 | 50 |

HONOUR BOARD PERFORMANCES 2022/23 JUNIOR GIRLS COMPETITION GRADES UNDER 12 – UNDER 16

TOP 10 RUN-SCORERS

| | Player | Team | Innings | Runs | Average |
|----|-----------------|------------------|---------|------|---------|
| 1 | Kaila Walsh | Valley Sky | 14 | 313 | 78.25 |
| 2 | Margot Wallwork | Valley Sky/Azure | 14 | 294 | 73.50 |
| 3 | Abby Logan | Valley Ruby | 15 | 238 | 59.50 |
| 4 | Zoe Yannarakis | Valley Sky | 12 | 214 | 35.67 |
| 5 | Clare Daley | Valley Azure | 14 | 210 | 26.25 |
| 6 | Minnie Vickery | Valley Sky | 14 | 204 | 40.80 |
| 7 | Amira McGown | Valley Ruby | 12 | 197 | 197.00 |
| 8 | Ishika Royce | Valley Ruby | 14 | 190 | 47.50 |
| 9 | Jessica Logan | Valley Ruby | 15 | 189 | 63.00 |
| 10 | Caitlin Fasone | Valley Azure | 13 | 124 | 17.71 |

TOP 10 WICKET-TAKERS

| | Player | Team | Matches | Overs | Runs | Wickets | Average | BBowl |
|----|---------------------|------|---------|-------|------|---------|---------|-------|
| 1 | Clare Daley | | 14 | 42 | 167 | 15 | 11.13 | 3/10 |
| 2 | Kaila Walsh | | 14 | 36.1 | 133 | 14 | 9.50 | 3/14 |
| 3 | Abby Logan | | 15 | 40.1 | 168 | 12 | 14.00 | 3/12 |
| 4 | Sophie O'Connell | | 11 | 35.1 | 108 | 10 | 10.80 | 3/13 |
| 5 | Margot Wallwork | | 14 | 40 | 161 | 9 | 17.89 | 2/4 |
| 6 | Ishika Royce | | 14 | 38 | 126 | 8 | 15.75 | 2/5 |
| 7 | Anna Donaghy-Lowrey | | 14 | 34.2 | 144 | 6 | 24.00 | 2/5 |
| 8 | Isabella Elliott | | 13 | 34.4 | 237 | 6 | 39.50 | 2/11 |
| 9 | Saphira Hunter | | 14 | 36.1 | 170 | 6 | 28.33 | 2/2 |
| 10 | Luccia Granger | | 11 | 29 | 108 | 5 | 21.60 | 2/6 |
| | Jessica Logan | | 15 | 26 | 75 | 5 | 15.00 | 2/3 |
| | Amira McGown | | 13 | 25.7 | 129 | 5 | 25.80 | 1/6 |

CENTURY SCORERS

| Player | Team | Runs |
|--------|------|------|
| | | |

HALF-CENTURY SCORERS

| | Player | Team | Runs |
|---|-----------------|---------------------|------|
| 1 | Kaila Walsh | Girls Pathway Sky | 64* |
| 2 | Margot Wallwork | Girls Pathway Azure | 52* |
| 3 | Kaila Walsh | Girls Pathway Sky | 50* |
| 4 | Zoe Yannarakis | Girls Pathway Sky | 50* |

PLAYER STATISTICS – JUNIOR GRADES U12 - OPEN

GENERAL NOTES RE STATISTICS, RECORDS & FORMAT

Please note that all tables are based on team abstracts or MyCricket entries submitted by team volunteers.

Care has been taken to publish accurate tables but we apologise for any errors or omissions.

Due to the way player statistics are collected and treated, we cannot provide team-based statistics.

All players from U12 to Open Division teams are listed by surname per age group.

Statistics are not recorded for U8 to U11 teams, but all players, coaches and managers are listed in the report.

OPEN DIVISION BATTING & FIELDING (7 teams / 82 players)

| OPE | N DIVISI | ION BA | TIIN | G&FL | ELDIN | G (7 teams | / 82 players |) | , |
|---------------------------------------|----------|---------|-------------|---------------|-------|------------|--------------|-----------|-------------|
| Player | Matches | Innings | Not Outs | Best Score | Runs | Average | Catches | Stumpings | Run Outs |
| Abdilla, Mathew J | 9 | 10 | 2 | 57 | 116 | 14.50 | 2 | 0 | 0 |
| Arnold, Owen A | 10 | 7 | 3 | 90 | 138 | 34.50 | 4 | 0 | 0 |
| Barnett, William H | 4 | 1 | 1 | 0 | 0 | - | 0 | 0 | 0 |
| Barron, Ted M | 5 | 4 | 1 | 52 | 80 | 26.67 | 3 | 0 | 0 |
| Barr-Thomson, Alexander S | 6 | 6 | 1 | 74 | 147 | 29.40 | 2 | 0 | 0 |
| Baseley, Gilbert J | 9 | 6 | 2 | 5 | 8 | 2.00 | 1 | 0 | 0 |
| Batchelor, Ashley J | 5 | 5 | 2 | 39 | 68 | 22.67 | 0 | 0 | 0 |
| Bell, Lucas | 4 | 5 | 0 | 20 | 37 | 7.40 | 0 | 0 | 0 |
| Bellamy, Mitchell T | 5 | 4 | 0 | 24 | 31 | 7.75 | 1 | 0 | 0 |
| Boys, Owen M | 5 | 5 | 1 | 26 | 66 | 16.50 | 2 | 0 | 0 |
| Buck, Oliver W | 3 | 3 | 1 | 24 | 48 | 24.00 | 0 | 0 | 0 |
| Canning, Oscar D | 9 | 6 | 3 | 19 | 34 | 11.33 | 4 | 0 | 0 |
| Carroll, Levi M | 9 | 9 | 4 | 53 | 145 | 29.00 | 5 | 0 | 0 |
| Cheesman, Peter R | 4 | 3 | 0 | 16 | 17 | 5.67 | 0 | 0 | 0 |
| Cheesman, Xavier H | 5 | 4 | 1 | 50 | 53 | 17.67 | 0 | 0 | 0 |
| Coates, George L | 10 | 9 | 2 | 99 | 280 | 40.00 | 0 | 0 | 0 |
| Coleman, Lachlan A | 5 | 4 | 0 | 75 | 106 | 26.50 | 1 | 0 | 0 |
| Collins, Samuel J | 4 | 3 | 1 | 0 | 0 | 0.00 | 1 | 0 | 0 |
| Curtin, Noah J | 4 | 4 | 0 | 54 | 130 | 32.50 | 4 | 0 | 0 |
| Day, Micah J | 10 | 7 | 2 | 66 | 95 | 19.00 | 4 | 0 | 1 |
| Denman, Charlie J | 4 | 4 | 1 | 29 | 52 | 17.33 | 0 | 0 | 0 |
| Dhamrait, Avkarn S | 9 | 6 | | 80 | 126 | 25.20 | 2 | 0 | 0 |
| · · · · · · · · · · · · · · · · · · · | 3 | 1 | 1 | 0 | 0 | 23.20 | 2 | 3 | 0 |
| Dunne, Jack W | 3 | | 1 | 21 | 48 | 24.00 | 0 | 0 | 0 |
| Fasone, Nicholas J | | 3 | | | | 24.00 | | - | |
| Frankel, Lucas A | 10 | 9 | 1 | 53 | 133 | 16.63 | 3 | 0 | 0 |
| Gandhi, Ruben J | 9 | 8 | 4 | 69 | 131 | 32.75 | 7 | 0 | 0 |
| Gandhi, Tasmin J | 9 | 6 | 3 | 16 | 34 | 11.33 | 1 | 0 | 1 |
| Gant, Ryan F | 10 | 9 | 3 | 56 | 116 | 19.33 | 4 | 0 | 0 |
| Garske, Michael J | 4 | 4 | 1 | 70 | 156 | 52.00 | 3 | 2 | 0 |
| Gittins, Samuel J | 4 | 3 | 1 | 22 | 50 | 25.00 | 1 | 0 | 0 |
| Gordon, Oliver J | 4 | 4 | 2 | 45 | 139 | 69.50 | 2 | 0 | 0 |
| Guise, Cooper G | 5 | 3 | 0 | 30 | 37 | 12.33 | 2 | 0 | 0 |
| Gurr, James A | 4 | 3 | 1 | 12 | 12 | 6.00 | 2 | 0 | 0 |
| Gurr, Mitchell D | 4 | 3 | 0 | 5 | 5 | 1.67 | 0 | 0 | 0 |
| Hancock, Lucas R | 5 | 4 | 2 | 26 | 37 | 18.50 | 1 | 0 | 0 |
| Hart, Jacques T | 5 | 5 | 1 | 37 | 95 | 23.75 | 5 | 0 | 1 |
| Henderson, Mitchell L | 10 | 8 | 5 | 44 | 79 | 26.33 | 4 | 0 | 0 |
| Hilditch, Guy J | 5 | 4 | 1 | 29 | 63 | 21.00 | 4 | 0 | 1 |
| Hillier, Kade J | 9 | 9 | 0 | 79 | 140 | 15.56 | 10 | 0 | 0 |
| Hobart, Cameron A | 5 | 2 | 1 | 99 | 102 | 102.00 | 2 | 1 | 0 |
| Holding, Rylan B | 10 | 10 | 6 | 56 | 131 | 32.75 | 3 | 0 | 0 |
| Horton, Jock B | 5 | 5 | 1 | 100 | 163 | 40.75 | 1 | 0 | 1 |
| Huntley, Lachlan H | 5 | 4 | 1 | 51 | 101 | 33.67 | 0 | 0 | 0 |
| Huntley, Liam H | 5 | 3 | 2 | 41 | 85 | 85.00 | 6 | 0 | 0 |
| Irwin, Perry J | 3 | 4 | 3 | 52 | 104 | 104.00 | 0 | 0 | 0 |
| Jeffrey, Tristan P | 10 | 8 | 5 | 42 | 93 | 31.00 | 1 | 0 | 1 |
| Jones, Hayden E | 6 | 6 | 0 | 71 | 161 | 26.83 | 3 | 0 | 0 |
| Jury, Morgan H | 5 | 3 | 1 | 25 | 33 | 16.50 | 1 | 0 | 1 |
| Knox, Liam J | 4 | 3 | 1 | 6 | 10 | 5.00 | 0 | 0 | 0 |
| Kyprios, Stephen C | 3 | 2 | 1 | 10 | 19 | 19.00 | 1 | 0 | 0 |
| Love, Ethan J | 5 | 4 | 2 | 6 | 14 | 7.00 | 2 | 0 | 0 |
| | | | | | | | | | |

OPEN DIVISION BATTING & FIELDING (continued) (7 teams / 82 players)

| OFENDIV | IDIOI (D | 1111 | Not | Best | 10 (00) | | / teams / 02 | players) | Run |
|----------------------|-----------|---------|------|-------|---------|---------|--------------|-----------|------|
| Player | Matches | Innings | Outs | Score | Runs | Average | Catches | Stumpings | Outs |
| Love, Jack E | 4 | 3 | 2 | 20 | 33 | 33.00 | 0 | 0 | 1 |
| Lush, Cooper J | 9 | 10 | 3 | 94 | 210 | 30.00 | 17 | 3 | 1 |
| Macfarlane, Andrew D | 9 | 9 | 1 | 30 | 58 | 7.25 | 6 | 0 | 0 |
| McEvoy, Lachlan M | 5 | 4 | 1 | 20 | 44 | 14.67 | 7 | 1 | 0 |
| Neep, Jonathan J | 5 | 2 | 1 | 2 | 2 | 2.00 | 1 | 0 | 0 |
| Nilsen, Paul A | 5 | 5 | 1 | 56 | 105 | 26.25 | 6 | 0 | 0 |
| Nisbett, Matthew L | 5 | 4 | 1 | 52 | 71 | 23.67 | 1 | 0 | 0 |
| Norton, Max E | 5 | 3 | 2 | 33 | 70 | 70.00 | 1 | 0 | 0 |
| O Keeffe, Rory D | 5 | 5 | 1 | 17 | 48 | 12.00 | 3 | 0 | 1 |
| Pope, Harrison J | 3 | 3 | 0 | 7 | 7 | 2.33 | 3 | 0 | 0 |
| Reinke, Benjamin R | 2 | 2 | 0 | 16 | 28 | 14.00 | 0 | 0 | 0 |
| Roberts, Riley K | 8 | 6 | 1 | 23 | 29 | 5.80 | 0 | 0 | 0 |
| Robson, Cooper N | 3 | 1 | 0 | 5 | 5 | 5.00 | 0 | 0 | 0 |
| Rodgers, Thomas R | 4 | 3 | 0 | 11 | 11 | 3.67 | 0 | 0 | 0 |
| Rowston, Matthew T | 5 | 3 | 2 | 55 | 79 | 79.00 | 1 | 0 | 0 |
| Royce, Ryan | 8 | 4 | 0 | 13 | 13 | 3.25 | 1 | 0 | 0 |
| Scholes, Hayden B | 5 | 4 | 0 | 33 | 51 | 12.75 | 0 | 0 | 0 |
| Schulz, Harrison A | 3 | 4 | 2 | 23 | 55 | 27.50 | 0 | 0 | 0 |
| Scott-Day, Nate G | 5 | 4 | 0 | 11 | 21 | 5.25 | 5 | 2 | 1 |
| Siddle, Will R | 3 | 3 | 0 | 3 | 6 | 2.00 | 0 | 0 | 0 |
| Syrett, Mitchell J | 10 | 7 | 0 | 62 | 94 | 13.43 | 1 | 0 | 1 |
| Thomas, Alexander J | 1 | 1 | 1 | 37 | 37 | - | 1 | 0 | 0 |
| Thomas, Edward G | 3 | 1 | 0 | 7 | 7 | 7.00 | 0 | 0 | 0 |
| Tinetti, Tristan C | 5 | 4 | 2 | 41 | 108 | 54.00 | 1 | 0 | 0 |
| Tozer, William E | 5 | 6 | 5 | 91 | 329 | 329.00 | 3 | 0 | 0 |
| Trevaskis, Sidney M | 10 | 9 | 3 | 20 | 28 | 4.67 | 2 | 0 | 1 |
| Tully, Karl T | 5 | 4 | 0 | 13 | 20 | 5.00 | 2 | 0 | 1 |
| Van Gorp, Eden K | 10 | 8 | 1 | 151 | 284 | 40.57 | 6 | 0 | 1 |
| Watt, Roman S | 4 | 4 | 0 | 36 | 74 | 18.50 | 2 | 0 | 0 |
| Wex, Thomas C | 4 | 4 | 0 | 46 | 95 | 23.75 | 1 | 0 | 0 |
| Wheeley, Matthew E | 4 | 3 | 0 | 22 | 39 | 13.00 | 0 | 0 | 0 |

OPEN DIVISION BOWLING (7 teams / 76 bowlers)

| Player | Matches | Overs | Maidens | Wickets | Runs | Best | Average |
|---------------------|---------|-------|---------|---------|------|------|---------|
| Abdilla, Mathew J | 9 | 37 | 11 | 1 | 99 | 1/16 | 99.00 |
| Arnold, Owen A | 10 | 30.2 | 2 | 6 | 153 | 4/11 | 25.50 |
| Barnett, William H | 4 | 1 | 0 | 0 | 9 | 0/9 | - |
| Barron, Ted M | 5 | 13.2 | 2 | 7 | 46 | 4/9 | 6.57 |
| Baseley, Gilbert J | 9 | 31 | 4 | 8 | 127 | 3/12 | 15.88 |
| Batchelor, Ashley J | 5 | 23.3 | 6 | 7 | 54 | 2/0 | 7.71 |
| Bell, Lucas | 4 | 22 | 3 | 5 | 88 | 3/29 | 17.60 |
| Bellamy, Mitchell T | 5 | 11 | 0 | 5 | 66 | 3/14 | 13.20 |
| Boys, Owen M | 5 | 14.4 | 1 | 2 | 49 | 1/2 | 24.50 |
| Buck, Oliver W | 3 | 16 | 2 | 5 | 41 | 3/11 | 8.20 |
| Canning, Oscar D | 9 | 33 | 5 | 3 | 119 | 2/9 | 39.67 |
| Carroll, Levi M | 9 | 27 | 0 | 4 | 130 | 1/6 | 32.50 |
| Cheesman, Peter R | 4 | 16 | 2 | 3 | 79 | 2/43 | 26.33 |
| Cheesman, Xavier H | 5 | 9 | 3 | 3 | 37 | 2/12 | 12.33 |
| Coates, George L | 10 | 21 | 2 | 7 | 81 | 3/14 | 11.57 |
| Coleman, Lachlan A | 5 | 18 | 2 | 4 | 72 | 3/5 | 18.00 |
| Collins, Samuel J | 4 | 18 | 5 | 3 | 64 | 2/5 | 21.33 |
| Curtin, Noah J | 4 | 4 | 0 | 1 | 27 | 1/27 | 27.00 |

OPEN DIVISION BOWLING (continued) (7 teams / 76 bowlers)

| OPEN DIV | | | 1 | | I | 1 | |
|-----------------------|---------|-------|---------|---------|------|------|---------|
| Player | Matches | Overs | Maidens | Wickets | Runs | Best | Average |
| Day, Micah J | 10 | 4 | 1 | 0 | 26 | 0/6 | - |
| Denman, Charlie J | 4 | 14 | 2 | 1 | 106 | 1/28 | 106.00 |
| Dhamrait, Avkarn S | 9 | 10 | 1 | 1 | 49 | 1/6 | 49.00 |
| Fasone, Nicholas J | 3 | 4 | 0 | 2 | 8 | 2/8 | 4.00 |
| Frankel, Lucas A | 10 | 31 | 4 | 3 | 125 | 2/13 | 41.67 |
| Gandhi, Ruben J | 9 | 47.2 | 7 | 6 | 130 | 2/13 | 21.67 |
| Gandhi, Tasmin J | 9 | 40 | 4 | 13 | 140 | 5/15 | 10.77 |
| Gant, Ryan F | 10 | 23 | 2 | 1 | 102 | 1/18 | 102.00 |
| Gittins, Samuel J | 4 | 17 | 1 | 3 | 67 | 1/9 | 22.33 |
| Gordon, Oliver J | 4 | 22 | 0 | 4 | 171 | 2/31 | 42.75 |
| Guise, Cooper G | 5 | 7 | 0 | 0 | 26 | 0/3 | - |
| Gurr, James A | 4 | 15.1 | 4 | 4 | 63 | 2/12 | 15.75 |
| Gurr, Mitchell D | 4 | 15 | 0 | 3 | 99 | 2/23 | 33.00 |
| Hancock, Lucas R | 5 | 22 | 5 | 5 | 57 | 2/14 | 11.40 |
| Hart, Jacques T | 5 | 18 | 2 | 3 | 69 | 1/5 | 23.00 |
| Henderson, Mitchell L | 10 | 34 | 4 | 7 | 148 | 2/18 | 21.14 |
| Hilditch, Guy J | 5 | 13 | 2 | 3 | 36 | 1/4 | 12.00 |
| Hillier, Kade J | 9 | 44 | 7 | 13 | 134 | 4/7 | 10.31 |
| Hobart, Cameron A | 5 | 15.4 | 2 | 5 | 63 | 4/19 | 12.60 |
| Holding, Rylan B | 10 | 27 | 1 | 8 | 139 | 3/8 | 17.38 |
| Horton, Jock B | 5 | 4 | 0 | 0 | 27 | 0/5 | - |
| Huntley, Lachlan H | 5 | 20.2 | 3 | 3 | 62 | 1/3 | 20.67 |
| Huntley, Liam H | 5 | 19 | 2 | 5 | 72 | 3/20 | 14.40 |
| Irwin, Perry J | 3 | 1 | 0 | 0 | 3 | 0/3 | - |
| Jeffrey, Tristan P | 10 | 12 | 1 | 2 | 62 | 1/22 | 31.00 |
| Jones, Hayden E | 6 | 31 | 6 | 9 | 108 | 4/17 | 12.00 |
| Jury, Morgan H | 5 | 28 | 3 | 7 | 82 | 3/8 | 11.71 |
| Knox, Liam J | 4 | 5.3 | 0 | 1 | 51 | 1/3 | 51.00 |
| Kyprios, Stephen C | 3 | 3 | 0 | 0 | 8 | 0/8 | - |
| Love, Ethan J | 5 | 26 | 3 | 3 | 87 | 1/6 | 29.00 |
| Love, Jack E | 4 | 19 | 1 | 3 | 92 | 1/6 | 30.67 |
| Lush, Cooper J | 4 | 2 | 0 | 0 | 12 | 0/12 | - |
| Macfarlane, Andrew D | 9 | 26 | 2 | 7 | 166 | 1/27 | 23.71 |
| Narbey, Sam | 1 | 2 | 0 | 2 | 7 | 2/7 | 3.50 |
| Neep, Jonathan J | 5 | 18 | 1 | 5 | 68 | 1/2 | 13.60 |
| Nisbett, Matthew L | 5 | 11.1 | 0 | 1 | 47 | 1/12 | 47.00 |
| Norton, Max E | 5 | 22 | 2 | 0 | 82 | 0/19 | - |
| O Keeffe, Rory D | 5 | 5 | 1 | 1 | 17 | 1/5 | 17.00 |
| Pope, Harrison J | 3 | 1 | 0 | 2 | 4 | 2/4 | 2.00 |
| Reinke, Benjamin R | 2 | 11 | 3 | 1 | 47 | 1/11 | 47.00 |
| Roberts, Riley K | 8 | 50.2 | 3 | 16 | 247 | 4/93 | 15.44 |
| Robson, Cooper N | 3 | 13 | 0 | 1 | 108 | 1/16 | 108.00 |
| Rodgers, Thomas R | 4 | 16 | 0 | 4 | 111 | 2/9 | 27.75 |
| Rowston, Matthew T | 5 | 21 | 3 | 8 | 104 | 6/30 | 13.00 |
| Royce, Ryan | 8 | 10 | 2 | 0 | 41 | 0/11 | - |
| Scholes, Hayden B | 5 | 21 | 1 | 3 | 81 | 1/9 | 27.00 |
| Schulz, Harrison A | 3 | 1 | 0 | 1 | 17 | 1/17 | 17.00 |
| Siddle, Will R | 3 | 14 | 0 | 2 | 69 | 2/26 | 34.50 |
| Syrett, Mitchell J | 10 | 25 | 4 | 4 | 95 | 2/20 | 23.75 |
| Thomas, Edward G | 3 | 12.4 | 0 | 4 | 76 | 2/13 | 19.00 |
| Tinetti, Tristan C | 5 | 23 | 2 | 2 | 70 | 1/11 | 36.00 |
| Tozer, William E | 5 | 28.2 | 4 | 11 | 76 | 5/18 | 6.91 |
| | | | | | | | |
| Trevaskis, Sidney M | 10 | 12 | 0 | 4 | 60 | 2/12 | 15.00 |
| Tully, Karl T | 5 | 9.2 | 1 2 | 9 | 49 | 1/4 | 12.25 |
| Van Gorp, Eden K | 10 | 34.5 | 3 | - | 123 | 5/22 | 13.67 |
| Watt, Roman S | 4 | 38 | 3 | 6 | 142 | 6/25 | 23.67 |
| Wex, Thomas C | 4 | 39 | 5 | 6 | 141 | 4/45 | 23.50 |
| Wheeley, Matthew E | 4 | 1 | 0 | 0 | 10 | 0/10 | - |

UNDER 15 BATTING & FIELDING (7 teams / 85 players)

| UN | DER 15 I | SALLIN | | | ING (7 | teams / 85 j | players) | I | |
|-----------------------|----------|---------|-------------|---------------|--------|--------------|----------|-----------|-------------|
| Player | Matches | Innings | Not Outs | Best Score | Runs | Average | Catches | Stumpings | Run Outs |
| Ackermann, Mitchell C | 5 | 4 | 1 | 4 | 5 | 1.67 | 1 | 0 | 1 |
| Anderson, Kingston R | 4 | 5 | 1 | 14 | 26 | 6.50 | 4 | 1 | 0 |
| Anderson, Patrick J | 4 | 5 | 1 | 15 | 25 | 6.25 | 0 | 0 | 1 |
| Arthur, Thomas J | 4 | 5 | 0 | 17 | 37 | 7.40 | 4 | 0 | 0 |
| Baker, Hugo D | 4 | 2 | 1 | 4 | 4 | 4.00 | 2 | 0 | 0 |
| Beikoff, Jax B | 4 | 5 | 0 | 40 | 62 | 12.40 | 1 | 0 | 1 |
| Bellamy, Lachie L | 5 | 5 | 2 | 6 | 9 | 3.00 | 1 | 0 | 0 |
| Bennett, Timothy E | 4 | 1 | 1 | 32 | 32 | - | 0 | 0 | 0 |
| Bhutada, Hardik U | 4 | 5 | 2 | 48 | 58 | 19.33 | 1 | 0 | 0 |
| Blaszczyk, Benjamin M | 4 | 4 | 0 | 18 | 31 | 7.75 | 1 | 0 | 0 |
| Blaszczyk, Thomas J | 3 | 1 | 0 | 1 | 1 | 1.00 | 0 | 0 | 0 |
| Burke, Hugh P | 5 | 6 | 1 | 56 | 208 | 41.60 | 2 | 0 | 0 |
| Carter, Luke R | 3 | 3 | 0 | 9 | 13 | 4.33 | 2 | 0 | 0 |
| Cienfuegos, Alexander | 4 | 2 | 0 | 0 | 0 | 0.00 | 3 | 0 | 0 |
| Clark, Angus A | 4 | 4 | 0 | 46 | 74 | 18.50 | 0 | 0 | 0 |
| Cook, Angus R | 4 | 4 | 0 | 2 | 2 | 0.50 | 1 | 0 | 0 |
| Craven, Jacob M | 3 | 4 | 1 | 24 | 43 | 14.33 | 1 | 0 | 0 |
| Crook, Henry P | 4 | 5 | 1 | 9 | 25 | 6.25 | 1 | 0 | 0 |
| Cross, Ethan J | 1 | 1 | 1 | 35 | 35 | - | 0 | 0 | 0 |
| Dahiya, Yuvraj | 4 | 5 | 1 | 37 | 75 | 18.75 | 2 | 0 | 1 |
| Dauber, Oliver H | 5 | 6 | 3 | 58 | 245 | 81.67 | 5 | 0 | 1 |
| de Jager, Joshua N | 1 | 1 | 1 | 2 | 2 | - | 0 | 0 | 0 |
| Dore, Michael | 2 | 1 | 0 | 0 | 0 | 0.00 | 0 | 0 | 0 |
| Easter, William J | 4 | 4 | 0 | 24 | 41 | 10.25 | 1 | 0 | 0 |
| Edwards, Joshua S | 4 | 5 | 2 | 12 | 32 | 10.67 | 0 | 0 | 0 |
| Franklin, Harry R | 4 | 4 | 0 | 30 | 71 | 17.75 | 0 | 0 | 0 |
| Gillman, Elliott F | 5 | 6 | 1 | 50 | 113 | 22.60 | 7 | 4 | 1 |
| Hadfield, Tom | 4 | 4 | 0 | 9 | 20 | 5.00 | 0 | 0 | 0 |
| Harris, Oliver J | 4 | 5 | 0 | 32 | 76 | 15.20 | 1 | 0 | 0 |
| Hayes, Oliver T | 4 | 4 | 0 | 16 | 48 | 12.00 | 1 | 0 | 0 |
| Hazzard, Sebastian | 4 | 5 | 1 | 40 | 77 | 19.25 | 1 | 0 | 1 |
| Heenan, Francis S | 4 | 5 | 2 | 49 | 77 | 25.67 | 0 | 0 | 0 |
| Hopes, Patrick J | 4 | 3 | 1 | 2.1 | 2 | 1.00 | 0 | 0 | 0 |
| Horton, Edward P | 5 | 5 | 1 | 19 | 28 | 7.00 | 1 | 0 | 1 |
| Hughes, Casey J | 5 | 4 | 1 | 23 | 34 | 11.33 | 0 | 0 | 1 |
| Kershaw, Edward H | 5 | 1 | 0 | 12 | 12 | 12.00 | 1 | 0 | 0 |
| Lake, Cooper C | 5 | 6 | 4 | 23 | 51 | 25.50 | 1 | 0 | 0 |
| Lambley, William J | 4 | 5 | 1 | 37 | 54 | 13.50 | 2 | 0 | 0 |
| Lovell, Preston J | 4 | 4 | 1 | 80 | 217 | 72.33 | 2 | 0 | 0 |
| Malton, Kian L | 4 | 2 | 1 | 24 | 26 | 26.00 | 0 | 0 | 0 |
| McCabe, Lucas M | 4 | 4 | 1 | 17 | 20 | 6.67 | 3 | 0 | 0 |
| McDade, William S | 4 | 3 | 0 | 0 | 0 | 0.00 | 3 | 0 | 0 |
| McNeill, Angus D | 4 | 5 | 1 | 52 | 89 | 22.25 | 2 | 0 | 0 |
| McPhee, Cameron J | 4 | 3 | 2 | 43 | 81 | 81.00 | 1 | 0 | 0 |
| Mead, Benjamin M | 4 | 3 | 0 | 26 | 50 | 16.67 | 2 | 0 | 0 |
| Mellick, Oliver B | 5 | 3 | 0 | 15 | 19 | 6.33 | 0 | 0 | 0 |
| Mercer, Jack H | 5 | 6 | 2 | 104 | 253 | 63.25 | 7 | 0 | 0 |
| Millott, Sam M | 4 | 3 | 2 | 17 | 24 | 24.00 | 2 | 0 | 0 |
| Morris, Leo J | 4 | 4 | 3 | 9 | 10 | 10.00 | 1 | 0 | 1 |
| Munday, Harvey F | 5 | 3 | 2 | 9 | 13 | 13.00 | 0 | 0 | 0 |
| Murphy, Joseph D | 4 | 5 | 0 | 54 | 95 | 19.00 | 3 | 0 | 0 |
| Narbey, Sam | 5 | 4 | 0 | 38 | 55 | 13.75 | 3 | 0 | 1 |
| Neilson, Will | 4 | 5 | 1 | 3 | 6 | 1.50 | 3 | 0 | 1 |
| Petersen, Matthew J | 5 | 4 | 1 | 10 | 10 | 3.33 | 3 | 0 | 0 |
| Polich, Braidyn C | 4 | 3 | 1 | 22 | 43 | 21.50 | 3 | 0 | 0 |
| Pope, Joshua J | 4 | 5 | 1 | 43 | 96 | 24.00 | 1 | 0 | 1 |
| Pratt, Jordan D | 4 | 3 | 0 | 5 | 9 | 3.00 | 1 | 0 | 0 |
| Quinell, Ryan H | 3 | 4 | 2 | 14 | 28 | 14.00 | 0 | 0 | 0 |
| Rothwell, Benjamin M | 5 | 5 | 4 | 50 | 90 | 90.00 | 6 | 1 | 3 |
| Scott, Dominic L | 5 | 6 | 1 | 37 | 106 | 21.20 | 1 | 0 | 0 |

UNDER 15 BATTING & FIELDING (7 teams / 85 players)

| Player | Matches | Innings | Not Outs | Best Score | Runs | Average | Catches | Stumpings | Run Outs |
|----------------------------|---------|---------|-------------|---------------|------|---------|---------|-----------|-------------|
| Serisier, Charlotte A | 1 | 1 | 1 | 0 | 0 | - | 0 | 0 | 0 |
| Siganto, Jed W | 5 | 6 | 2 | 52 | 108 | 27.00 | 2 | 0 | 0 |
| Sinclair, Ben J | 4 | 5 | 0 | 57 | 95 | 19.00 | 0 | 0 | 0 |
| Smith, Colby T | 5 | 5 | 0 | 10 | 10 | 2.00 | 2 | 0 | 1 |
| Spence, Alexander L | 4 | 5 | 1 | 81 | 149 | 37.25 | 0 | 0 | 0 |
| Tallon, Archer I | 4 | 5 | 1 | 53 | 86 | 21.50 | 3 | 0 | 0 |
| Telford, Luke C | 4 | 4 | 0 | 27 | 55 | 13.75 | 1 | 0 | 1 |
| Timblo, Armaan G | 3 | 3 | 1 | 61 | 71 | 35.50 | 3 | 0 | 0 |
| Van der Westhuizen, Jack | 4 | 5 | 0 | 38 | 76 | 15.20 | 5 | 0 | 1 |
| Van der Westhuizen, Thomas | 4 | 4 | 1 | 27 | 39 | 13.00 | 0 | 0 | 0 |
| Watson, Jack E | 4 | 2 | 1 | 103 | 143 | 143.00 | 1 | 0 | 0 |
| Wessling, Fletcher E | 4 | 5 | 1 | 30 | 45 | 11.25 | 0 | 0 | 0 |
| Worthley, James N | 5 | 6 | 4 | 52 | 124 | 62.00 | 0 | 0 | 0 |
| Yannarakis, Matthew J | 4 | 5 | 3 | 50 | 91 | 45.50 | 0 | 0 | 0 |
| Banks, Lincoln M | 10 | 8 | 2 | 13 | 26 | 4.33 | 3 | 0 | 0 |
| Duncan, Luke P | 9 | 9 | 1 | 19 | 64 | 8.00 | 1 | 0 | 1 |
| Jackson, Ethan C | 10 | 10 | 2 | 29 | 66 | 8.25 | 2 | 0 | 1 |
| Jones, Ryan A | 10 | 12 | 3 | 50 | 211 | 23.44 | 5 | 0 | 2 |
| Kershaw, Gilbert I | 10 | 9 | 2 | 36 | 109 | 15.57 | 5 | 0 | 0 |
| Lewis, William F | 7 | 5 | 1 | 12 | 23 | 5.75 | 1 | 0 | 1 |
| Roberts, Darren B | 9 | 10 | 2 | 85 | 192 | 24.00 | 6 | 0 | 0 |
| Salmon, Oliver G | 10 | 11 | 1 | 50 | 182 | 18.20 | 5 | 0 | 1 |
| Standfield, Archie M | 10 | 8 | 3 | 21 | 93 | 18.60 | 3 | 0 | 0 |
| Taylor, Adam P | 10 | 11 | 3 | 39 | 138 | 17.25 | 5 | 0 | 1 |
| Todman, Hugh G | 10 | 10 | 1 | 25 | 74 | 8.22 | 6 | 1 | 2 |

UNDER 15 BOWLING (7 teams / 81 bowlers)

| Player | Matches | Overs | Maidens | Wickets | Runs | Best | Average |
|-----------------------|---------|-------|---------|---------|------|------|---------|
| Ackermann, Mitchell C | 5 | 15 | 0 | 7 | 52 | 3/22 | 7.43 |
| Anderson, Patrick J | 4 | 17 | 2 | 0 | 78 | 0/9 | - |
| Arthur, Thomas J | 4 | 19 | 4 | 5 | 66 | 2/7 | 13.20 |
| Baker, Hugo D | 4 | 21 | 0 | 3 | 124 | 2/31 | 41.33 |
| Banks, Lincoln M | 10 | 28.5 | 1 | 5 | 164 | 3/26 | 32.80 |
| Beikoff, Jax B | 4 | 15.3 | 1 | 3 | 133 | 2/19 | 44.33 |
| Bellamy, Lachie L | 5 | 21 | 1 | 5 | 100 | 2/6 | 20.00 |
| Bennett, Timothy E | 4 | 7 | 0 | 3 | 23 | 3/11 | 7.67 |
| Bhutada, Hardik U | 4 | 7 | 0 | 0 | 39 | 0/6 | - |
| Blaszczyk, Benjamin M | 4 | 19.4 | 2 | 1 | 70 | 1/15 | 70.00 |
| Blaszczyk, Thomas J | 3 | 0.3 | 0 | 0 | 3 | 0/3 | - |
| Burke, Hugh P | 5 | 30.2 | 7 | 3 | 100 | 1/7 | 33.33 |
| Carter, Luke R | 3 | 13 | 4 | 1 | 23 | 1/6 | 23.00 |
| Cienfuegos, Alexander | 4 | 12 | 1 | 1 | 63 | 1/18 | 63.00 |
| Clark, Angus A | 4 | 16 | 1 | 1 | 61 | 1/9 | 61.00 |
| Cook, Angus R | 4 | 25 | 2 | 5 | 101 | 2/6 | 20.20 |
| Craven, Jacob M | 3 | 17 | 0 | 1 | 92 | 1/17 | 92.00 |
| Crook, Henry P | 4 | 11 | 0 | 3 | 53 | 1/8 | 17.67 |
| Cross, Ethan J | 1 | 3 | 0 | 1 | 9 | 1/9 | 9.00 |
| Dahiya, Yuvraj | 4 | 31 | 2 | 7 | 89 | 4/25 | 12.71 |
| Dauber, Oliver H | 5 | 20 | 3 | 4 | 69 | 3/16 | 17.25 |
| de Jager, Joshua N | 1 | 3 | 0 | 0 | 10 | 0/10 | - |
| Duncan, Luke P | 9 | 43 | 14 | 7 | 112 | 2/9 | 16.00 |
| Easter, William J | 4 | 23.5 | 5 | 5 | 49 | 2/8 | 9.80 |
| Edwards, Joshua S | 4 | 8 | 0 | 1 | 68 | 1/9 | 68.00 |
| Franklin, Harry R | 4 | 11 | 0 | 1 | 48 | 1/14 | 48.00 |
| Gillman, Elliott F | 5 | 10.1 | 3 | 1 | 12 | 1/0 | 12.00 |

UNDER 15 BOWLING (continued) (7 teams / 81 bowlers)

| UNDER 15 BOWLING (continued) (7 teams / 81 bowlers) | | | | | | | | | | | | |
|---|---------|-------|---------|---------|------|------|---------|--|--|--|--|--|
| Player | Matches | Overs | Maidens | Wickets | Runs | Best | Average | | | | | |
| Hadfield, Tom | 4 | 23.1 | 4 | 5 | 120 | 3/14 | 24.00 | | | | | |
| Harris, Oliver J | 4 | 4 | 0 | 2 | 25 | 2/25 | 12.50 | | | | | |
| Hayes, Oliver T | 4 | 14 | 3 | 6 | 50 | 2/8 | 8.33 | | | | | |
| Hazzard, Sebastian | 4 | 11 | 0 | 1 | 76 | 1/64 | 76.00 | | | | | |
| Heenan, Francis S | 4 | 11.3 | 1 | 5 | 48 | 2/8 | 9.60 | | | | | |
| Hopes, Patrick J | 4 | 10 | 0 | 2 | 45 | 1/12 | 22.50 | | | | | |
| Horton, Edward P | 5 | 4 | 1 | 0 | 18 | 0/0 | - | | | | | |
| Hughes, Casey J | 5 | 7 | 0 | 4 | 32 | 2/11 | 8.00 | | | | | |
| Ianna, Thomas C | 1 | 3 | 0 | 0 | 29 | 0/29 | - | | | | | |
| Jackson, Ethan C | 10 | 37.2 | 6 | 7 | 216 | 2/20 | 30.86 | | | | | |
| Jones, Ryan A | 10 | 38.4 | 3 | 9 | 204 | 2/12 | 22.67 | | | | | |
| Kershaw, Edward H | 5 | 19 | 1 | 4 | 90 | 2/17 | 22.50 | | | | | |
| Kershaw, Gilbert I | 10 | 58 | 10 | 13 | 209 | 2/9 | 16.08 | | | | | |
| Lake, Cooper C | 5 | 23 | 0 | 2 | 149 | 1/15 | 74.50 | | | | | |
| Lambley, William J | 4 | 19.1 | 2 | 5 | 104 | 3/38 | 20.80 | | | | | |
| Lewis, William F | 7 | 28 | 3 | 1 | 107 | 1/13 | 107.00 | | | | | |
| Lovell, Preston J | 4 | 22 | 5 | 7 | 61 | 3/11 | 8.71 | | | | | |
| Malton, Kian L | 4 | 8 | 0 | 3 | 50 | 2/27 | 16.67 | | | | | |
| McCabe, Lucas M | 4 | 11 | 0 | 4 | 77 | 2/14 | 19.25 | | | | | |
| McDade, William S | 4 | 8 | 1 | 2 | 42 | 2/17 | 21.00 | | | | | |
| McNeill, Angus D | 4 | 21.3 | 5 | 9 | 40 | 5/7 | 4.44 | | | | | |
| McPhee, Cameron J | 4 | 14 | 0 | 0 | 39 | 0/9 | _ | | | | | |
| Mead, Benjamin M | 4 | 21 | 0 | 3 | 128 | 1/31 | 42.67 | | | | | |
| Mellick, Oliver B | 5 | 19 | 5 | 2 | 54 | 1/2 | 27.00 | | | | | |
| Mercer, Andy B | 2 | 10.2 | 4 | 3 | 20 | 3/10 | 6.67 | | | | | |
| Mercer, Jack H | 5 | 18.1 | 1 | 5 | 65 | 2/3 | 13.00 | | | | | |
| Millott, Sam M | 4 | 20 | 3 | 3 | 81 | 1/0 | 27.00 | | | | | |
| Morris, Leo J | 4 | 11 | 0 | 1 | 66 | 1/22 | 66.00 | | | | | |
| Munday, Harvey F | 5 | 34.4 | 4 | 10 | 96 | 3/6 | 9.60 | | | | | |
| Murphy, Joseph D | 4 | 16.1 | 0 | 1 | 81 | 1/15 | 81.00 | | | | | |
| Neilson, Will | 4 | 21 | 2 | 1 | 122 | 1/48 | 122.00 | | | | | |
| Petersen, Matthew J | 5 | 19.2 | 7 | 2 | 59 | 1/17 | 29.50 | | | | | |
| Polich, Braidyn C | 4 | 19.5 | 3 | 4 | 48 | 2/16 | 12.00 | | | | | |
| Pope, Joshua J | 4 | 9 | 0 | 1 | 63 | 1/8 | 63.00 | | | | | |
| Roberts, Darren B | 9 | 39.2 | 2 | 13 | 257 | 3/22 | 19.77 | | | | | |
| Rothwell, Benjamin M | 5 | 3 | 1 | 1 | 12 | 1/12 | 12.00 | | | | | |
| Salmon, Oliver G | 10 | 22.1 | 2 | 6 | 114 | 2/4 | 19.00 | | | | | |
| Scott, Dominic L | 5 | 13.5 | 2 | 2 | 34 | 2/1 | 17.00 | | | | | |
| Serisier, Charlotte A | 1 | 1.3 | 0 | 0 | 13 | 0/13 | _ | | | | | |
| Siganto, Jed W | 5 | 8 | 1 | 1 | 42 | 1/16 | 42.00 | | | | | |
| Sinclair, Ben J | 4 | 5 | 0 | 0 | 38 | 0/17 | _ | | | | | |
| Smith, Colby T | 5 | 24 | 1 | 4 | 121 | 3/16 | 30.25 | | | | | |
| Spence, Alexander L | 4 | 15 | 0 | 3 | 43 | 2/15 | 14.33 | | | | | |
| Standfield, Archie M | 10 | 32 | 0 | 1 | 185 | 1/29 | 185.00 | | | | | |
| Tallon, Archer I | 4 | 18 | 2 | 3 | 84 | 2/26 | 28.00 | | | | | |
| Taylor, Adam P | 10 | 4 | 0 | 0 | 46 | 0/10 | - | | | | | |
| Telford, Luke C | 4 | 18.2 | 1 | 4 | 70 | 2/30 | 17.50 | | | | | |
| Timblo, Armaan G | 3 | 11 | 2 | 5 | 37 | 4/9 | 7.40 | | | | | |
| Todman, Hugh G | 10 | 16 | 1 | 5 | 87 | 3/72 | 17.40 | | | | | |
| Van der Westhuizen, Jack | 8 | 22 | 0 | 3 | 115 | 2/33 | 38.33 | | | | | |
| Watson, Jack E | 4 | 8 | 1 | 2 | 20 | 2/20 | 10.00 | | | | | |
| Wessling, Fletcher E | 4 | 21.1 | 2 | 4 | 92 | 2/31 | 23.00 | | | | | |
| | | | | | | | + | | | | | |
| Worthley, James N | 5 | 3.4 | 0 | 1 | 16 | 1/3 | 16.00 | | | | | |

UNDER 14 BATTING & FIELDING (9 teams / 121 players)

| UNDER 14 BATTING & FIELDING (9 teams / 121 players) Player Matches Innings Not Best Runs Average Catches Stumpings Run | | | | | | | | | | | | | |
|---|---------------|---------|------|------------|----------|----------------|---------|-----------|------|--|--|--|--|
| Player | Matches | Innings | Outs | Score | Runs | Average | Catches | Stumpings | Outs | | | | |
| Aldridge, Owen J | 5 | 5 | 0 | 21 | 34 | 6.80 | 1 | 0 | 0 | | | | |
| Alvarez, Matthew R | 1 | 1 | 0 | 0 | 0 | 0.00 | 0 | 0 | 0 | | | | |
| Anderson, Patrick J | 4 | 4 | 1 | 20.1 | 46 | 15.33 | 3 | 0 | 3 | | | | |
| Arthur, Thomas J | 4 | 3 | 1 | 63.1 | 107 | 53.50 | 5 | 0 | 2 | | | | |
| Balasuiriya, Anoop V | 5 | 6 | 2 | 13.1 | 40 | 10.00 | 3 | 0 | 0 | | | | |
| Banvill, Callum M | 8 | 7 | 1 | 23 | 45 | 7.50 | 3 | 0 | 0 | | | | |
| Banvill, Sam A | 1 | 1 | 1 | 2.1 | 2 | - | 0 | 0 | 0 | | | | |
| Barnard, Leo P | 5 | 4 | 1 | 18 | 34 | 11.33 | 2 | 0 | 0 | | | | |
| Bartzis, Elias L Basha, Balthazar A | 10 5 | 10 | 2 | 126 | 170 | 21.25 | 5 | 0 | 2 | | | | |
| , | 3 | 4 | 0 | 36 22.1 | 87 55 | 21.75 18.33 | | 0 | 1 | | | | |
| Bates, Sidney L Bird, Ethan J | 4 | 6 | 1 | 20.1 | 55 | 11.00 | 3 | 0 | 0 | | | | |
| Brumby, Jack W | 5 | 5 | 1 | 24 | 44 | 11.00 | 0 | 0 | 0 | | | | |
| Butler, James R | 8 | 6 | 0 | 9 | 9 | 1.50 | 0 | 0 | 2 | | | | |
| Campbell, Toby D | 4 | 4 | 0 | 17 | 45 | 11.25 | 2 | 0 | 1 | | | | |
| Caristo, Thomas O | 1 | 1 | 0 | 0 | 0 | 0.00 | 0 | 0 | 1 | | | | |
| Carlson, Fletcher | 5 | 4 | 1 | 34.1 | 70 | 23.33 | 1 | 0 | 0 | | | | |
| Cavanagh, Andrew J | 5 | 6 | 2 | 106 | 180 | 45.00 | 0 | 0 | 1 | | | | |
| Clementson, Hugh R | 5 | 5 | 2 | 73.1 | 177 | 59.00 | 4 | 0 | 0 | | | | |
| Coates, William H | 5 | 5 | 1 | 10 | 20 | 5.00 | 0 | 0 | 0 | | | | |
| Colen, Harry B | 7 | 7 | 1 | 31 | 43 | 7.17 | 6 | 0 | 0 | | | | |
| Colen, Joel H | 10 | 11 | 3 | 200 | 362 | 45.25 | 10 | 0 | 1 | | | | |
| Collins, Isaac M | 5 | 4 | 2 | 8.1 | 13 | 6.50 | 0 | 0 | 0 | | | | |
| Cross, Ethan J | 9 | 10 | 1 | 156 | 222 | 24.67 | 2 | 0 | 3 | | | | |
| Dale, Chelsea L | 5 | 6 | 0 | 48 | 59 | 9.83 | 0 | 0 | 1 | | | | |
| Danckert, Rome G | 3 | 3 | 1 | 10.1 | 19 | 9.50 | 0 | 0 | 0 | | | | |
| Day, Ezra J | 9 | 9 | 0 | 61 | 108 | 12.00 | 3 | 0 | 0 | | | | |
| de Jager, Joshua N | 5 | 5 | 2 | 60 | 143 | 47.67 | 0 | 0 | 0 | | | | |
| Dearling, Jude C | 5 | 5 | 2 | 21.1 | 40 | 13.33 | 1 | 0 | 0 | | | | |
| Devine, Hugh J | 4 | 5 | 1 | 30.1 | 33 | 8.25 | 0 | 0 | 0 | | | | |
| Dixon, Jack L | 3 | 4 | 0 | 4 | 7 | 1.75 | 2 | 0 | 0 | | | | |
| Donohue, Ophelia J | 10 | 12 | 5 | 35 | 58 | 8.29 | 2 | 0 | 1 | | | | |
| Doolan, Toby P | 5 | 4 | 2 | 12.1 | 22 | 11.00 | 3 | 0 | 0 | | | | |
| Driessen, Edward D | 5 | 6 | 0 | 9 | 25 | 4.17 | 1 | 0 | 0 | | | | |
| Duncan, Jack S | 4 | 4 | 0 | 7 | 19 | 4.75 | 0 | 0 | 0 | | | | |
| Edye, Max A | 4 | 6 | 3 | 12 | 40 | 13.33 | 2 | 0 | 0 | | | | |
| Ferguson, Luke J | 5 | 4 | 0 | 10 | 22 | 5.50 | 0 | 0 | 1 | | | | |
| Frazier, Harper J | 5 | 5 | 1 | 8 | 23 | 5.75 | 4 | 0 | 1 | | | | |
| Garg, Shubh | 5 | 4 | 0 | 12.1 | 18 11 | 9.00 | 2 | 0 | 0 | | | | |
| Grayson, Loye T Guest, Blake D | | 2 | | 9 | | 2.75 20.00 | | | | | | | |
| Harrison, Jayden A | <u>3</u> 5 | 4 | 1 | 12.1 | 20 13 | 4.33 | 0 | 0 | 0 | | | | |
| Heather, Cooper A | 2 | 3 | 0 | 48 | 94 | 31.33 | 1 | 0 | 0 | | | | |
| Heather, Harry S | 1 | 1 | 0 | 0 | 0 | 0.00 | 0 | 0 | 0 | | | | |
| Heenan, Francis S | 5 | 4 | 0 | 18 | 40 | 10.00 | 6 | 1 | 1 | | | | |
| Heenan, Vincent G | 5 | 4 | 1 | 2.1 | 3 | 1.00 | 1 | 0 | 1 | | | | |
| Hockey, Elliott A | 10 | 10 | 2 | 99 | 196 | 24.50 | 6 | 0 | 3 | | | | |
| Hoe, Lilly G | 4 | 3 | 0 | 4 | 4 | 1.33 | 4 | 0 | 0 | | | | |
| Hooper, George P | 1 | 1 | 0 | 1 | 1 | 1.00 | 0 | 0 | 0 | | | | |
| Ianna, Thomas C | 10 | 11 | 6 | 58 | 92 | 18.40 | 9 | 2 | 1 | | | | |
| Johnson, Samuel L | 5 | 3 | 1 | 8 | 8 | 4.00 | 1 | 0 | 0 | | | | |
| Keeney, Yuvraj | 1 | 1 | 0 | 3 | 3 | 3.00 | 0 | 0 | 0 | | | | |
| Kelley, Samuel J | 5 | 4 | 2 | 8.1 | 14 | 7.00 | 1 | 0 | 0 | | | | |
| Kershaw, Edward H | 1 | 1 | 1 | 1.1 | 1 | - | 0 | 0 | 1 | | | | |
| Kerton, Connor J | 10 | 11 | 5 | 106 | 200 | 33.33 | 7 | 0 | 4 | | | | |
| King, Grace E | 10 | 10 | 2 | 49 | 70 | 8.75 | 5 | 0 | 4 | | | | |
| Laing, Madison E | 10 | 10 | 5 | 54 | 83 | 16.60 | 5 | 0 | 0 | | | | |
| Lambley, William J | 1 | 1 | 0 | 0 | 0 | 0.00 | 0 | 0 | 0 | | | | |
| Liberatore, Hugo S | 5 | 6 | 1 | 9 | 26 | 5.20 | 0 | 0 | 0 | | | | |
| Lovell, Preston J | 4 | 3 | 1 | 107.1 | 176 | 88.00 | 3 | 0 | 0 | | | | |
| Lynn, Thomas M | 1 | 1 | 1 | 1.1 | 1 | - | 0 | 0 | 0 | | | | |
| Mackay, Hamish N | 5 | 5 | 1 | 20.1 | 47 | 11.75 | 3 | 0 | 0 | | | | |
| Marlow, Archie J | 9 | 8 | 0 | 13 | 13 | 1.63 | 4 | 0 | 0 | | | | |
| McCormack, Toby J | 5 | 4 | 0 | 24 | 46 | 11.50 | 3 | 0 | 0 | | | | |
| McGovern, Aodhan T | 4 | 4 | 1 | 12.1 | 19 | 6.33 | 4 | 0 | 0 | | | | |
| McKenzie, Lachlan T | 5 | 5 | 1 | 39 | 106 | 26.50 | 3 | 0 | 0 | | | | |
| McLennan, William A | 5 | 5 | 2 | 11.1 | 30 | 10.00 | 1 | 0 | 0 | | | | |

UNDER 14 BATTING & FIELDING (continued) (9 teams / 121 players)

| UNDER 1 | 4 DAIII | NG & F | | | mumu | eu) (9 tean | ns / 121 pia | yers) | ъ |
|-------------------------|---------|---------|-------------|---------------|------|-------------|--------------|-----------|-------------|
| Player | Matches | Innings | Not Outs | Best Score | Runs | Average | Catches | Stumpings | Run Outs |
| Mercer, Andy B | 5 | 5 | 1 | 33.1 | 112 | 28.00 | 1 | 0 | 0 |
| Messer, Abigail K | 10 | 10 | 0 | 15 | 28 | 2.80 | 2 | 0 | 0 |
| Milasas, James | 5 | 5 | 0 | 23 | 43 | 8.60 | 3 | 0 | 0 |
| Millott, Tara M | 9 | 10 | 2 | 42 | 72 | 9.00 | 2 | 0 | 1 |
| Murdoch, Matthew C | 4 | 2 | 1 | 40.1 | 58 | 58.00 | 1 | 0 | 3 |
| Nanda, Sachin S | 5 | 4 | 0 | 3 | 5 | 1.25 | 1 | 0 | 1 |
| Nisbett, Lachlan R | 5 | 4 | 0 | 18 | 61 | 15.25 | 1 | 0 | 0 |
| Noon, Adam J | 9 | 9 | 4 | 85 | 118 | 23.60 | 9 | 1 | 0 |
| O'Leary, Cormac D | 1 | 1 | 0 | 2 | 2 | 2.00 | 0 | 0 | 1 |
| O'Neill, Jay C | 10 | 8 | 3 | 73 | 73 | 14.60 | 0 | 0 | 0 |
| O'Reilly, Aiden | 4 | 5 | 1 | 28.1 | 80 | 20.00 | 0 | 0 | 0 |
| O'Ryan, Zachary C | 4 | 4 | 0 | 23 | 42 | 10.50 | 1 | 0 | 0 |
| Page, Henry E | 5 | 6 | 2 | 46.1 | 80 | 20.00 | 1 | 0 | 0 |
| Pandey, Anshuman | 5 | 4 | 0 | 6 | 10 | 2.50 | 0 | 0 | 0 |
| Paranavithana, Sakith N | 5 | 6 | 2 | 28.1 | 63 | 15.75 | 3 | 0 | 0 |
| Pigott, Leo W | 5 | 4 | 0 | 3 | 7 | 1.75 | 1 | 0 | 0 |
| Pope, Hayley J | 10 | 9 | 2 | 10 | 12 | 1.73 | 4 | 0 | |
| 1 | | | | | | 47.00 | | | 1 |
| Rollason, Tom E | 5 | 5 | 3 | 33.1 | 94 | | 4 | 1 | 4 |
| Ryan, Rishi P | - | 6 | 1 | 64 | 70 | 14.00 | 1 | 0 | 0 |
| Schimke, Aidan P | 2 | 1 | 1 | 5.1 | 5 | - | 2 | 0 | 0 |
| Serisier, Charlotte A | 10 | 11 | 3 | 58 | 80 | 10.00 | 5 | 0 | 0 |
| Shah, Devam A | 3 | 2 | 1 | 10.1 | 10 | 10.00 | 0 | 0 | 0 |
| Shah, Vrish A | 9 | 9 | 5 | 171 | 273 | 68.25 | 3 | 0 | 0 |
| Shay, Angus W | 4 | 4 | 1 | 32.1 | 83 | 27.67 | 5 | 0 | 1 |
| Sneesby, Alex J | 4 | 4 | 0 | 30 | 44 | 11.00 | 2 | 0 | 0 |
| Spence, Mitchell W | 5 | 5 | 1 | 38 | 73 | 18.25 | 3 | 0 | 0 |
| Sriskandarajah, Noah | 3 | 3 | 1 | 34.1 | 61 | 30.50 | 0 | 0 | 0 |
| Stafford, Hugo S | 5 | 6 | 2 | 31 | 50 | 12.50 | 1 | 0 | 0 |
| Swanepoel, Emma | 9 | 9 | 3 | 30 | 47 | 7.83 | 4 | 0 | 1 |
| Szumowski, Lachlan P | 5 | 5 | 3 | 53.1 | 110 | 55.00 | 2 | 0 | 0 |
| Tallon, Archer I | 7 | 6 | 3 | 236 | 344 | 114.67 | 2 | 0 | 5 |
| Taylor, Curtis D | 4 | 6 | 1 | 20 | 44 | 8.80 | 1 | 0 | 0 |
| Thaker, Om D | 5 | 5 | 1 | 8.1 | 32 | 8.00 | 2 | 0 | 0 |
| Thirgood, Benjamin L | 4 | 5 | 1 | 17.1 | 26 | 6.50 | 2 | 0 | 0 |
| Tinetti, Alyssa L | 10 | 10 | 1 | 41 | 75 | 8.33 | 5 | 0 | 0 |
| Tsiros, Massimo A | 5 | 4 | 0 | 6 | 7 | 1.75 | 0 | 0 | 0 |
| Vickery, Harry J | 5 | 5 | 2 | 32 | 103 | 34.33 | 6 | 0 | 2 |
| Wadhwani, Aadya M | 5 | 5 | 2 | 87.1 | 198 | 66.00 | 1 | 0 | 0 |
| Wadhwani, Aamay M | 5 | 5 | 3 | 60.1 | 164 | 82.00 | 0 | 0 | 0 |
| Walker, Luke F | 5 | 3 | 0 | 19 | 19 | 6.33 | 0 | 0 | 0 |
| Walker, Nicholas A | 5 | 6 | 1 | 14.1 | 38 | 7.60 | 2 | 0 | 0 |
| Wallis, Nathaniel P | 4 | 2 | 2 | 14.1 | 19 | - | 3 | 0 | 0 |
| Walsh, Lachlan A | 5 | 2 | 1 | 8 | 8 | 8.00 | 0 | 0 | 0 |
| Ware, Nathan O | 4 | 3 | 1 | 4 | 6 | 3.00 | 2 | 0 | 0 |
| Watson, Joshua L | 10 | 9 | 4 | 87 | 146 | 29.20 | 5 | 0 | 0 |
| Weibgen, Harry L | 5 | 5 | 3 | 51.1 | 122 | 61.00 | 5 | 0 | 0 |
| Whitham, Blake J | 5 | 5 | 1 | 14.1 | 29 | 7.25 | 0 | 0 | 0 |
| Whitham, Dominic M | 2 | 2 | 1 | 8.1 | 9 | 9.00 | 1 | 0 | 0 |
| Whitta, Aiden I | 5 | 6 | 2 | 43 | 119 | 29.75 | 3 | 0 | 1 |
| Whittaker, Frederick | 5 | 5 | 1 | 30.1 | 69 | 17.25 | 0 | 0 | 1 |
| Wood, Samuel I | 5 | 5 | 0 | 9 | 21 | 4.20 | 1 | 0 | 0 |
| | 5 | | | | | | | _ | |
| Woolley, Max W | | 5 | 1 | 55.1 | 94 | 23.50 | 2 | 0 | 1 |
| Wright, Lucas C | 8 | 10 | 4 | 78 | 121 | 20.17 | 4 | 0 | 1 |
| Zantiotis, Harry J | 5 | 4 | 3 | 23.1 | 40 | 40.00 | 3 | 0 | 0 |

UNDER 14 BOWLING (9 teams / 120 bowlers)

| Player Aldridge, Owen J Anderson, Patrick J Arthur, Thomas J | Matches 5 4 | Overs 9 | Maidens 1 | Wickets 0 | Runs 40 | Best 0/2 | Average |
|--|-------------------|------------|--------------|--------------|------------|-------------|---------|
| Anderson, Patrick J Arthur, Thomas J | | 9 | 1 | 0 | 40 | 0/2 | |
| Arthur, Thomas J | 4 | | |) | 40 | 0/3 | - |
| | | 20.5 | 10 | 10 | 36 | 3/1 | 3.60 |
| D-1ining A 37 | 4 | 20 | 10 | 8 | 28 | 4/10 | 3.50 |
| Balasuiriya, Anoop V | 5 | 27.5 | 7 | 5 | 70 | 3/2 | 14.00 |
| Banvill, Callum M | 8 | 36.3 | 4 | 5 | 145 | 1/6 | 29.00 |
| Banvill, Sam A | 1 | 2 | 0 | 0 | 14 | 0/14 | - |
| Barnard, Leo P | 5 | 9.5 | 2 | 3 | 29 | 1/3 | 9.67 |
| - | | | | | | | |
| Bartzis, Elias L | 10 | 38 | 4 | 10 | 151 | 2/7 | 15.10 |
| Basha, Balthazar A | 5 | 19 | 4 | 4 | 75 | 2/6 | 18.75 |
| Bates, Sidney L | 3 | 14 | 3 | 1 | 51 | 1/34 | 51.00 |
| Bird, Ethan J | 4 | 20 | 1 | 3 | 112 | 1/24 | 37.33 |
| Brumby, Jack W | 5 | 29 | 6 | 6 | 55 | 3/18 | 9.17 |
| Butler, James R | 8 | 26 | 1 | 3 | 95 | 1/10 | 31.67 |
| Campbell, Toby D | 4 | 16 | 3 | 1 | 52 | 1/3 | 52.00 |
| Caristo, Thomas O | 1 | 2 | 0 | 0 | 14 | 0/14 | _ |
| Carlson, Fletcher | 5 | 22 | 0 | 4 | 95 | 2/26 | 23.75 |
| | 5 | 27 | 3 | 4 | 120 | 3/36 | |
| Cavanagh, Andrew J | | | | | | | 30.00 |
| Clementson, Hugh R | 5 | 19 | 2 | 3 | 68 | 1/5 | 22.67 |
| Coates, William H | 5 | 20 | 1 | 2 | 84 | 1/9 | 42.00 |
| Colen, Harry B | 7 | 30 | 2 | 4 | 124 | 1/10 | 31.00 |
| Colen, Joel H | 10 | 30.2 | 5 | 6 | 104 | 2/9 | 17.33 |
| Collins, Isaac M | 5 | 9 | 0 | 3 | 53 | 2/33 | 17.67 |
| Cross, Ethan J | 9 | 45 | 8 | 12 | 141 | 5/9 | 11.75 |
| Dale, Chelsea L | 5 | 26 | 5 | 9 | 85 | 3/13 | 9.44 |
| Danckert, Rome G | 3 | 11 | 0 | 1 | 73 | 1/27 | 73.00 |
| Day, Ezra J | 9 | 40 | 6 | 8 | 202 | 3/16 | 25.25 |
| | | | | 5 | | | |
| de Jager, Joshua N | 5 | 14 | 3 | | 64 | 3/44 | 12.80 |
| Dearling, Jude C | 5 | 23 | 1 | 6 | 99 | 2/15 | 16.50 |
| Devine, Hugh J | 4 | 12 | 2 | 0 | 37 | 0/5 | - |
| Dixon, Jack L | 3 | 10 | 0 | 1 | 74 | 1/33 | 74.00 |
| Donohue, Ophelia J | 10 | 18 | 2 | 3 | 107 | 2/9 | 35.67 |
| Doolan, Toby P | 5 | 19 | 5 | 2 | 60 | 1/9 | 30.00 |
| Driessen, Edward D | 5 | 17 | 1 | 3 | 60 | 1/9 | 20.00 |
| Duncan, Jack S | 4 | 16 | 0 | 4 | 79 | 2/5 | 19.75 |
| Edye, Max A | 4 | 10 | 0 | 1 | 48 | 1/21 | 48.00 |
| Ferguson, Luke J | 5 | 15 | 1 | 2 | 55 | 2/17 | 27.50 |
| Frazier, Harper J | 5 | 15 | 0 | 1 | 77 | 1/8 | |
| | | | 2 | | | | 77.00 |
| Garg, Shubh | 5 | 16 | | 1 | 82 | 1/9 | 82.00 |
| Grayson, Loye T | 5 | 15 | 0 | 1 | 75 | 1/6 | 75.00 |
| Guest, Blake D | 3 | 12 | 1 | 2 | 91 | 1/29 | 45.50 |
| Harrison, Jayden A | 5 | 21 | 2 | 4 | 64 | 3/15 | 16.00 |
| Heather, Cooper A | 2 | 3 | 0 | 1 | 23 | 1/4 | 23.00 |
| Heather, Harry S | 1 | 3 | 0 | 1 | 9 | 1/9 | 9.00 |
| Heenan, Francis S | 5 | 17 | 1 | 7 | 49 | 3/6 | 7.00 |
| Heenan, Vincent G | 5 | 16 | 2 | 0 | 64 | 0/1 | - |
| Hockey, Elliott A | 10 | 51 | 10 | 4 | 125 | 1/5 | 31.25 |
| Hoe, Lilly G | 4 | 12 | 0 | 2 | 57 | 1/2 | 28.50 |
| | 1 | | | | | | |
| Hooper, George P | | 1 | 0 | 1 | 3 | 1/3 | 3.00 |
| Ianna, Thomas C | 10 | 28.1 | 2 | 3 | 151 | 1/12 | 50.33 |
| Johnson, Samuel L | 5 | 5 | 0 | 1 | 24 | 1/5 | 24.00 |
| Kelley, Samuel J | 5 | 18 | 2 | 4 | 54 | 2/10 | 13.50 |
| Kershaw, Edward H | 1 | 2 | 0 | 0 | 23 | 0/23 | - |
| Kerton, Connor J | 10 | 40.5 | 8 | 11 | 134 | 2/11 | 12.18 |
| King, Grace E | 10 | 9 | 0 | 0 | 56 | 0/3 | - |
| Laing, Madison E | 10 | 29 | 3 | 6 | 116 | 3/14 | 19.33 |
| Lambley, William J | 10 | 2 | 0 | 1 | 10 | 1/10 | 10.00 |
| Liberatore, Hugo S | 5 | 16 | 2 | | 97 | | |
| | | | | 1 | | 1/24 | 97.00 |
| Lovell, Preston J | 4 | 13.5 | 5 | 5 | 37 | 3/19 | 7.40 |
| Mackay, Hamish N | 5 | 22.2 | 6 | 5 | 45 | 1/1 | 9.00 |
| Marlow, Archie J | 9 | 41 | 3 | 8 | 186 | 3/8 | 23.25 |
| Mastenbroek, Isaac C | 1 | 2 | 0 | 1 | 9 | 1/9 | 9.00 |
| McCormack, Toby J | 5 | 22 | 3 | 2 | 56 | 1/7 | 28.00 |
| McGovern, Aodhan T | 4 | 23.2 | 1 | 4 | 102 | 2/12 | 25.50 |
| McKenzie, Lachlan T | 5 | 20.1 | 0 | 4 | 121 | 2/27 | 30.25 |
| McLennan, William A | 5 | 10 | 0 | 1 | 56 | 1/12 | 56.00 |
| | 5 | 22.5 | 2 | 6 | 54 | 2/5 | 9.00 |
| Mercer, Andy B | | | | | | | |
| Messer, Abigail K | 10 | 50.5 | 8 | 14 | 148 | 3/5 | 10.57 |
| Milasas, James | 5 | 19 | 0 | 2 | 83 | 1/9 | 41.50 |
| Millott, Tara M | 9 | 35.4 | 6 | 10 | 130 | 3/10 | 13.00 |

UNDER 14 BOWLING (continued) (9 teams / 120 bowlers)

| UNDER | R 14 BOWL | ING (co | ontinued) | | 120 bowle | rs) | |
|-------------------------|-----------|----------|-----------|---------|-----------|------|---------|
| Player | Matches | Overs | Maidens | Wickets | Runs | Best | Average |
| Murdoch, Matthew C | 4 | 9 | 1 | 0 | 27 | 0/5 | - |
| Murphy, Adam D | 1 | 3 | 1 | 1 | 6 | 1/6 | 6.00 |
| Nanda, Sachin S | 5 | 13 | 1 | 2 | 110 | 1/7 | 55.00 |
| Nisbett, Lachlan R | 5 | 18 | 1 | 1 | 90 | 1/11 | 90.00 |
| Noon, Adam J | 9 | 21 | 1 | 2 | 89 | 1/8 | 44.50 |
| O'Leary, Cormac D | 1 | 3 | 0 | 0 | 5 | 0/5 | - |
| O'Neill, Jay C | 5 | 16.1 | 2 | 2 | 71 | 1/11 | 35.50 |
| O'Reilly, Aiden | 4 | 12.2 | 2 | 2 | 64 | 1/16 | 32.00 |
| O'Ryan, Zachary C | 4 | 12.1 | 1 | 3 | 52 | 2/29 | 17.33 |
| Page, Henry E | 5 | 22 | 4 | 2 | 46 | 1/6 | 23.00 |
| Pandey, Anshuman | 5 | 7 | 0 | 0 | 52 | 0/6 | - |
| Paranavithana, Sakith N | 5 | 15 | 0 | 2 | 92 | 1/9 | 46.00 |
| Pigott, Leo W | 5 | 22 | 1 | 6 | 108 | 2/24 | 18.00 |
| Pope, Hayley J | 10 | 28.3 | 0 | 5 | 212 | 2/6 | 42.40 |
| Rollason, Tom E | 5 | 3.5 | 1 | 2 | 3 | 1/0 | 1.50 |
| Ryan, Rishi P | 9 | 30.4 | 5 | 4 | 102 | 1/10 | 25.50 |
| Schimke, Aidan P | 2 | 8 | 0 | 2 | 20 | 1/5 | 10.00 |
| Serisier, Charlotte A | 10 | 22 | 0 | 5 | 142 | 3/41 | 28.40 |
| Shah, Devam A | 3 | 5 | 0 | 1 | 16 | 1/9 | 16.00 |
| Shah, Vrish A | 9 | 33 | 3 | 4 | 116 | 3/12 | 29.00 |
| Shay, Angus W | 4 | 14 | 1 | 1 | 60 | 1/7 | 60.00 |
| Sneesby, Alex J | 4 | 15 | 0 | 1 | 111 | 1/23 | 111.00 |
| Spence, Mitchell W | 5 | 16 | 3 | 5 | 55 | 3/2 | 11.00 |
| Sriskandarajah, Noah | 3 | 12.5 | 0 | 3 | 34 | 2/17 | 11.33 |
| Stafford, Hugo S | 5 | 18 | 0 | 5 | 72 | 2/10 | 14.40 |
| Swanepoel, Emma | 9 | 45.4 | 4 | 11 | 173 | 3/20 | 15.73 |
| Szumowski, Lachlan P | 5 | 22 | 4 | 6 | 59 | 2/3 | 9.83 |
| Tallon, Archer I | 7 | 32.1 | 3 | 6 | 91 | 2/12 | 15.17 |
| Taylor, Curtis D | 4 | 17 | 1 | 5 | 83 | 4/21 | 16.60 |
| Thaker, Om D | 5 | 23 | 3 | 5 | 89 | 3/6 | 17.80 |
| Thirgood, Benjamin L | 4 | 14 | 0 | 2 | 107 | 1/36 | 53.50 |
| Tinetti, Alyssa L | 10 | 55 | 9 | 9 | 155 | 3/5 | 17.22 |
| Tsiros, Massimo A | 5 | 14 | 1 | 1 | 64 | 1/7 | 64.00 |
| Vickery, Harry J | 5 | 22 | 10 | 7 | 22 | 3/6 | 3.14 |
| Wadhwani, Aadya M | 5 | 15 | 3 | 1 | 40 | 1/9 | 40.00 |
| • | 5 | 13 | 3 | 3 | 51 | 3/34 | 17.00 |
| Wadhwani, Aamay M | 5 | | 1 | 3 | 72 | | |
| Walker, Luke F | 5 | 16 28 | 4 | 6 | 72 | 1/2 | 24.00 |
| Walker, Nicholas A | 4 | | | | | 5/24 | 12.00 |
| Wallis, Nathaniel P | | 14.4 | 0 | 3 | 95 | 1/15 | 31.67 |
| Walsh, Lachlan A | 5 4 | 13 | 1 | 1 | 83 | 1/2 | 83.00 |
| Ware, Nathan O | | 14 | 2 | 3 | 101 | 2/14 | 33.67 |
| Watson, Joshua L | 10 | 46.2 | 5 | 7 | 132 | 2/12 | 18.86 |
| Weibgen, Harry L | 5 | 21 | 3 | 4 | 60 | 2/20 | 15.00 |
| Whitham, Blake J | 5 | 9 | 0 | 2 | 23 | 2/4 | 11.50 |
| Whitham, Dominic M | 2 | 7 | 1 | 3 | 23 | 2/14 | 7.67 |
| Whitta, Aiden I | 5 | 13 | 1 | 1 | 48 | 1/19 | 48.00 |
| Whittaker, Frederick | 5 | 14 | 1 | 2 | 59 | 1/6 | 29.50 |
| Wood, Samuel I | 5 | 17 | 1 | 3 | 73 | 1/6 | 24.33 |
| Woolley, Max W | 5 | 22 | 5 | 6 | 41 | 3/5 | 6.83 |
| Wright, Lucas C | 8 | 38 | 6 | 8 | 132 | 2/20 | 16.50 |
| Zantiotis, Harry J | 5 | 20 | 3 | 4 | 65 | 2/28 | 16.25 |



Nick Walker after taking 5/24 off 9 overs for U14 Maroon.

UNDER 13 BATTING & FIELDING (12 teams / 134 players)

| UNDER 13 BATTING & FIELDING (12 teams / 134 players) | | | | | | | | | | | |
|--|---------|---------|-------------|---------------|------------|----------------|---------|-----------|-------------|--|--|
| Player | Matches | Innings | Not Outs | Best Score | Runs | Average | Catches | Stumpings | Run Outs | | |
| Adeney, Hugo C | 5 | 6 | 2 | 9 | 17 | 4.25 | 0 | 0 | 1 | | |
| Alvarez, Matthew R | 5 | 4 | 0 | 4 | 7 | 1.75 | 1 | 0 | 1 | | |
| Banks, Lachlan W | 7 | 7 | 1 | 10 | 22 | 3.67 | 0 | 0 | 1 | | |
| Banvill, Sam A | 10 | 10 | 1 | 13 | 44 | 4.89 | 2 | 0 | 1 | | |
| Barry, Conor | 5 | 5 | 1 | 38 | 48 | 12.00 | 2 | 0 | 0 | | |
| Bartlett, Jenson J | 4 | 5 | 2 | 34 | 56 | 18.67 | 1 | 0 | 0 | | |
| Bathgate, Andrew B | 5 | 5 | 3 | 22 | 42 | 21.00 | 0 | 0 | 1 | | |
| Bester, Ethan J | 5 | 6 | 3 | 30 | 103 | 34.33 | 2 | 0 | 1 | | |
| Blacket-Murphy, Connor | 3 | 3 | 2 | 16 | 23 | 23.00 | 2 | 0 | 1 | | |
| Blake, Frederick J | 5 | 4 | 1 | 26 | 48 | 16.00 | 0 | 0 | 0 | | |
| Blakemore, Oliver M | 5 | 6 | 3 | 28 15 | 73 | 24.33 | 2 | 0 | 1 | | |
| Blaszczyk, Thomas J Brands, Finn | 3 | 3 | 1 | 2 | 28 | 14.00 | 1 | 0 | 0 | | |
| Broughton, William M | 4 | 6 | 3 | 39 | 54 | 18.00 | 4 | 0 | 1 | | |
| Brown, Riley T | 6 | 7 | 2 | 31 | 100 | 20.00 | 7 | 0 | 1 | | |
| Bryan, Darcy | 4 | 4 | 1 | 2 | 2 | 0.67 | 4 | 0 | 0 | | |
| Bull, Henry | 3 | 3 | 1 | 1 | 1 | 0.50 | 0 | 0 | 0 | | |
| Cain, Jai A | 5 | 6 | 1 | 11 | 22 | 4.40 | 2 | 0 | 0 | | |
| Caristo, Thomas O | 10 | 10 | 1 | 67 | 111 | 12.33 | 4 | 0 | 0 | | |
| Carroll, Lewis J | 5 | 3 | 1 | 49 | 112 | 56.00 | 7 | 6 | 2 | | |
| Carroll, Marley J | 4 | 4 | 1 | 15 | 33 | 11.00 | 3 | 0 | 0 | | |
| Church, Benjamin J | 10 | 9 | 0 | 12 | 29 | 3.22 | 1 | 0 | 0 | | |
| Clayton, Ned L | 5 | 6 | 2 | 40 | 118 | 29.50 | 2 | 0 | 0 | | |
| Cleary, Harrison J | 5 | 6 | 1 | 23 | 40 | 8.00 | 5 | 0 | 0 | | |
| Clune, Tom C | 4 | 5 | 2 | 29 | 66 | 22.00 | 2 | 0 | 0 | | |
| Collins, Patrick J | 5 | 5 | 0 | 35 | 52 | 10.40 | 2 | 0 | 1 | | |
| Coupland, Joshua N | 9 | 9 | 3 | 34 | 148 | 24.67 | 3 | 0 | 2 | | |
| Coyle, William M | 3 | 2 | 1 | 2 | 2 | 2.00 | 0 | 0 | 0 | | |
| Crook, Henry P | 1 | 1 | 0 | 16 | 16 | 16.00 | 0 | 0 | 0 | | |
| Cuddihy, Curtis J | 5 | 4 | 2 | 52 | 65 | 32.50 | 0 | 0 | 0 | | |
| Dauber, William R | 5 | 6 | 3 | 10 11 | 14 32 | 2.80 10.67 | 0 | 0 | 0 | | |
| de Putron, Guy B Dewar, Rohan D | 7 | 5 | 0 | 9 | 24 | 4.80 | 3 | 0 | 0 | | |
| Donnan, Rhys A | 4 | 4 | 1 | 8 | 25 | 8.33 | 1 | 0 | 2 | | |
| Dyson, Charlie F | 4 | 3 | 1 | 8 | 18 | 9.00 | 0 | 0 | 0 | | |
| Falk, Harrison A | 10 | 9 | 1 | 53 | 160 | 20.00 | 4 | 0 | 1 | | |
| Falk, Patrick D | 1 | 1 | 0 | 0 | 0 | 0.00 | 0 | 0 | 0 | | |
| Fernan, Ben I | 4 | 5 | 2 | 37 | 41 | 13.67 | 0 | 0 | 1 | | |
| Flanagan, Ben P | 5 | 4 | 2 | 42 | 69 | 34.50 | 0 | 0 | 0 | | |
| Foulger, Ashish | 3 | 3 | 2 | 18 | 23 | 23.00 | 3 | 0 | 0 | | |
| Frazier, Darcy M | 3 | 4 | 1 | 18 | 28 | 9.33 | 0 | 0 | 0 | | |
| Fried, Jack W | 4 | 4 | 2 | 34 | 77 | 38.50 | 2 | 0 | 0 | | |
| Gall, Joseph M | 10 | 11 | 4 | 18 | 52 | 7.43 | 3 | 0 | 1 | | |
| Germon, Henry W | 5 | 5 | 5 | 52 | 127 | - | 0 | 0 | 1 | | |
| Gibson, Carter N | 5 | 6 | 1 | 33 | 70 | 14.00 | 0 | 0 | 0 | | |
| Gordon, Alexander P | 5 | 4 | 1 | 36 | 69 | 23.00 | 2 | 0 | 0 | | |
| Gordon, Lewis J | 4 | 4 | 1 | 35 | 72 | 24.00 | 6 | 0 | 1 | | |
| Grady, Aiden W Guest, Blake D | 5 | 5 7 | 3 | 93 44 | 198 128 | 39.60 32.00 | 2 | 0 | 0 | | |
| Guise, Hunter J | 5 | 5 | 3 | 56 | 101 | 50.50 | 1 | 0 | 0 | | |
| Gumley, Henry L | 4 | 5 | 1 | 43 | 51 | 12.75 | 2 | 0 | 2 | | |
| Heather, Cooper A | 5 | 5 | 0 | 94 | 132 | 26.40 | 0 | 0 | 0 | | |
| Heather, Harry S | 2 | 1 | 0 | 2 | 2 | 2.00 | 0 | 0 | 0 | | |
| Heenan, Vincent G | 5 | 6 | 1 | 5 | 15 | 3.00 | 0 | 0 | 0 | | |
| Heron, Sidney E | 6 | 6 | 0 | 11 | 27 | 4.50 | 1 | 0 | 0 | | |
| Hetherington, Angus J | 5 | 4 | 0 | 20 | 55 | 13.75 | 1 | 0 | 1 | | |
| Holt, Daniel T | 5 | 7 | 2 | 16 | 52 | 10.40 | 2 | 0 | 0 | | |
| Hooper, George P | 5 | 6 | 4 | 104 | 227 | 113.50 | 5 | 0 | 1 | | |
| Horgan, Jonah S | 3 | 3 | 1 | 7 | 8 | 4.00 | 0 | 0 | 0 | | |
| Howard, Tarkyn W | 5 | 5 | 3 | 38 | 109 | 54.50 | 1 | 0 | 2 | | |
| Huffels, Alexander N | 4 | 4 | 1 | 27 | 68 | 22.67 | 2 | 0 | 1 | | |
| Hughes, Fergus M | 9 | 11 | 5 | 28 | 95 | 15.83 | 3 | 0 | 1 | | |
| Huth, Harry | 5 | 7 | 3 | 30 | 93 | 23.25 | 2 | 0 | 1 | | |
| Isaac, Charlie R | 4 | 5 | 0 | 17 | 24 | 4.80 | 2 | 0 | 0 | | |
| Johansen, Adam S | 5 | 5 | 3 | 74 | 202 | 101.00 | 1 | 0 | 2 | | |
| Johnson, Eli T | 10 | 10 | 1 | 26 | 107 | 11.89 | 3 | 0 | 2 | | |
| Jordan, Oliver M | 10 | 9 | 0 | 17 | 68 | 7.56 | 4 | 0 | 0 | | |
| Keeney, Yuvraj | 5 | 6 | 2 | 25 | 55 | 13.75 | 2 | 0 | 0 | | |
| Kershaw, Edward H | 5 | 5 | 2 | 22 | 44 | 14.67 | 3 | 0 | 3 | | |

UNDER 13 BATTING & FIELDING (continued) (12 teams / 134 players)

| UNDER 13 BA | UNDER 13 BATTING & FIELDING (continued) (12 teams / 134 players) | | | | | | | | | | | |
|--------------------------------------|--|---------|-------------|---------------|----------|----------------|---------|--|-------------|--|--|--|
| Player | Matches | Innings | Not Outs | Best Score | Runs | Average | Catches | Stumpings | Run Outs | | | |
| Kettle, Andrew A | 4 | 4 | 1 | 29 | 57 | 19.00 | 0 | 0 | 0 | | | |
| Kinnaird, Kane D | 8 | 8 | 1 | 40 | 96 | 13.71 | 3 | 0 | 3 | | | |
| Kodiganti, Siddharth | 5 | 6 | 1 | 26 | 74 | 14.80 | 3 | 0 | 0 | | | |
| Lago, Joshua A | 5 | 6 | 3 | 13 | 36 | 12.00 | 1 | 0 | 1 | | | |
| Lambley, Jack B | 5 | 7 | 2 | 14 | 29 | 5.80 | 0 | 0 | 0 | | | |
| Lamers, Jacob J | 4 | 5 | 1 | 40 | 54 | 13.50 | 2 | 0 | 0 | | | |
| Langler, Archie M | 4 | 5 | 1 | 5 | 11 | 2.75 | 0 | 0 | 2 | | | |
| Laughton, Harvey J | 4 | 5 | 1 | 42 | 99 | 24.75 | 4 | 0 | 0 | | | |
| Law, Felix J | 3 | 2 | 0 | 0 | 0 | 0.00 | 0 | 0 | 0 | | | |
| Levy, Gabriel H | 5 | 4 | 2 | 25 | 51 | 25.50 | 2 | 0 | 1 | | | |
| Lynn, Thomas M | 5 | 5 | 1 | 7 | 14 | 3.50 | 0 | 0 | 1 | | | |
| Macaulay, Hugo T | 5 | 7 | 2 | 32 | 113 | 22.60 | 3 | 0 | 2 | | | |
| Mahoney, Darcy T | 5 | 4 | 0 | 0 | 0 | 0.00 | 0 | 0 | 0 | | | |
| Mauger, William H | 4 | 5 | 2 | 23 | 62 | 20.67 | 0 | 0 | 1 | | | |
| McDowell, Jake E | 5 | 5 | 1 | 64 | 133 | 33.25 | 1 | 0 | 0 | | | |
| McGlennon, Rory M | 5 | 7 | 2 | 16 | 32 | 6.40 | 1 | 0 | 2 | | | |
| McGregor, Miles R | 5 | 5 | 2 | 33 | 77 | 25.67 | 1 | 0 | 0 | | | |
| Mills, Addison J | 5 | 5 | 1 | 11 | 24 | 6.00 | 1 | 0 | 0 | | | |
| Moy Josk V | 5 | 6 | 2 | 33 | 83 70 | 16.60 | 3 | 0 | 0 | | | |
| Moy, Jack X Murphy, Adam D | 10 | 10 | 3 | 31 30 | 88 | 35.00 12.57 | | 0 | 0 | | | |
| Mylne, Toby J | 5 | 5 | 1 | 23 | 65 | 16.25 | 5 | 0 | 0 | | | |
| Ness Wilson, Frankie | 8 | 8 | 3 | 9 | 33 | 6.60 | 1 | 0 | 0 | | | |
| Niazi, Mohid M | 5 | 4 | 0 | 10 | 19 | 4.75 | 0 | 0 | 0 | | | |
| Nixon, Kobe A | 10 | 12 | 1 | 14 | 64 | 5.82 | 2 | 0 | 2 | | | |
| Northcote, Jack P | 4 | 5 | 0 | 2 | 4 | 0.80 | 0 | 0 | 0 | | | |
| O'Leary, Cormac D | 5 | 6 | 1 | 19 | 45 | 9.00 | 1 | 0 | 0 | | | |
| O'Rourke, Connor W | 4 | 4 | 1 | 37 | 59 | 19.67 | 3 | 0 | 0 | | | |
| Peacock, Riley J | 5 | 5 | 2 | 55 | 153 | 51.00 | 3 | 0 | 1 | | | |
| Peters, William J | 5 | 7 | 0 | 14 | 32 | 4.57 | 2 | 0 | 0 | | | |
| Pickett, Harrison C | 5 | 3 | 0 | 11 | 11 | 3.67 | 0 | 0 | 1 | | | |
| Piipari, Mikka J | 5 | 4 | 0 | 7 | 16 | 4.00 | 2 | 0 | 0 | | | |
| Pukk, Connor J | 8 | 8 | 2 | 9 | 28 | 4.67 | 1 | 0 | 0 | | | |
| Roase, Gus P | 5 | 6 | 0 | 5 | 13 | 2.17 | 0 | 0 | 0 | | | |
| Rockett, Will M | 5 | 7 | 1 | 23 | 43 | 7.17 | 1 | 0 | 0 | | | |
| Sakzewski, Remington C | 5 | 7 | 1 | 32 | 73 | 12.17 | 4 | 0 | 1 | | | |
| Schefe, Eli P | 10 | 9 | 1 | 43 | 84 | 10.50 | 5 | 0 | 0 | | | |
| Schimke, Aidan P | 10 | 12 | 3 | 109 | 253 | 28.11 | 14 | 0 | 1 | | | |
| Serisier, Hugo M | 1 | 1 | 0 | 0 | 0 | 0.00 | 0 | 0 | 0 | | | |
| Shah, Devam A | 5 | 5 | 2 | 44 | 97 | 32.33 | 2 | 0 | 2 | | | |
| Shaxson, Thomas A | 5 | 7 | 3 | 14 | 24 | 6.00 | 0 | 0 | 1 | | | |
| Sherritt, Lewis J | 5 | 5 | 2 | 4 | 7 | 2.33 | 3 | 0 | 1 | | | |
| Silec, William M | 5 | 6 | 2 | 20 | 78 | 19.50 | 1 | 0 | 0 | | | |
| Spain, Declan W | 10 | 10 | 3 | 48 | 146 | 20.86 | 5 | 0 | 1 | | | |
| Sriskandarajah, Noah | 5 | 5 | 3 | 75 | 127 | 63.50 | 0 | 0 | 0 | | | |
| Stafford, Jack E | 4 | 3 | 1 | 4 | 6 | 3.00 | 2 | 0 | 1 | | | |
| Stalley, Cameron W | 10 | 9 | 2 | 46 | 107 | 15.29 | 0 | 0 | 1 | | | |
| Steel, Joshua A | 5 | 7 5 | 3 | 16 | 24 47 | 6.00 | 1 | 0 | 0 | | | |
| Taylor, Ethan J Temple, River J | 10 | 9 | 4 | 17 7 | 13 | 11.75 2.60 | 5 | 0 | 2 | | | |
| Thurgood, Stewart R | 5 | 4 | 0 | 12 | 13 | 3.25 | 2 | 0 | 0 | | | |
| Tink, Benjamin I | 5 | 6 | 1 | 10 | 16 | 3.20 | 1 | 0 | 0 | | | |
| Toon, Tom L | 4 | 4 | 3 | 23 | 49 | 49.00 | 1 | 0 | 1 | | | |
| Tune, Darcy S | 10 | 9 | 0 | 8 | 19 | 2.11 | 0 | 0 | 1 | | | |
| van Reede van Oudtshoorn, Frederik P | 5 | 6 | 3 | 54 | 111 | 37.00 | 0 | 0 | 0 | | | |
| van Rooyen, Benjamin S | 5 | 4 | 1 | 21 | 52 | 17.33 | 0 | 0 | 1 | | | |
| Vanderstoep, Oscar | 5 | 7 | 3 | 19 | 56 | 14.00 | 0 | 0 | 0 | | | |
| Vaughan, Frederick T | 5 | 6 | 2 | 52 | 114 | 28.50 | 0 | 0 | 0 | | | |
| Waller, Archie J | 4 | 4 | 2 | 66 | 157 | 78.50 | 1 | 0 | 1 | | | |
| Wallwork, Francis A | 5 | 4 | 3 | 34 | 82 | 82.00 | 1 | 0 | 1 | | | |
| Ward, Elliot D | 5 | 5 | 0 | 11 | 25 | 5.00 | 1 | 0 | 1 | | | |
| Watt, Angus S | 7 | 5 | 1 | 9 | 18 | 4.50 | 5 | 0 | 0 | | | |
| Watts, Timothy L | 5 | 7 | 2 | 19 | 39 | 7.80 | 2 | 0 | 0 | | | |
| | | | | | | | | A Company of the Comp | | | | |
| Wesley, Harry C | 10 | 11 | 2 | 41 | 146 | 16.22 | 9 | 1 | 0 | | | |

UNDER 13 BOWLING (12 teams / 134 players)

| UNDE | K 13 RO | MLING | | / 134 playe | rs) | | |
|------------------------|---------|------------|----------|-------------|------|------|---------|
| Player | Matches | Overs | Maidens | Wickets | Runs | Best | Average |
| Adeney, Hugo C | 5 | 14 | 3 | 1 | 92 | 1/17 | 92.00 |
| Alvarez, Matthew R | 5 | 22 | 0 | 2 | 116 | 1/14 | 58.00 |
| Banks, Lachlan W | 7 | 36 | 1 | 3 | 208 | 1/18 | 69.33 |
| Banvill, Sam A | 10 | 40 | 1 | 8 | 198 | 2/8 | 24.75 |
| Barry, Conor | 5 | 15 | 3 | 1 | 43 | 1/14 | 43.00 |
| Bartlett, Jenson J | 4 | 7 | 2 | 0 | 19 | 0/5 | - |
| Bathgate, Andrew B | 5 | 13 | 2 | 3 | 73 | 1/8 | 24.33 |
| Bester, Ethan J | 5 | 24.3 | 2 | 8 | 85 | 3/10 | 10.63 |
| Blacket-Murphy, Connor | 3 | 10 | 1 | 3 | 25 | 2/16 | 8.33 |
| Blake, Frederick J | 5 | 22 | 0 | 0 | 86 | 0/8 | - |
| Blakemore, Oliver M | 5 | | 1 | 3 | | | |
| * | | 19.4 | | | 115 | 1/6 | 38.33 |
| Blaszczyk, Thomas J | 3 | 11 | 1 | 3 | 41 | 3/13 | 13.67 |
| Brands, Finn | 3 | 14 | 2 | 2 | 54 | 1/3 | 27.00 |
| Broughton, William M | 4 | 14 | 1 | 3 | 34 | 2/11 | 11.33 |
| Brown, Riley T | 6 | 23 | 0 | 3 | 110 | 1/6 | 36.67 |
| Bryan, Darcy | 4 | 28.2 | 1 | 8 | 121 | 3/44 | 15.13 |
| Bull, Henry | 3 | 5.3 | 0 | 0 | 80 | 0/20 | - |
| Cain, Jai A | 5 | 22 | 1 | 5 | 80 | 2/13 | 16.00 |
| Caristo, Thomas O | 10 | 41 | 2 | 8 | 136 | 4/21 | 17.00 |
| Carroll, Marley J | 4 | 14 | 3 | 2 | 44 | 1/6 | 22.00 |
| Church, Benjamin J | 10 | 28 | 1 | 2 | 201 | 1/19 | 100.50 |
| Clayton, Ned L | 5 | 15 | 1 | 4 | 86 | 3/5 | 21.50 |
| Cleary, Harrison J | 5 | 19 | 1 | 1 | 125 | 1/23 | |
| | | | | | | | 125.00 |
| Clune, Tom C | 4 | 1 | 0 | 0 | 4 | 0/4 | - 52.50 |
| Collins, Patrick J | 5 | 22 | 4 | 2 | 105 | 1/9 | 52.50 |
| Coupland, Joshua N | 9 | 25 | 1 | 3 | 107 | 2/2 | 35.67 |
| Coyle, William M | 3 | 8 | 0 | 2 | 56 | 1/23 | 28.00 |
| Crook, Henry P | 1 | 3 | 0 | 1 | 9 | 1/9 | 9.00 |
| Cuddihy, Curtis J | 5 | 11 | 3 | 1 | 44 | 1/1 | 44.00 |
| Dauber, William R | 5 | 14.1 | 2 | 2 | 61 | 1/10 | 30.50 |
| de Putron, Guy B | 5 | 8 | 0 | 2 | 40 | 1/6 | 20.00 |
| Dewar, Rohan D | 7 | 29.5 | 3 | 9 | 133 | 2/9 | 14.78 |
| Donnan, Rhys A | 4 | 16 | 1 | 2 | 77 | 1/11 | 38.50 |
| Dyson, Charlie F | 4 | 24 | 3 | 3 | 75 | 1/10 | 25.00 |
| | 10 | | 1 | 4 | | | |
| Falk, Harrison A | | 30 | | | 113 | 2/15 | 28.25 |
| Falk, Patrick D | 1 | 2 | 1 | 1 | 1 | 1/1 | 1.00 |
| Fernan, Ben I | 4 | 1 | 0 | 1 | 14 | 1/14 | 14.00 |
| Flanagan, Ben P | 5 | 23 | 3 | 7 | 103 | 2/17 | 14.71 |
| Foulger, Ashish | 3 | 13 | 1 | 1 | 36 | 1/12 | 36.00 |
| Frazier, Darcy M | 3 | 11 | 1 | 4 | 72 | 2/16 | 18.00 |
| Fried, Jack W | 4 | 28 | 4 | 7 | 108 | 2/15 | 15.43 |
| Gall, Joseph M | 10 | 37.2 | 1 | 13 | 207 | 3/17 | 15.92 |
| Germon, Henry W | 5 | 20 | 6 | 6 | 57 | 2/17 | 9.50 |
| Gibson, Carter N | 5 | 8 | 1 | 1 | 42 | 1/30 | 42.00 |
| Gordon, Alexander P | 5 | 21.5 | 4 | 7 | 90 | 4/27 | 12.86 |
| Gordon, Lewis J | 4 | 21.2 | 2 | 7 | 65 | 3/19 | 9.29 |
| Grady, Aiden W | 5 | 12 | 2 | 4 | 60 | 2/15 | 15.00 |
| Guest, Blake D | 5 | 15.5 | 2 | 6 | | | |
| • | | | | | 64 | 3/7 | 10.67 |
| Guise, Hunter J | 5 | 13 | 3 | 4 | 40 | 2/7 | 10.00 |
| Gumley, Henry L | 4 | 22.2 | 6 | 6 | 44 | 4/3 | 7.33 |
| Heather, Cooper A | 5 | 28 | 1 | 2 | 129 | 1/26 | 64.50 |
| Heather, Harry S | 2 | 2 | 0 | 0 | 5 | 0/5 | - |
| Heenan, Vincent G | 5 | 19 | 0 | 0 | 89 | 0/1 | - |
| Heron, Sidney E | 2 | 9.2 | 0 | 2 | 51 | 1/11 | 25.50 |
| Hetherington, Angus J | 5 | 19 | 5 | 2 | 51 | 1/2 | 25.50 |
| Holt, Daniel T | 5 | 16 | 1 | 0 | 83 | 0/4 | - |
| Hooper, George P | 5 | 14 | 1 | 4 | 70 | 1/4 | 17.50 |
| Horgan, Jonah S | 3 | 19 | 0 | 3 | 85 | 1/12 | 28.33 |
| Howard, Tarkyn W | 5 | 21 | 4 | 2 | 63 | 1/12 | 31.50 |
| Huffels, Alexander N | 4 | 23 | 3 | 5 | 105 | 2/39 | 21.00 |
| | | | | | | | |
| Hughes, Fergus M | 9 | 28 | 6 | 6 | 67 | 2/1 | 11.17 |
| Huth, Harry | 5 | 17 | 2 | 3 | 92 | 1/1 | 30.67 |
| Isaac, Charlie R | 4 | 9 | 1 | 2 | 45 | 1/4 | 22.50 |
| Johansen, Adam S | 5 | 20 | 7 | 7 | 37 | 4/0 | 5.29 |
| Johnson, Eli T | 10 | 40 | 4 | 6 | 155 | 4/33 | 25.83 |
| Jordan, Oliver M | 10 | 23 | 1 | 5 | 88 | 2/4 | 17.60 |
| Keeney, Yuvraj | 5 | 12.5 | 3 | 2 | 64 | 1/1 | 32.00 |
| Kershaw, Edward H | 5 | 21 | 1 | 3 | 89 | 1/7 | 29.67 |
| Kettle, Andrew A | 4 | 21.1 | 6 | 5 | 74 | 3/18 | 14.80 |
| Kinnaird, Kane D | 8 | 31 | 2 | 4 | 157 | 1/3 | 39.25 |
| ramana, rame D | U | <i>J</i> 1 | <u> </u> | 7 | 131 | 1/3 | 37.43 |

UNDER 13 BOWLING (continued) (12 teams / 134 players)

| UNDER 13 H | | _ ` | | | | | |
|--------------------------------------|---------|------------|---------|---------|-----------|--------------|----------------|
| Player | Matches | Overs | Maidens | Wickets | Runs | Best | Average |
| Kodiganti, Siddharth | 5 | 14.5 | 2 | 4 | 49 | 2/32 | 12.25 |
| Lago, Joshua A | 5 | 10 | 1 | 2 | 50 | 1/6 | 25.00 |
| Lambley, Jack B | 5 | 19.4 | 2 | 5 | 88 | 2/11 | 17.60 |
| Lamers, Jacob J | 4 | 9 | 0 | 1 | 50 | 1/28 | 50.00 |
| Langler, Archie M | 4 | 13 | 0 | 1 | 102 | 1/11 | 102.00 |
| Laughton, Harvey J | 4 | 5 | 0 | 0 | 28 | 0/4 | - |
| Law, Felix J | 3 | 11 | 0 | 1 | 58 | 1/20 | 58.00 |
| Levy, Gabriel H | 5 | 16 | 0 | 2 | 62 | 2/7 | 31.00 |
| Lynn, Thomas M | 5 | 24 | 0 | 0 | 118 | 0/8 | - |
| Macaulay, Hugo T | 5 | 15 | 0 | 6 | 76 | 3/35 | 12.67 |
| Mahoney, Darcy T | 5 | 17 | 0 | 2 | 87 | 2/17 | 43.50 |
| Mauger, William H | 4 | 13 | 1 | 3 | 45 | 1/5 | 15.00 |
| McDowell, Jake E | 5 | 12 | 2 | 3 | 43 | 2/9 | 14.33 |
| McGlennon, Rory M | 5 | 12 | 0 | 3 | 79 | 1/13 | 26.33 |
| McGregor, Miles R | 5 | 22 | 1 | 1 | 99 | 1/36 | 99.00 |
| Mills, Addison J | 5 | 14 | 2 | 0 | 85 | 0/6 | - |
| Moffat, Benjamin M | 5 | 18 | 0 | 0 | 78 | 0/11 | - |
| Moy, Jack X | 5 | 13 | 1 | 3 | 52 | 2/12 | 17.33 |
| Murphy, Adam D | 10 | 50.5 | 6 | 13 | 139 | 2/4 | 10.69 |
| Mylne, Toby J | 5 | 18 | 1 | 4 | 86 | 3/16 | 21.50 |
| Ness Wilson, Frankie | 8 | 25 | 4 | 4 | 115 | 1/8 | 28.75 |
| Niazi, Mohid M | 5 | 18 | 2 | 4 | 95 | 1/16 | 23.75 |
| Nixon, Kobe A | 10 | 51.3 | 6 | 12 | 186 | 3/8 | 15.50 |
| Northcote, Jack P | 4 | 10 | 0 | 1 | 123 | 1/28 | 123.00 |
| O'Leary, Cormac D | 5 | 21 | 7 | 6 | 55 | 4/9 | 9.17 |
| O'Rourke, Connor W | 4 | 10 | 1 | 0 | 40 | 0/1 | - |
| Peacock, Riley J | 5 | 26 | 5 | 4 | 78 | 2/7 | 19.50 |
| Peters, William J | 5 | 15 | 0 | 3 | 138 | 1/16 | 46.00 |
| Pickett, Harrison C | 5 | 10 | 0 | 2 | 77 | 1/17 | 38.50 |
| Piipari, Mikka J | 5 | 11 | 1 | 1 | 55 | 1/9 | 55.00 |
| Pukk, Connor J | 8 | 31 | 3 | 7 | 118 | 3/4 | 16.86 |
| Roase, Gus P | 5 | 20 | 1 | 7 | 85 | 2/9 | 12.14 |
| Rockett, Will M | 5 | 16 | 1 | 4 | 68 | 2/17 | 17.00 |
| Sakzewski, Remington C | 5 | 20 | 0 | 3 | 93 | 1/4 | 31.00 |
| Schefe, Eli P | 10 | 30.2 | 1 | 10 | 129 | 2/9 | 12.90 |
| Schimke, Aidan P | 10 | 35.3 | 3 | 10 | 119 | 4/22 | 11.90 |
| Serisier, Hugo M | 1 | 3 | 0 | 1 | 3 | 1/3 | 3.00 |
| Shah, Devam A | 5 | 28 | 5 | 3 | 61 | 1/1 | 20.33 |
| Shaxson, Thomas A | 5 | 22 | 1 | 7 | 104 | 3/15 | 14.86 |
| Sherritt, Lewis J | 5 | 30 | 1 | 3 | 117 | 2/11 | 39.00 |
| Silec, William M | 5 | 18 | 2 | 2 | 92 | 1/11 | 46.00 |
| Spain, Declan W | 10 | 44 | 6 | 11 | 152 | 3/11 | 13.82 |
| Sriskandarajah, Noah | 5 | 22 | 4 | 8 | 77 | 2/13 | 9.63 |
| Stafford, Jack E | 4 | 17 | 1 | 1 | 107 | 1/9 | 107.00 |
| Stalley, Cameron W | 10 | 31 | 1 | 5 | 190 | 1/3 | 38.00 |
| Steel, Joshua A | 5 | 20.2 | 0 | 2 | 107 | 1/7 | 53.50 |
| Stute, Thomas S | 1 | 5 | 1 | 1 | 13 | 1/13 | 13.00 |
| Taylor, Ethan J | 5 | 16.5 | 1 | 1 | 101 | 1/13 | 101.00 |
| Temple, River J | 10 | 24 | 0 | 2 | 141 | 1/14 | 70.50 |
| Thurgood, Stewart R | 5 | 15 | 0 | 2 | 121 | 1/4 | 60.50 |
| Tink, Benjamin I | 5 | 17 | 1 | 3 | 63 | 1/3 | 21.00 |
| | 4 | | 0 | 0 | | | |
| Toon, Tom L Tune, Darcy S | 10 | 15 | 3 | | 101 | 0/6 | 27.50 |
| van Reede van Oudtshoorn, Frederik P | 5 | 36 12.5 | 2 | 6 3 | 165 87 | 2/13 2/41 | 27.50 29.00 |
| | | | | | | | |
| van Rooyen, Benjamin S | 5 | 10 | 3 | 1 2 | 59 | 1/5 | 59.00 |
| Vanderstoep, Oscar | | 18 | | | 132 | 1/26 | 66.00 |
| Vaughan, Frederick T | 5 | 12 | 1 | 1 | 75 | 1/1 | 75.00 |
| Waller, Archie J | 4 | 22.5 | 1 | 4 | 63 | 2/11 | 15.75 |
| Wallwork, Francis A | 5 | 19 | 2 | 4 | 53 | 3/8 | 13.25 |
| Ward, Elliot D | 5 | 24 | 1 | 2 | 117 | 1/9 | 58.50 |
| Watt, Angus S | 7 | 7 | 1 | 0 | 36 | 0/4 | - |
| Watts, Timothy L | 5 | 18.3 | 0 | 5 | 101 | 2/6 | 20.20 |
| Wesley, Harry C | 10 | 31.3 | 4 | 5 | 151 | 1/1 | 30.20 |
| Williams, Alastair G | 5 | 21 | 1 | 3 | 96 | 1/11 | 32.00 |

UNDER 12 BATTING & FIELDING (15 teams / 153 players)

| Mathon M | UNDER 12 BATTING & FIELDING (15 teams / 153 players) | | | | | | | | | | | |
|--|--|---------|---------|-----|------|------|---------|---------|-----------|-----|--|--|
| Abbout, Discourse S | Player | Matches | Innings | Not | Best | Runs | Average | Catches | Stumpings | Run | | |
| All All All All All All All All All Al | Abbott, Thomas S | 5 | 5 | | 1 | 12 | 8.25 | 2 | 0 | | | |
| Arthur, Jack T | | | | | 1 | | | | - | 1 | | |
| Acongs. Region 12 | Anderson, Nicholas I | 5 | 8 | 109 | 4 | 34 | 27.25 | 0 | 0 | 0 | | |
| Althonos, Edward I | Arthur, Jack T | 12 | | 106 | | 30 | 15.14 | | | | | |
| Baker, Ted | | | | | | | | | | | | |
| Bamberd, Felix J 9 | | | | | | | | | | | | |
| Barnard, Licar 6 | | | | | | | | | | | | |
| Barnett, Charlie A | , | | | | | | | | | | | |
| Batha, Cappinal | | | | | | | | | | | | |
| Bates, Archie S | , | | | | | | | | | | | |
| Bell prisers G Render, Thomas G S S Render, Thomas G S S Render, Thomas G S S S Render, Thomas G S S S S S S S S S S S S S | | | | | | | | | - | | | |
| Bender, Thomas G | | | | | | | | | | | | |
| Bishop, Charlie D | , | | | | | | | | | 0 | | |
| Brands, Jake L | Bender, Thomas G | 5 | 6 | 45 | 1 | 19 | 9.00 | 3 | 0 | 0 | | |
| Brooks, Will R | Bishop, Charlie D | | 6 | 63 | 2 | | 15.75 | | | 0 | | |
| Brown, Lucar 11 | | 13 | 12 | | | | | | | 1 | | |
| Bryce, Edward J | | | | | | | | | | | | |
| Burg, Hygo W | | | | | | | | | - | | | |
| Caesur, Artícus K | • | | | | | | | | | | | |
| Cabill, Jack M | Ç. Ç | | | | | | | | - | | | |
| Carey, Patrick J 8 | | | | | | | | | | | | |
| Cientingoon Nicolas | | | | | | | | | | | | |
| Clark. Cameron J 5 5 8 1 4 2.00 0 0 2 2 2.00 0 0 0 0 0 0 0 0 0 | • | | | | | | | | | | | |
| Coates, Alexander J | | | | | | | | | | | | |
| Cocker, Tom C | | | | | | | | | | | | |
| Colon, Samuel 13 | | | | | | | | | | | | |
| Cox, Hamish K 5 7 24 2 8 4.80 1 0 0 Cox, Jacob N 6 5 94 1 34 23,50 2 0 0 Creighton, William 5 5 60 1 18 15,00 1 0 0 Davies, Donding, Indication 1 1 1 2 0 2 2.00 1 0 0 Davis-Dodd, Oliver M 7 7 82 1 28 13,67 0 0 0 Desilva, Yevin M 5 6 49 2 16 12,25 3 0 0 Dealn, Leo M 7 7 80 1 120 13,33 3 0 1 Doolan, Jack F 5 6 6 61 11 18 12,00 0 0 1 Parencia, Jack E 5 6 64 7 1 80 | , | | | | | | | | | | | |
| Creighton, William | | 5 | 7 | 24 | 2 | | 4.80 | 1 | 0 | 0 | | |
| Davies, Miliam J | Cox, Jacob N | 6 | 5 | 94 | 1 | 34 | 23.50 | 2 | 0 | 0 | | |
| Davise, William J | Creighton, William | 5 | 5 | | 1 | 18 | 15.00 | 1 | 0 | 0 | | |
| Davis-Dodd, Oliver M | | 13 | 12 | 355 | | | | 6 | - | | | |
| De Silva, Yevin M | | | | | | | | | - | | | |
| Deane, Hugo N | | | | | | | | | - | | | |
| Donoluc, Jack F | , | | | | | | | | - | | | |
| Doolan, Leo M | | | | | | | | | - | | | |
| Drewe, Alex J | | | | | | | | | - | | | |
| Easter, Jack E | | | | | | | | | - | | | |
| Easter, Patrick J | | | | | | | | | | | | |
| Elphinston, Morgan | | | | | | | | | - | | | |
| Elphinston, Oliver K | | | | | | | | | | | | |
| Farred, Mustafa | 1 , 5 | | | | | | | | - | | | |
| Fleming, Harry N | • | | | | | | | 1 | 0 | | | |
| Fuller, Caleb J 3 4 24 2 8 12.00 0 0 Ganim, Oliver P 6 6 6 40 2 20 10.00 2 0 0 Garrett, Benjamin J 13 12 64 2 14 6.40 5 0 1 Gonetilleke, Dulane T 8 7 35 3 14 8.75 0 0 0 Gorham, Max C 8 8 8 327 5 62 109.00 4 0 0 Gray, Digby K 5 6 103 4 28 51.50 3 0 1 Gray, Digby K 5 6 103 4 28 51.50 3 0 1 Gray, Digby K 5 6 103 4 28 51.50 3 0 1 1 Gray, Digby K 5 6 103 4 28 51.50 | Farrugia, Charlie J | 8 | 8 | | 2 | 29 | 16.50 | 1 | 0 | 2 | | |
| Ganim, Oliver P 6 6 40 2 20 10.00 2 0 0 Garrett, Benjamin J 13 12 64 2 14 6.40 5 0 1 Goonetilleke, Dulane T 8 8 7 35 3 14 8.75 0 0 0 Gorham, Max C 8 8 8 327 5 62 109.00 4 0 0 Gray, Digby K 5 6 103 4 28 51.50 3 0 1 Griffith, Regan J 15 13 63 4 25 7.00 3 0 1 Groves, Lucas W 7 7 118 2 31 23.60 3 0 2 Haines, Charlie J 6 6 46 1 18 9.20 3 0 1 Hancock, Edward J 7 7 7 27 0 11 | Fleming, Harry N | 7 | 7 | 51 | 1 | 12 | 8.50 | 1 | 0 | 0 | | |
| Garrett, Benjamin J | | | | | | | | | - | | | |
| Goonetilleke, Dulane T 8 7 35 3 14 8.75 0 0 0 Gorham, Max C 8 8 8 327 5 62 109.00 4 0 0 0 Gray, Digby K 5 6 103 4 28 51.50 3 0 1 Griffith, Regan J 115 13 63 4 25 7.00 3 0 1 Groves, Lucas W 7 7 118 2 31 23.60 3 0 1 Haines, Charlie J 6 6 6 46 1 18 9.20 3 0 1 Hamburger, Oscar G 12 12 12 122 0 38 10.17 1 0 1 Hancock, Edward J 7 7 27 0 11 3.86 3 0 2 Harris, Finn R 4 3 3 1 | , | | | - | | | | | - | | | |
| Gorham, Max C 8 8 327 5 62 109.00 4 0 0 Gray, Digby K 5 6 103 4 28 51.50 3 0 1 Griffith, Regan J 15 13 63 4 25 7.00 3 0 1 Groves, Lucas W 7 7 118 2 31 23.60 3 0 2 Haines, Charlie J 6 6 46 1 18 9.20 3 0 1 Hamburger, Oscar G 12 12 122 0 38 10.17 1 0 1 Hancock, Edward J 7 7 27 0 11 3.86 3 0 2 Harris, Finn R 4 3 3 1 3 1.50 0 0 0 Henderson, George T 1 1 1 0 1 1.00 0 0 | | | | | | | | | - | | | |
| Gray, Digby K 5 6 103 4 28 51.50 3 0 1 Griffith, Regan J 15 13 63 4 25 7.00 3 0 1 Groves, Lucas W 7 7 118 2 31 23.60 3 0 2 Haines, Charlie J 6 6 46 1 18 9.20 3 0 1 Hamburger, Oscar G 12 12 122 0 38 10.17 1 0 1 Hancock, Edward J 7 7 27 0 11 3.86 3 0 2 Harris, Finn R 4 3 3 1 3 1.50 0 0 0 Henderson, George T 1 1 1 1 0 1 1.00 0 0 0 0 0 0 0 0 0 0 18 1.00 0 | | | | | | | | | | | | |
| Griffith, Regan J 15 13 63 4 25 7.00 3 0 1 Groves, Lucas W 7 7 118 2 31 23.60 3 0 2 Haines, Charlie J 6 6 46 1 18 9.20 3 0 1 Hamburger, Oscar G 12 13 8 10.17 1 0 1 14 10 1 1 0 1 1.00 | , | | | | | | | | - | | | |
| Groves, Lucas W 7 7 118 2 31 23.60 3 0 2 Haines, Charlie J 6 6 46 1 18 9.20 3 0 1 Hamburger, Oscar G 12 12 122 0 38 10.17 1 0 1 Hancock, Edward J 7 7 27 0 11 3.86 3 0 2 Harris, Finn R 4 3 3 1 3 1.50 0 0 0 Henderson, George T 1 1 1 0 1 1.00 0 0 0 Hillier, Lucas E 8 8 134 5 29 44.67 0 0 4 Hopes, Edward M 15 14 198 2 75 16.50 2 0 0 James, Lucas W 4 6 102 2 32 25.50 3 0 | | | | | | | | | | | | |
| Haines, Charlie J | , 2 | | | | | | | | | | | |
| Hamburger, Oscar G | | | | | | | | | | 1 | | |
| Hancock, Edward J | | | | | | | | | - | 1 | | |
| Harris, Finn R 4 3 3 1 3 1.50 0 0 0 Henderson, George T 1 1 1 1 0 1 1.00 0 0 0 Hillier, Lucas E 8 8 8 134 5 29 44.67 0 0 4 Hopes, Edward M 15 14 198 2 75 16.50 2 0 0 Hutchinson, William P 5 7 119 4 38 39.67 2 0 2 James, Lucas W 4 6 102 2 32 25.50 3 0 1 Jenkinson, Vaughn R 8 8 8 95 2 35 15.83 1 0 0 0 Jeremijenko, Ethan S 6 6 150 5 60 150.00 4 0 0 0 Jones, Hannah 1 1 13 | | | | | | | | | | | | |
| Henderson, George T | | | | | | | | | - | | | |
| Hillier, Lucas E 8 8 134 5 29 44.67 0 0 4 Hopes, Edward M 15 14 198 2 75 16.50 2 0 0 Hutchinson, William P 5 7 119 4 38 39.67 2 0 2 James, Lucas W 4 6 102 2 32 25.50 3 0 1 Jenkinson, Vaughn R 8 8 8 95 2 35 15.83 1 0 0 Jeremijenko, Ethan S 6 6 6 150 5 60 150.00 4 0 0 Jones, Hannah 1 1 13 1 13 - 0 0 0 Keir, Luke D 5 8 92 6 24 46.00 0 0 2 Laughton, Fraser R 2 3 14 2 8 14.00 </td <td></td> <td></td> <td></td> <td>1</td> <td>0</td> <td>1</td> <td></td> <td></td> <td></td> <td></td> | | | | 1 | 0 | 1 | | | | | | |
| Hutchinson, William P 5 7 119 4 38 39.67 2 0 2 James, Lucas W 4 6 102 2 32 25.50 3 0 1 Jenkinson, Vaughn R 8 8 8 95 2 35 15.83 1 0 0 Jeremijenko, Ethan S 6 6 6 150 5 60 150.00 4 0 0 0 Jones, Hannah 1 1 13 1 13 - 0 | | | | | | | 44.67 | | | | | |
| James, Lucas W 4 6 102 2 32 25.50 3 0 1 Jenkinson, Vaughn R 8 8 95 2 35 15.83 1 0 0 Jeremijenko, Ethan S 6 6 150 5 60 150.00 4 0 0 Jones, Hannah 1 1 13 1 13 - 0 0 0 0 Keir, Luke D 5 8 92 6 24 46.00 0 0 0 2 Laughton, Fraser R 2 3 14 2 8 14.00 0 0 0 0 Lee-Archer, Rory P 13 13 240 3 81 24.00 7 0 1 Lemcke, Joshua P 8 8 110 2 22 18.33 7 0 0 Mac Phaidin, Cathal T 14 13 89 3 25 </td <td>* '</td> <td></td> <td></td> <td></td> <td></td> <td>75</td> <td></td> <td></td> <td>-</td> <td></td> | * ' | | | | | 75 | | | - | | | |
| Jenkinson, Vaughn R 8 8 95 2 35 15.83 1 0 0 Jeremijenko, Ethan S 6 6 6 150 5 60 150.00 4 0 0 Jones, Hannah 1 1 13 1 13 - 0 0 0 0 Keir, Luke D 5 8 92 6 24 46.00 0 0 0 2 Laughton, Fraser R 2 3 14 2 8 14.00 0 0 0 0 Lee-Archer, Rory P 13 13 240 3 81 24.00 7 0 1 Lemcke, Joshua P 8 8 110 2 22 18.33 7 0 0 Mac Phaidin, Cathal T 14 13 89 3 25 8.90 9 0 1 Macaulay, Harry A 5 6 106 1< | | | | | | | | | | | | |
| Jeremijenko, Ethan S 6 6 150 5 60 150.00 4 0 0 Jones, Hannah 1 1 13 1 13 - 0 0 0 Keir, Luke D 5 8 92 6 24 46.00 0 0 2 Laughton, Fraser R 2 3 14 2 8 14.00 0 0 0 0 Lee-Archer, Rory P 13 13 240 3 81 24.00 7 0 1 Lemcke, Joshua P 8 8 110 2 22 18.33 7 0 0 Mac Phaidin, Cathal T 14 13 89 3 25 8.90 9 0 1 Macaulay, Harry A 5 6 106 1 33 21.20 4 0 2 Machalia, Canal T 14 13 160 5 43 20.00 | | | | | | | | | - | | | |
| Jones, Hannah 1 1 13 1 13 - 0 0 0 Keir, Luke D 5 8 92 6 24 46.00 0 0 2 Laughton, Fraser R 2 3 14 2 8 14.00 0 0 0 Lee-Archer, Rory P 13 13 240 3 81 24.00 7 0 1 Lemcke, Joshua P 8 8 110 2 22 18.33 7 0 0 Mac Phaidin, Cathal T 14 13 89 3 25 8.90 9 0 1 Macaulay, Harry A 5 6 106 1 33 21.20 4 0 2 MacDonald, Tanner R 14 13 160 5 43 20.00 4 0 1 Mackenzie, Donald C 6 5 148 4 43 148.00 1 | | | | | | | | | | | | |
| Keir, Luke D 5 8 92 6 24 46.00 0 0 2 Laughton, Fraser R 2 3 14 2 8 14.00 0 0 0 Lee-Archer, Rory P 13 13 240 3 81 24.00 7 0 1 Lemcke, Joshua P 8 8 110 2 22 18.33 7 0 0 Mac Phaidin, Cathal T 14 13 89 3 25 8.90 9 0 1 Macaulay, Harry A 5 6 106 1 33 21.20 4 0 2 MacDonald, Tanner R 14 13 160 5 43 20.00 4 0 1 Mackenzie, Donald C 6 5 148 4 43 148.00 1 0 0 | | | | | | | | | - | | | |
| Laughton, Fraser R 2 3 14 2 8 14.00 0 0 0 Lee-Archer, Rory P 13 13 240 3 81 24.00 7 0 1 Lemcke, Joshua P 8 8 110 2 22 18.33 7 0 0 Mac Phaidin, Cathal T 14 13 89 3 25 8.90 9 0 1 Macaulay, Harry A 5 6 106 1 33 21.20 4 0 2 MacDonald, Tanner R 14 13 160 5 43 20.00 4 0 1 Mackenzie, Donald C 6 5 148 4 43 148.00 1 0 0 | | | | | | | | | | | | |
| Lee-Archer, Rory P 13 13 240 3 81 24.00 7 0 1 Lemcke, Joshua P 8 8 110 2 22 18.33 7 0 0 Mac Phaidin, Cathal T 14 13 89 3 25 8.90 9 0 1 Macaulay, Harry A 5 6 106 1 33 21.20 4 0 2 MacDonald, Tanner R 14 13 160 5 43 20.00 4 0 1 Mackenzie, Donald C 6 5 148 4 43 148.00 1 0 0 | | | | | | | | | - | | | |
| Lemcke, Joshua P 8 8 110 2 22 18.33 7 0 0 Mac Phaidin, Cathal T 14 13 89 3 25 8.90 9 0 1 Macaulay, Harry A 5 6 106 1 33 21.20 4 0 2 MacDonald, Tanner R 14 13 160 5 43 20.00 4 0 1 Mackenzie, Donald C 6 5 148 4 43 148.00 1 0 0 | | | | | | | | | | | | |
| Mac Phaidin, Cathal T 14 13 89 3 25 8.90 9 0 1 Macaulay, Harry A 5 6 106 1 33 21.20 4 0 2 MacDonald, Tanner R 14 13 160 5 43 20.00 4 0 1 Mackenzie, Donald C 6 5 148 4 43 148.00 1 0 0 | | | | | | | | | | | | |
| Macaulay, Harry A 5 6 106 1 33 21.20 4 0 2 MacDonald, Tanner R 14 13 160 5 43 20.00 4 0 1 Mackenzie, Donald C 6 5 148 4 43 148.00 1 0 0 | | | | | | | | | | | | |
| MacDonald, Tanner R 14 13 160 5 43 20.00 4 0 1 Mackenzie, Donald C 6 5 148 4 43 148.00 1 0 0 | | | | | | | | - | | | | |
| Mackenzie, Donald C 6 5 148 4 43 148.00 1 0 0 | | | | | | | | | | | | |
| | | | | | | | | | | | | |
| | Maddox, Fletcher R | 5 | 6 | 73 | 3 | 36 | 24.33 | 0 | 0 | 0 | | |

UNDER 12 BATTING & FIELDING (continued) (15 teams / 153 players)

| Payor Marian Marian Marian Court Section Marian Court Court | UNDER 12 BATTING & FIELDING (continued) (15 teams / 153 players) | | | | | | | | | | | | |
|--|--|---------|---------|-----|---|------|---------------|---------|-----------|------|--|--|--|
| Malough, Operar C | Player | Matches | Innings | | | Runs | Average | Catches | Stumpings | Outs | | | |
| Marsche, Avael C | Malouf, Oscar C | 6 | 6 | | | 3 | 1.17 | 1 | 0 | | | | |
| Martin, Andrew D | Marlow, Angus W | | | | | | | | | | | | |
| Martin, James C | | | | | | | | | | | | | |
| Massengham, Alice 1 | | | | | | | | - | | | | | |
| Masterbroxic, Isane C | | | | | | | | | | | | | |
| Mayor, Heab 10 | | | | - | | | | | | | | | |
| McCallum, Alby B 8 | | | | | | | | | | | | | |
| McCallum, Alby R | | | | | | | | | | | | | |
| McCreyn, Fillott G | | 8 | 7 | 61 | | 15 | | 2 | 0 | 1 | | | |
| McLean, John McLe | | | | | | 56 | 56.50 | 4 | | | | | |
| McLeanna, Jack | | | | | | | | | | | | | |
| McLeman_Jack | | | | | | | | | | | | | |
| Mellifon, Sameal B | • | | | | | | | | | | | | |
| Meter, Licas P | , | | | | | | | | | | | | |
| Miles Ara B | | | | | | | | | | | | | |
| Mirthipatt, Surya Ritwik | , | | | | | | | | | | | | |
| Mulnoland, Timothy C | | 8 | 10 | 18 | 3 | 6 | 2.57 | 0 | 0 | 0 | | | |
| Murphy, Dylan F | Mulcahy, Callum L | - | 11 | 313 | 4 | 65 | 44.71 | 2 | 0 | 0 | | | |
| Morray Flym G | | | | | | | | | | | | | |
| Nadin, Oliver B 5 5 50 2 15 16.67 3 0 0 Nachey, Joe M 7 7 7 82 2 24 16.40 0 0 0 Nichokon, Isaac 8 8 8 156 4 60 39.00 6 0 0 0 Nichokon, Isaac 7 7 7 48 1 16 8.00 0 0 0 Palethorpe, Billy D 6 6 6 73 1 27 14.60 3 0 0 0 Palethorpe, Billy D 6 6 6 51 2 15 12.75 1 0 1 Patel, Manan A 6 6 6 51 2 15 12.75 1 0 1 Petherick, Jacob O 8 110 89 5 40 17.80 4 0 0 0 Petherick, Jacob O 8 110 89 5 40 17.80 4 0 0 0 Petherick, Jacob O 8 8 10 89 5 40 17.80 4 0 0 0 Phillips, Angus R 115 115 85 4 16 7.73 2 0 0 1 Phillips, Angus R 115 115 85 4 16 7.73 2 0 0 0 Prodeep, Panaviyer 5 8 37 6 8 18.50 2 0 0 0 Prodeep, Panaviyer 5 8 37 6 8 18.50 2 0 0 0 Prodeep, Panaviyer 5 8 136 5 44 62.00 0 0 0 0 Prodeep, Panaviyer 5 8 186 5 44 62.00 0 0 0 0 Prodeep, Panaviyer 5 8 8 186 5 44 62.00 0 0 0 0 Prodeep, Panaviyer 5 8 8 186 5 44 62.00 0 0 0 0 Prodeep, Panaviyer 5 8 8 8 44 8 8 8 4 0 1 1 Rodrigues, Rabul M 5 7 126 3 49 31.50 2 0 0 0 Psyan, Quinn P 8 8 8 8 4 8 2 100 3 0 0 1 Ryan, Quinn P 8 8 8 8 4 4 18 2 100 3 0 0 1 Ryan, Rocco D 10 12 16 4 4 38 2 100 3 0 1 0 Ryan, Rocco D 10 12 16 4 4 38 2 100 2 0 0 0 Ryan, Rocco D 10 12 16 4 4 38 2 100 2 0 0 0 0 0 0 0 0 | | - | | | | | | - | | | | | |
| Narbey, Joe M | | | | | | | | | | | | | |
| Nicholoson, Isaace | | | | | | | | - | | | | | |
| Oliver, George A | • | | | | | | | - | | | | | |
| Palethorpe, Billy D | , | - | | | | | | | | | | | |
| Patel, Manan A | | | | | | | | | | | | | |
| Petric, Oliver J | X - V | | | | | | | | | - | | | |
| Philips, Angus R | Petherick, Jacob O | 8 | 10 | | | | | 4 | 0 | 0 | | | |
| Pope, Hamish N | Petrie, Oliver J | 8 | | | 0 | 15 | | 2 | 0 | 1 | | | |
| Pradeep, Pranaviyer | | | | | | | | | | | | | |
| Pye, Harvey | | | | | | | | | | | | | |
| Quinlan, Archie 5 | | | | | | | | | | | | | |
| Read, Luca C | | | | | | | | | | | | | |
| Rodrigues, Rahul M | | | | | | | | | | _ | | | |
| Rose, Tom H | | | | | | | | | | | | | |
| Ryan, Quinn P 8 | | | | | | | | | | | | | |
| Sandroan, Ramtino G | | | | 84 | 4 | 18 | 21.00 | 3 | 0 | 1 | | | |
| Scanlan, Lachlan G 3 5 15 0 6 3.00 1 0 0 | | | | | | | | | | | | | |
| Sefton, Archie R | | | | | | | | | | | | | |
| Serisier, Henry S | , | | | | | | | | | | | | |
| Serisier, Hugo M | | | | | | | | | | | | | |
| Setter, Campbell W | | | | | | | | | | | | | |
| Simon, Isaac E | | | | | | | | | | | | | |
| Skoien, James A | | | | | 1 | | | | - | - | | | |
| Slack, Will F | | | | | | | | | | | | | |
| Small, Hugo S 5 6 58 2 27 14.50 1 0 1 Smith, Harrison J 13 13 341 4 86 37.89 6 2 4 Smith, Jack G 10 12 115 5 20 16.43 8 0 2 Sneddon, Sebastian A 5 6 94 3 25 31.33 2 0 0 0 Swan, Marcus 5 5 5 84 2 33 28.00 2 0 2 Taylor, Jed A 4 6 31 2 16 7.75 0 0 1 Thakre, Parth C 14 14 253 5 49 28.11 1 0 1 Thies, Will F 7 6 98 1 32 19.60 1 0 2 Totter, Austin M 12 12 129 2 23 12.90 | | 8 | 8 | 108 | 4 | 24 | | 1 | 0 | 0 | | | |
| Smith, Harrison J 13 13 341 4 86 37.89 6 2 4 Smith, Jack G 10 12 115 5 20 16.43 8 0 2 Smeddon, Sebastian A 5 6 94 3 25 31.33 2 0 0 Stute, James N 5 7 35 2 13 7.00 0 0 0 Swan, Marcus 5 5 5 84 2 33 28.00 2 0 0 Swan, Marcus 5 5 5 84 2 33 28.00 2 0 2 Taylor, Jed A 4 6 31 2 16 7.75 0 0 1 Taylor, Jed A 4 6 31 2 16 7.75 0 0 1 Taylor, Jed A 4 6 98 1 32 16 0 | Slack, Will F | | 6 | 115 | 3 | 33 | 38.33 | 2 | 0 | 1 | | | |
| Smith, Jack G 10 12 115 5 20 16.43 8 0 2 Sneddon, Sebastian A 5 6 94 3 25 31.33 2 0 0 Stute, James N 5 7 35 2 13 7.00 0 0 0 Swan, Marcus 5 5 5 84 2 33 28.00 2 0 2 Taylor, Jed A 4 6 31 2 16 7.75 0 0 1 Thakre, Parth C 14 14 253 5 49 28.11 1 0 1 Thies, Will F 7 6 98 1 32 19.60 1 0 2 Trotter, Austin M 12 12 129 2 23 12.90 2 0 0 0 Waller, Theo B 9 9 132 3 49 22.00 | | | | | | | | | | | | | |
| Sneddon, Sebastian A 5 6 94 3 25 31.33 2 0 0 Stute, James N 5 7 35 2 13 7.00 0 0 0 Swan, Marcus 5 5 84 2 33 28.00 2 0 2 Taylor, Jed A 4 6 31 2 16 7.75 0 0 1 Thakre, Parth C 14 14 253 5 49 28.11 1 0 1 Thies, Will F 7 6 98 1 32 19.60 1 0 2 Trotter, Austin M 12 12 129 2 23 12.90 2 0 1 Uglow, Felix L 7 9 59 5 15 14.75 0 0 0 Waller, Theo B 9 9 132 3 49 22.00 1 0 <t< td=""><td></td><td></td><td></td><td></td><td></td><td></td><td></td><td></td><td></td><td></td></t<> | | | | | | | | | | | | | |
| Stute, James N 5 7 35 2 13 7.00 0 0 0 Swan, Marcus 5 5 84 2 33 28.00 2 0 2 Taylor, Jed A 4 6 31 2 16 7.75 0 0 1 Thakre, Parth C 14 14 253 5 49 28.11 1 0 1 Thies, Will F 7 6 98 1 32 19.60 1 0 2 Trotter, Austin M 12 12 129 2 23 12.90 2 0 1 Uglow, Felix L 7 9 59 5 15 14.75 0 0 0 Walter, Theo B 9 9 132 3 49 22.00 1 0 0 Watterston, Noah J 8 8 91 1 32 13.00 1 0 | - | | | | | | | | | | | | |
| Swan, Marcus 5 5 84 2 33 28.00 2 0 2 Taylor, Jed A 4 6 31 2 16 7.75 0 0 1 Thakre, Parth C 14 14 253 5 49 28.11 1 0 1 Thies, Will F 7 6 98 1 32 19.60 1 0 2 Trotter, Austin M 12 12 129 2 23 12.90 2 0 1 Uglow, Felix L 7 9 59 5 15 14.75 0 0 0 Waller, Theo B 9 9 132 3 49 22.00 1 0 0 0 Watherston, Noah J 8 8 91 1 32 13.00 1 0 0 1 Watterston, Noah J 8 8 91 1 32 36 <t< td=""><td></td><td></td><td></td><td></td><td></td><td></td><td></td><td></td><td></td><td></td></t<> | | | | | | | | | | | | | |
| Taylor, Jed A 4 6 31 2 16 7.75 0 0 1 Thakre, Parth C 14 14 253 5 49 28.11 1 0 1 Thies, Will F 7 6 98 1 32 19.60 1 0 2 Trotter, Austin M 12 12 129 2 23 12.90 2 0 1 Uglow, Felix L 7 9 59 5 15 14.75 0 0 0 Waller, Theo B 9 9 132 3 49 22.00 1 0 0 Watherston, Noah J 8 8 91 1 32 13.00 1 0 0 Watson, Jacob 7 7 18 0 8 2.57 0 0 0 Whitaker, Dermot J 5 7 128 2 36 25.60 7 0 | | | | | | | | | | | | | |
| Thake, Parth C 14 14 253 5 49 28.11 1 0 1 Thies, Will F 7 6 98 1 32 19.60 1 0 2 Trotter, Austin M 12 12 129 2 23 12.90 2 0 1 Uglow, Felix L 7 9 59 5 15 14.75 0 0 0 Waller, Theo B 9 9 132 3 49 22.00 1 0 0 Watson, Noah J 8 8 91 1 32 13.00 1 0 0 Watson, Jacob 7 7 18 0 8 2.57 0 0 0 0 Whitaker, Dermot J 5 7 128 2 36 25.60 7 0 0 1 White, Ted C 7 6 93 2 34 23.25 | | | | | | | | | | | | | |
| Trotter, Austin M 12 12 129 2 23 12.90 2 0 1 Uglow, Felix L 7 9 59 5 15 14.75 0 0 0 Waller, Theo B 9 9 132 3 49 22.00 1 0 0 Watherston, Noah J 8 8 91 1 32 13.00 1 0 1 Watson, Jacob 7 7 18 0 8 2.57 0 0 0 Whitaker, Dermot J 5 7 128 2 36 25.60 7 0 1 Whith, Ted C 7 6 93 2 34 23.25 2 0 1 Whitham, Blake J 4 3 14 1 8 7.00 0 0 0 0 Wiltham, Dominic M 5 8 208 5 62 69.33 1 | 7 / | | | | | | | | | 1 | | | |
| Uglow, Felix L 7 9 59 5 15 14.75 0 0 0 Waller, Theo B 9 9 132 3 49 22.00 1 0 0 Watherston, Noah J 8 8 91 1 32 13.00 1 0 1 Watson, Jacob 7 7 18 0 8 2.57 0 0 0 Whitaker, Dermot J 5 7 128 2 36 25.60 7 0 1 White, Ted C 7 6 93 2 34 23.25 2 0 1 Whitham, Blake J 4 3 14 1 8 7.00 0 0 0 0 Whitham, Dominic M 5 8 208 5 62 69.33 1 0 4 Wilkinson, Hugo 7 7 11 0 5 1.57 2 | | | | | | | | | | | | | |
| Waller, Theo B 9 9 132 3 49 22.00 1 0 0 Watherston, Noah J 8 8 91 1 32 13.00 1 0 1 Watson, Jacob 7 7 18 0 8 2.57 0 0 0 Whitaker, Dermot J 5 7 128 2 36 25.60 7 0 1 White, Ted C 7 6 93 2 34 23.25 2 0 1 Whitham, Blake J 4 3 14 1 8 7.00 0 0 0 Whitham, Dominic M 5 8 208 5 62 69.33 1 0 4 Widt, Lachlan J 8 8 52 1 17 7.43 2 0 0 Wilkinson, Hugo 7 7 11 0 5 1.57 2 0 | | | | | | | | | | | | | |
| Watherston, Noah J 8 8 91 1 32 13.00 1 0 1 Watson, Jacob 7 7 18 0 8 2.57 0 0 0 Whitaker, Dermot J 5 7 128 2 36 25.60 7 0 1 White, Ted C 7 6 93 2 34 23.25 2 0 1 Whitham, Blake J 4 3 14 1 8 7.00 0 0 0 0 Whitham, Dominic M 5 8 208 5 62 69.33 1 0 4 Widt, Lachlan J 8 8 52 1 17 7.43 2 0 0 Wilkinson, Hugo 7 7 11 0 5 1.57 2 0 2 Wilson, Ned G 5 6 42 1 22 8.40 1 0 </td <td><u> </u></td> <td></td> <td></td> <td></td> <td></td> <td></td> <td></td> <td></td> <td></td> <td></td> | <u> </u> | | | | | | | | | | | | |
| Watson, Jacob 7 7 18 0 8 2.57 0 0 0 Whitaker, Dermot J 5 7 128 2 36 25.60 7 0 1 White, Ted C 7 6 93 2 34 23.25 2 0 1 Whitham, Blake J 4 3 14 1 8 7.00 0 0 0 0 Whitham, Dominic M 5 8 208 5 62 69.33 1 0 4 Widt, Lachlan J 8 8 52 1 17 7.43 2 0 0 Wilkinson, Hugo 7 7 11 0 5 1.57 2 0 2 Wilson, Ned G 5 6 42 1 22 8.40 1 0 0 0 Wilson, Thomas J 12 12 30 2 9 3.00 0 <td></td> | | | | | | | | | | | | | |
| Whitaker, Dermot J 5 7 128 2 36 25.60 7 0 1 White, Ted C 7 6 93 2 34 23.25 2 0 1 Whitham, Blake J 4 3 14 1 8 7.00 0 0 0 0 Whitham, Dominic M 5 8 208 5 62 69.33 1 0 4 Widt, Lachlan J 8 8 52 1 17 7.43 2 0 0 0 Wilkinson, Hugo 7 7 11 0 5 1.57 2 0 2 0 2 Wilson, Ned G 5 6 42 1 22 8.40 1 0 0 0 0 0 2 Wilson, Thomas J 12 12 30 2 9 3.00 0 0 0 2 Wise, Mason E | | | | | | | | | | | | | |
| White, Ted C 7 6 93 2 34 23.25 2 0 1 Whitham, Blake J 4 3 14 1 8 7.00 0 0 0 0 Whitham, Dominic M 5 8 208 5 62 69.33 1 0 4 Widt, Lachlan J 8 8 8 52 1 17 7.43 2 0 0 0 Wilkinson, Hugo 7 7 11 0 5 1.57 2 0 2 0 2 Wilson, Ned G 5 6 42 1 22 8.40 1 0 0 0 Wilton, Thomas J 12 12 30 2 9 3.00 0 0 0 2 Wise, Mason E 7 7 68 2 26 13.60 2 0 1 Woods, Maxwell G 5 5 | , | | | | | | | | | | | | |
| Whitham, Blake J 4 3 14 1 8 7.00 0 0 0 Whitham, Dominic M 5 8 208 5 62 69.33 1 0 4 Widt, Lachlan J 8 8 52 1 17 7.43 2 0 0 Wilkinson, Hugo 7 7 11 0 5 1.57 2 0 2 Wilson, Ned G 5 6 42 1 22 8.40 1 0 0 Wilton, Thomas J 12 12 30 2 9 3.00 0 0 2 Wise, Mason E 7 7 68 2 26 13.60 2 0 1 Woods, Maxwell G 5 5 14 1 6 3.50 0 0 0 Woodward, Owen T 8 8 23 0 9 2.88 0 0 0 | , | | | | | | | | | | | | |
| Whitham, Dominic M 5 8 208 5 62 69.33 1 0 4 Widt, Lachlan J 8 8 52 1 17 7.43 2 0 0 Wilkinson, Hugo 7 7 11 0 5 1.57 2 0 2 Wilson, Ned G 5 6 42 1 22 8.40 1 0 0 Wilton, Thomas J 12 12 30 2 9 3.00 0 0 0 2 Wise, Mason E 7 7 68 2 26 13.60 2 0 1 Woods, Maxwell G 5 5 14 1 6 3.50 0 0 0 Woodward, Owen T 8 8 23 0 9 2.88 0 0 1 | | | | | | | | | | | | | |
| Widt, Lachlan J 8 8 52 1 17 7.43 2 0 0 Wilkinson, Hugo 7 7 11 0 5 1.57 2 0 2 Wilson, Ned G 5 6 42 1 22 8.40 1 0 0 Wilton, Thomas J 12 12 30 2 9 3.00 0 0 0 2 Wise, Mason E 7 7 68 2 26 13.60 2 0 1 Woods, Maxwell G 5 5 14 1 6 3.50 0 0 0 Woodward, Owen T 8 8 23 0 9 2.88 0 0 1 | · · · · · · · · · · · · · · · · · · · | | | | | | | | | | | | |
| Wilkinson, Hugo 7 7 11 0 5 1.57 2 0 2 Wilson, Ned G 5 6 42 1 22 8.40 1 0 0 Wilton, Thomas J 12 12 30 2 9 3.00 0 0 0 2 Wise, Mason E 7 7 68 2 26 13.60 2 0 1 Woods, Maxwell G 5 5 14 1 6 3.50 0 0 0 Woodward, Owen T 8 8 23 0 9 2.88 0 0 1 | - | | | | | | | | | | | | |
| Wilton, Thomas J 12 12 30 2 9 3.00 0 0 2 Wise, Mason E 7 7 68 2 26 13.60 2 0 1 Woods, Maxwell G 5 5 14 1 6 3.50 0 0 0 Woodward, Owen T 8 8 23 0 9 2.88 0 0 1 | Wilkinson, Hugo | 7 | | | | | | | | | | | |
| Wise, Mason E 7 7 68 2 26 13.60 2 0 1 Woods, Maxwell G 5 5 14 1 6 3.50 0 0 0 0 Woodward, Owen T 8 8 23 0 9 2.88 0 0 1 | | | 6 | 42 | | 22 | 8.40 | | 0 | 0 | | | |
| Woods, Maxwell G 5 5 14 1 6 3.50 0 0 0 Woodward, Owen T 8 8 23 0 9 2.88 0 0 1 | | | | | | | | | | | | | |
| Woodward, Owen T 8 8 23 0 9 2.88 0 0 1 | , | | | | | | | | | | | | |
| | | | | | | | | | | | | | |
| Wren, Liam J 8 8 95 2 33 15.83 1 0 1 | Woodward, Owen T Wren, Liam J | 8 | 8 | 95 | 2 | 33 | 2.88 15.83 | | 0 | 1 | | | |

UNDER 12 BOWLING (15 teams / 153 players)

| Payer | UNDER 12 BOWLING (15 teams / 153 players) Player Matches Overs Maidens Wickets Runs Rest Average | | | | | | | | | | | | |
|---|---|----|------|---|---------|-----|------|--------|--|--|--|--|--|
| Ainswork, Alex E | v | | | | Wickets | | | | | | | | |
| Anderson, Nicholas I | | | | | | | | | | | | | |
| Arthur, Jack T | | | | | | | | | | | | | |
| Ascough, Bayley R | | | | | | | | | | | | | |
| Aktismon. Edward J | | | | | | | | | | | | | |
| Baker, 1641 | | | | | | | | | | | | | |
| Banford, Felix 9 | | | | | | | | | | | | | |
| Barmert, Lucarie A | | | | | | | | | | | | | |
| Barnet, Charlie A | | 9 | | | | | | | | | | | |
| Basha, Caspian 7 | | | | | | | | | | | | | |
| Bates, Archie S 7 20 0 3 128 1/18 4267 Bellary, Argus K 8 23 1 6 6 155 175 200 186 6 93 30 115 176 176 186 197 187 187 187 187 187 187 187 | | | | | | | | | | | | | |
| Bellamy, Angus K 8 23 0 3 152 173 5060 Bendart, Thomas G 5 17 3 6 6 69 30 11.50 11.850 Bendart, Thomas G 5 17 3 6 6 69 30 11.850 Bendart, Thomas G 5 17 3 6 6 9 30 11.850 Brands, Jake L 113 41,5 0 7 241 36,6 344.1 36,3 34.5 Brooks, Will R 6 20 11 4 110 325 172 Brown, Laca J 111 35,5 6 144 110 325 325 729 Brown, Laca J 111 35,5 6 144 100 325 729 Brown, Laca J 111 35,5 6 144 100 325 729 Brown, Laca J Burg, Hipp W 4 12 0 5 5 44 7 11 14 7 7 7 15 6 11 11 15 11 15 11 15 11 15 17 11 4 7 10 11 11 15 11 15 11 15 16 17 17 17 18 18 18 18 19 18 18 19 19 19 | | | | | | | | | | | | | |
| Bellamy, Angus K | | | | | | | | | | | | | |
| Bender, Thomas G | · · · · · · · · · · · · · · · · · · · | | | | | | | | | | | | |
| Bishop, Charlie D | Bellamy, Angus K | | | | 6 | | | | | | | | |
| Brands, Jake L | - | | | | | | | | | | | | |
| Brooks, Will R | | | | | | | | | | | | | |
| Brown, Lucar | | | | | | | | | | | | | |
| Bryce, Edward J | Brooks, Will R | 6 | 20 | 1 | 4 | 106 | 2/13 | | | | | | |
| Burg, Hugo W | Brown, Luca J | 11 | 35.5 | 6 | 14 | 102 | 3/25 | 7.29 | | | | | |
| Caesar, Articus K | | 15 | 44.1 | 1 | 16 | 282 | 3/36 | | | | | | |
| Cabilit, Jack M 11 37,1 6 12 134 20 11,17 Carey, Patrick J 8 25 2 3 103 13 343 3433 23 21 7.67 Clark, Cameron J 5 14 0 2 97 114 48.50 Cocker, Tom C 11 34.5 0 11 317 216 28.82 Cocker, Tom C 11 34.5 0 11 317 216 28.82 Cox, Lacob N 6 15 2 4 59 215 18.00 Cox, Lacob N 6 15 2 4 69 214 150 19 15.67 Daviss, Dado, Olive M 5 16.1 2 4 69 214 15.00 12 22.00 20 11.175 15.07 15.07 15.07 15.07 15.07 15.07 15.07 15.07 15.07 15.07 15.07 15.07 <t< td=""><td>Burg, Hugo W</td><td>4</td><td>12</td><td>0</td><td>5</td><td>54</td><td>2/14</td><td>10.80</td></t<> | Burg, Hugo W | 4 | 12 | 0 | 5 | 54 | 2/14 | 10.80 | | | | | |
| Carey, Patrick J 8 | Caesar, Atticus K | 5 | 17 | | | 70 | 2/9 | 17.50 | | | | | |
| Selentegon, Nicolas | - | 11 | 37.1 | | | 134 | 2/0 | | | | | | |
| Clask, Cameron 5 | | | | | | | 1/5 | 34.33 | | | | | |
| Contex, Alexander J 8 | Cienfuegos, Nicolas | 3 | | 2 | 3 | 23 | 2/1 | 7.67 | | | | | |
| Cocker, Tom C 11 34.5 0 11 317 21.6 28.8 Colen, Samuel J 13 41.5 7 7 126 26 28.0 18.00 Cox, Hamish K 5 16 2 3 66 1.2 22.00 Cox, Jacob N 6 15 2 4 59 21.1 14.75 Creighton, William 5 16.1 2 4 60 21 15.07 Davies, Bulliam J 1 5 0 1 23 1.23 1.23 2.30 2.156.67 Davies, Jackson H 13 40.2 4 9 141 320 15.67 23 2.123 23 23.0 2.123 23.0 20 2.2 8.4 40 9 141 30.0 2.2 2.2 68 1.77 34.00 2.2 22 20 68 1.77 34.00 2.2 22 20 68 1.77 <t< td=""><td>Clark, Cameron J</td><td></td><td></td><td></td><td>2</td><td></td><td></td><td>48.50</td></t<> | Clark, Cameron J | | | | 2 | | | 48.50 | | | | | |
| Colen Samuel 13 | | 8 | 21.5 | 1 | 5 | 152 | 1/8 | 30.40 | | | | | |
| Cox, Hamish K 5 16 2 3 66 1/2 22.00 Cox, Jacob N 6 15 2 4 59 2/15 14.75 Creighton, William 5 16.1 2 4 60 2/1 15.00 Davies, William J 1 5 0 1 23 12.02 15.67 Davis-Dodd, Oliver M 7 15 2 2 68 17 34.00 De Silva, Yevin M 5 18.5 4 7 59 22 8.43 Deane, Hugo N 10 32.3 0 5 235 2/21 47.00 Donohu, Jack F 5 14 0 4 92 2/22 28.00 Donohu, Lack F 5 14 0 4 92 2/22 25.00 Donohu, Lack F 5 14 0 4 92 2/22 23.00 Donohu, Eack F 5 14 0 | Cocker, Tom C | 11 | 34.5 | | | 317 | 2/16 | 28.82 | | | | | |
| Cox. Jacob N | Colen, Samuel J | 13 | 41.5 | 7 | 7 | 126 | 2/6 | 18.00 | | | | | |
| Creighton, William | Cox, Hamish K | 5 | 16 | 2 | 3 | 66 | 1/2 | 22.00 | | | | | |
| Davies, Jackson H | Cox, Jacob N | 6 | 15 | 2 | 4 | 59 | 2/15 | 14.75 | | | | | |
| Davies, William | Creighton, William | 5 | 16.1 | 2 | 4 | 60 | 2/1 | 15.00 | | | | | |
| Davis-Dodd, Oliver M | Davies, Jackson H | 13 | 40.2 | 4 | 9 | 141 | 3/20 | 15.67 | | | | | |
| De Silva, Yevin M | Davies, William J | 1 | 5 | 0 | 1 | 23 | 1/23 | 23.00 | | | | | |
| Deane, Hugo N | Davis-Dodd, Oliver M | 7 | 15 | 2 | 2 | 68 | 1/7 | 34.00 | | | | | |
| Donohue, Jack F | De Silva, Yevin M | 5 | 18.5 | 4 | 7 | 59 | 2/2 | 8.43 | | | | | |
| Doolan, Leo M | Deane, Hugo N | 10 | 32.3 | 0 | 5 | 235 | 2/21 | 47.00 | | | | | |
| Drewe, Alex J | Donohue, Jack F | 5 | 14 | 0 | 4 | 92 | 2/22 | 23.00 | | | | | |
| Easter, Jack E 5 24 6 16 54 4/4 3.38 Easter, Patrick J 5 14 1 5 54 2/17 10.80 Elphinston, Morgan 5 17 1 3 82 1/2 27.33 Elphinston, Oliver K 5 22 0 7 121 2/6 17.29 Fareded, Mustafa 2 4 0 1 24 1/18 24.00 Fleming, Harry N 7 20 0 3 137 1/9 45.67 Fuller, Caleb J 3 6.2 0 4 41 2/13 10.25 Fuller, Caleb J 3 6.2 0 4 41 2/13 10.25 Ganim, Oliver P 6 16.5 0 6 79 3/30 13.17 Garrett, Benjamin J 13 28 1 3 205 2/33 68.33 Goonetilleke, Dulane T 8 24.5 </td <td>Doolan, Leo M</td> <td>7</td> <td>21</td> <td></td> <td>1</td> <td>126</td> <td>1/9</td> <td>126.00</td> | Doolan, Leo M | 7 | 21 | | 1 | 126 | 1/9 | 126.00 | | | | | |
| Easter, Patrick J | Drewe, Alex J | 6 | 16 | 4 | 4 | 36 | 1/3 | 9.00 | | | | | |
| Elphinston, Morgan | Easter, Jack E | | | 6 | | | 4/4 | 3.38 | | | | | |
| Elphinston, Oliver K | Easter, Patrick J | 5 | 14 | 1 | 5 | 54 | 2/17 | 10.80 | | | | | |
| Fareed, Mustafa | Elphinston, Morgan | | | | | 82 | 1/2 | 27.33 | | | | | |
| Farrugia, Charlie J 8 28.2 6 9 107 2/5 11.89 Fleming, Harry N 7 20 0 3 137 1/9 45.67 Fuller, Caleb J 3 6.2 0 4 41 2/13 10.25 Ganim, Oliver P 6 16.5 0 6 79 3/30 13.17 Garrett, Benjamin J 13 28 1 3 205 2/33 68.33 Goonetilleke, Dulane T 8 24.5 0 5 154 2/8 30.80 Gorham, Max C 8 8 19.2 1 6 91 2/12 15.17 Gray, Digby K 5 17 2 4 82 2/5 20.50 Griffith, Regan J 15 41.3 1 7 280 1/3 40.00 Groves, Lucas W 7 18 0 8 81 2/5 10.13 Haines, Charlie J 6 14 2 4 49 2/3 12.25 Hamburger, Oscar G 12 38.1 0 5 279 2/27 55.80 Hancock, Edward J 7 19.3 0 3 150 1/6 50.00 Harris, Finn R 4 10.2 0 1 92 1/13 92.00 Henderson, George T 1 2.5 0 1 10 1/10 10.00 Hillier, Lucas E 8 27.1 1 3 100 1/2 33.33 Hopes, Edward M 15 43.1 1 10 247 2/9 24.70 Hutchinson, William P 5 12 0 2 42 1/8 21.00 James, Lucas W 4 13 1 5 62 2/4 12.40 Jenkinson, Vaughn R 8 25 0 5 152 1/4 30.40 Jeremijenko, Ethan S 6 22 2 3 138 2/32 46.00 Jones, Hannah 1 2 0 1 9 1/9 9.00 Keir, Luke D 5 16 2 7 56 2/8 8.00 Laughton, Fraser R 2 5 0 2 41 1/5 20.50 Lee-Archer, Rory P 13 48.4 4 12 192 3/21 16.00 Lee-Archer, Rory P 13 48.4 4 12 192 3/21 16.00 Lee-Archer, Joshua P 8 17 5 4 30 30 30 30 30 30 MacChonald, Tanner R 14 42.5 2 4 4 289 2/35 72.25 MacChonald, Tanner R 14 42.5 2 4 4 289 2/35 72.25 MacChonald, Tanner R 14 42.5 2 4 4 289 2/35 72.25 MacChanic, Charler 14 42.5 2 3 388 1/13 29.33 | | 5 | 22 | 0 | 7 | 121 | 2/6 | 17.29 | | | | | |
| Fleming, Harry N 7 | Fareed, Mustafa | 2 | | 0 | 1 | 24 | 1/18 | 24.00 | | | | | |
| Fuller, Caleb J 3 6.2 0 4 41 2/13 10.25 Ganim, Oliver P 6 16.5 0 6 79 3/30 13.17 Garrett, Benjamin J 13 28 1 3 205 2/33 68.33 Goonetilleke, Dulane T 8 24.5 0 5 154 2/8 30.80 Gorham, Max C 8 19.2 1 6 91 2/12 15.17 Gray, Digby K 5 17 2 4 82 2/5 20.50 Griffith, Regan J 15 41.3 1 7 280 1/3 40.00 Groves, Lucas W 7 18 0 8 81 2/5 10.13 Haines, Charlie J 6 14 2 4 49 2/3 12.25 Hamburger, Oscar G 12 38.1 0 5 279 2/27 55.80 Harris, Finn R 4 10.2 0 1 92 1/13 92.00 Henderson, George T 1 2.5 0 1 1 10 1/10 10.00 Hillier, Lucas E 8 27.1 1 3 100 1/2 33.33 Hopes, Edward M 15 43.1 1 10 247 2/9 24.70 Hutchinson, William P 5 12 0 2 42 1/8 21.00 James, Lucas W 4 13 1 5 5 62 2/4 12.40 Jenkinson, Vaughn R 8 25 0 5 152 1/4 30.40 Jenkinson, Vaughn R 8 25 0 5 152 1/4 30.40 Jenkinson, Fraser R 2 5 0 2 41 1/5 20.50 MacPhadin, Cathal T 14 36 0 7 270 2/33 38.57 MacAeulay, Harry A 5 15 15 3 2 59 2/1 29.53 MacKenzie, Donald C 6 14.5 2 3 88 1/13 29.33 | | | | 6 | - | | | 11.89 | | | | | |
| Ganim, Oliver P 6 16.5 0 6 79 3/30 13.17 Garrett, Benjamin J 13 28 1 3 205 2/33 68.33 Goonetilleke, Dulane T 8 24.5 0 5 154 2/8 30.80 Gorbam, Max C 8 19.2 1 6 91 2/12 15.17 Gray, Digby K 5 17 2 4 82 2/5 20.50 Griffith, Regan J 15 41.3 1 7 280 1/3 40.00 Groves, Lucas W 7 18 0 8 81 2/5 10.13 Haines, Charlie J 6 14 2 4 49 2/3 12.25 Hamburger, Oscar G 12 38.1 0 5 279 2/27 55.80 Hancock, Edward J 7 19.3 0 3 150 1/6 50.00 Harris, Finn R 4 10 | | | | | | 137 | 1/9 | 45.67 | | | | | |
| Garrett, Benjamin J 13 28 1 3 205 2/33 68.33 Goonetilleke, Dulane T 8 24.5 0 5 154 2/8 30.80 Gorham, Max C 8 19.2 1 6 91 2/12 15.17 Gray, Digby K 5 17 2 4 82 2/5 20.50 Griffith, Regan J 115 41.3 1 7 280 1/3 40.00 Groves, Lucas W 7 18 0 8 81 2/5 10.13 Haines, Charlie J 6 14 2 4 49 2/3 12.25 Hamburger, Oscar G 12 38.1 0 5 279 2/27 55.80 Harris, Finn R 4 10.2 0 1 92 1/13 92.00 Henderson, George T 1 2.5 0 1 10 1/10 10.00 Hillier, Lucas E 8 <td< td=""><td>Fuller, Caleb J</td><td>3</td><td>6.2</td><td>0</td><td>4</td><td></td><td>2/13</td><td>10.25</td></td<> | Fuller, Caleb J | 3 | 6.2 | 0 | 4 | | 2/13 | 10.25 | | | | | |
| Goonetilleke, Dulane T 8 24.5 0 5 154 2/8 30.80 Gorham, Max C 8 19.2 1 6 91 2/12 15.17 Gray, Digby K 5 17 2 4 82 2/5 20.50 Griffith, Regan J 15 41.3 1 7 280 1/3 40.00 Groves, Lucas W 7 18 0 8 81 2/5 10.13 Haines, Charlie J 6 14 2 4 49 2/3 12.25 Hamburger, Oscar G 12 38.1 0 5 279 2/27 55.80 Harris, Finn R 4 10.2 0 1 92 1/13 92.00 Henderson, George T 1 2.5 0 1 10 1/10 10.00 Hillier, Lucas E 8 27.1 1 3 100 1/2 33.33 Hopes, Edward M 15 43. | Ganim, Oliver P | 6 | 16.5 | 0 | 6 | 79 | 3/30 | 13.17 | | | | | |
| Gorham, Max C 8 19.2 1 6 91 2/12 15.17 Gray, Digby K 5 17 2 4 82 2/5 20.50 Griffith, Regan J 15 41.3 1 7 280 1/3 40.00 Groves, Lucas W 7 18 0 8 81 2/5 10.13 Haines, Charlie J 6 14 2 4 49 2/3 12.25 Hamburger, Oscar G 12 38.1 0 5 279 2/27 55.80 Hancock, Edward J 7 19.3 0 3 150 1/6 50.00 Harris, Finn R 4 10.2 0 1 92 1/13 92.00 Henderson, George T 1 2.5 0 1 10 1/10 10.00 Hillier, Lucas E 8 27.1 1 3 100 1/2 33.33 Hopes, Edward M 15 43.1 <td>Garrett, Benjamin J</td> <td>13</td> <td>28</td> <td></td> <td>3</td> <td>205</td> <td>2/33</td> <td>68.33</td> | Garrett, Benjamin J | 13 | 28 | | 3 | 205 | 2/33 | 68.33 | | | | | |
| Gray, Digby K 5 17 2 4 82 2/5 20.50 Griffith, Regan J 15 41.3 1 7 280 1/3 40.00 Groves, Lucas W 7 18 0 8 81 2/5 10.13 Haines, Charlie J 6 14 2 4 49 2/3 12.25 Hamburger, Oscar G 12 38.1 0 5 279 2/27 55.80 Hancock, Edward J 7 19.3 0 3 150 1/6 50.00 Harris, Finn R 4 10.2 0 1 92 1/13 92.00 Henderson, George T 1 2.5 0 1 10 1/10 10.00 Hillier, Lucas E 8 27.1 1 3 100 1/2 33.33 Hopes, Edward M 15 43.1 1 10 247 2/9 24.70 Hutchinson, William P 5 <td< td=""><td>Goonetilleke, Dulane T</td><td>8</td><td>24.5</td><td>0</td><td>5</td><td>154</td><td>2/8</td><td>30.80</td></td<> | Goonetilleke, Dulane T | 8 | 24.5 | 0 | 5 | 154 | 2/8 | 30.80 | | | | | |
| Griffith, Regan J 15 41.3 1 7 280 1/3 40.00 Groves, Lucas W 7 18 0 8 81 2/5 10.13 Haines, Charlie J 6 14 2 4 49 2/3 12.25 Hamburger, Oscar G 12 38.1 0 5 279 2/27 55.80 Hancock, Edward J 7 19.3 0 3 150 1/6 50.00 Harris, Finn R 4 10.2 0 1 92 1/13 92.00 Henderson, George T 1 2.5 0 1 10 1/10 10.00 Hillier, Lucas E 8 27.1 1 3 100 1/2 33.33 Hopes, Edward M 15 43.1 1 10 247 2/9 24.70 Hutchinson, William P 5 12 0 2 42 1/8 21.00 Jankinson, Vaughn R 8 | | | | | | | | | | | | | |
| Groves, Lucas W 7 18 0 8 81 2/5 10.13 Haines, Charlie J 6 14 2 4 49 2/3 12.25 Hamburger, Oscar G 12 38.1 0 5 279 2/27 55.80 Hancock, Edward J 7 19.3 0 3 150 1/6 50.00 Harris, Finn R 4 10.2 0 1 92 1/13 92.00 Henderson, George T 1 2.5 0 1 10 1/10 10.00 Hillier, Lucas E 8 27.1 1 3 100 1/2 33.33 Hopes, Edward M 15 43.1 1 10 247 2/9 24.70 Hutchinson, William P 5 12 0 2 42 1/8 21.00 James, Lucas W 4 13 1 5 62 2/4 12.40 Jenkinson, Vaughn R 8 | | | | | | | | | | | | | |
| Haines, Charlie J 6 14 2 4 49 2/3 12.25 Hamburger, Oscar G 12 38.1 0 5 279 2/27 55.80 Hancock, Edward J 7 19.3 0 3 150 1/6 50.00 Harris, Finn R 4 10.2 0 1 92 1/13 92.00 Henderson, George T 1 2.5 0 1 10 1/10 10.00 Hillier, Lucas E 8 27.1 1 3 100 1/2 33.33 Hopes, Edward M 15 43.1 1 10 247 2/9 24.70 Hutchinson, William P 5 12 0 2 42 1/8 21.00 James, Lucas W 4 13 1 5 62 2/4 12.40 Jenkinson, Vaughn R 8 25 0 5 152 1/4 30.40 Jeremijenko, Ethan S 6 | | | | | | | | | | | | | |
| Hamburger, Oscar G 12 38.1 0 5 279 2/27 55.80 Hancock, Edward J 7 19.3 0 3 150 1/6 50.00 Harris, Finn R 4 10.2 0 1 92 1/13 92.00 Henderson, George T 1 2.5 0 1 10 1/10 10.00 Hillier, Lucas E 8 27.1 1 3 100 1/2 33.33 Hopes, Edward M 15 43.1 1 10 247 2/9 24.70 Hutchinson, William P 5 12 0 2 42 1/8 21.00 James, Lucas W 4 13 1 5 62 2/4 12.40 Jenkinson, Vaughn R 8 25 0 5 152 1/4 30.40 Jeremijenko, Ethan S 6 22 2 3 138 2/32 46.00 Jones, Hannah 1 2 0 1 9 1/9 9.00 Keir, Luke D <t< td=""><td>Groves, Lucas W</td><td>7</td><td>18</td><td>0</td><td>8</td><td>81</td><td>2/5</td><td>10.13</td></t<> | Groves, Lucas W | 7 | 18 | 0 | 8 | 81 | 2/5 | 10.13 | | | | | |
| Hancock, Edward J 7 19.3 0 3 150 1/6 50.00 Harris, Finn R 4 10.2 0 1 92 1/13 92.00 Henderson, George T 1 2.5 0 1 10 1/10 10.00 Hillier, Lucas E 8 27.1 1 3 100 1/2 33.33 Hopes, Edward M 15 43.1 1 10 247 2/9 24.70 Hutchinson, William P 5 12 0 2 42 1/8 21.00 James, Lucas W 4 13 1 5 62 2/4 12.40 Jenkinson, Vaughn R 8 25 0 5 152 1/4 30.40 Jeremijenko, Ethan S 6 22 2 3 138 2/32 46.00 Jones, Hannah 1 2 0 1 9 1/9 9.00 Keir, Luke D 5 16 2 7 56 2/8 8.00 Laughton, Fraser R 2 <td></td> <td></td> <td></td> <td></td> <td></td> <td></td> <td></td> <td></td> | | | | | | | | | | | | | |
| Harris, Finn R 4 10.2 0 1 92 1/13 92.00 Henderson, George T 1 2.5 0 1 10 1/10 10.00 Hillier, Lucas E 8 27.1 1 3 100 1/2 33.33 Hopes, Edward M 15 43.1 1 10 247 2/9 24.70 Hutchinson, William P 5 12 0 2 42 1/8 21.00 James, Lucas W 4 13 1 5 62 2/4 12.40 Jenkinson, Vaughn R 8 25 0 5 152 1/4 30.40 Jeremijenko, Ethan S 6 22 2 3 138 2/32 46.00 Jones, Hannah 1 2 0 1 9 1/9 9.00 Keir, Luke D 5 16 2 7 56 2/8 8.00 Laughton, Fraser R 2 5 | <u> </u> | | | | | | | | | | | | |
| Henderson, George T 1 2.5 0 1 10 1/10 10.00 Hillier, Lucas E 8 27.1 1 3 100 1/2 33.33 Hopes, Edward M 15 43.1 1 10 247 2/9 24.70 Hutchinson, William P 5 12 0 2 42 1/8 21.00 James, Lucas W 4 13 1 5 62 2/4 12.40 Jenkinson, Vaughn R 8 25 0 5 152 1/4 30.40 Jeremijenko, Ethan S 6 22 2 3 138 2/32 46.00 Jones, Hannah 1 2 0 1 9 1/9 9.00 Keir, Luke D 5 16 2 7 56 2/8 8.00 Laughton, Fraser R 2 5 0 2 41 1/5 20.50 Lee-Archer, Rory P 13 48.4 | · | | | | 3 | | | | | | | | |
| Hillier, Lucas E 8 27.1 1 3 100 1/2 33.33 Hopes, Edward M 15 43.1 1 10 247 2/9 24.70 Hutchinson, William P 5 12 0 2 42 1/8 21.00 James, Lucas W 4 13 1 5 62 2/4 12.40 Jenkinson, Vaughn R 8 25 0 5 152 1/4 30.40 Jeremijenko, Ethan S 6 22 2 3 138 2/32 46.00 Jones, Hannah 1 2 0 1 9 1/9 9.00 Keir, Luke D 5 16 2 7 56 2/8 8.00 Laughton, Fraser R 2 5 0 2 41 1/5 20.50 Lee-Archer, Rory P 13 48.4 4 12 192 3/21 16.00 Lemcke, Joshua P 8 17 5 4 39 2/2 9.75 Mac Phaidin, Cathal T 14< | | 4 | 10.2 | | | 92 | 1/13 | 92.00 | | | | | |
| Hopes, Edward M 15 43.1 1 10 247 2/9 24.70 Hutchinson, William P 5 12 0 2 42 1/8 21.00 James, Lucas W 4 13 1 5 62 2/4 12.40 Jenkinson, Vaughn R 8 25 0 5 152 1/4 30.40 Jeremijenko, Ethan S 6 22 2 3 138 2/32 46.00 Jones, Hannah 1 2 0 1 9 1/9 9.00 Keir, Luke D 5 16 2 7 56 2/8 8.00 Laughton, Fraser R 2 5 0 2 41 1/5 20.50 Lee-Archer, Rory P 13 48.4 4 12 192 3/21 16.00 Lemcke, Joshua P 8 17 5 4 39 2/2 9.75 Mac Phaidin, Cathal T 14 36 | Henderson, George T | 1 | 2.5 | 0 | 1 | 10 | 1/10 | 10.00 | | | | | |
| Hutchinson, William P 5 12 0 2 42 1/8 21.00 James, Lucas W 4 13 1 5 62 2/4 12.40 Jenkinson, Vaughn R 8 25 0 5 152 1/4 30.40 Jeremijenko, Ethan S 6 22 2 3 138 2/32 46.00 Jones, Hannah 1 2 0 1 9 1/9 9.00 Keir, Luke D 5 16 2 7 56 2/8 8.00 Laughton, Fraser R 2 5 0 2 41 1/5 20.50 Lee-Archer, Rory P 13 48.4 4 12 192 3/21 16.00 Lemcke, Joshua P 8 17 5 4 39 2/2 9.75 Mac Phaidin, Cathal T 14 36 0 7 270 2/33 38.57 Macaulay, Harry A 5 15 | Hillier, Lucas E | | 27.1 | 1 | | 100 | 1/2 | 33.33 | | | | | |
| James, Lucas W 4 13 1 5 62 2/4 12.40 Jenkinson, Vaughn R 8 25 0 5 152 1/4 30.40 Jeremijenko, Ethan S 6 22 2 3 138 2/32 46.00 Jones, Hannah 1 2 0 1 9 1/9 9.00 Keir, Luke D 5 16 2 7 56 2/8 8.00 Laughton, Fraser R 2 5 0 2 41 1/5 20.50 Lee-Archer, Rory P 13 48.4 4 12 192 3/21 16.00 Lemcke, Joshua P 8 17 5 4 39 2/2 9.75 Mac Phaidin, Cathal T 14 36 0 7 270 2/33 38.57 Macaulay, Harry A 5 15 3 2 59 2/1 29.50 Mackenzie, Donald C 6 14.5 | Hopes, Edward M | 15 | 43.1 | | 10 | 247 | 2/9 | 24.70 | | | | | |
| Jenkinson, Vaughn R 8 25 0 5 152 1/4 30.40 Jeremijenko, Ethan S 6 22 2 3 138 2/32 46.00 Jones, Hannah 1 2 0 1 9 1/9 9.00 Keir, Luke D 5 16 2 7 56 2/8 8.00 Laughton, Fraser R 2 5 0 2 41 1/5 20.50 Lee-Archer, Rory P 13 48.4 4 12 192 3/21 16.00 Lemcke, Joshua P 8 17 5 4 39 2/2 9.75 Mac Phaidin, Cathal T 14 36 0 7 270 2/33 38.57 Macaulay, Harry A 5 15 3 2 59 2/1 29.50 MacPonald, Tanner R 14 42.5 2 4 289 2/35 72.25 Mackenzie, Donald C 6 14. | | | | | | | | | | | | | |
| Jeremijenko, Ethan S 6 22 2 3 138 2/32 46.00 Jones, Hannah 1 2 0 1 9 1/9 9.00 Keir, Luke D 5 16 2 7 56 2/8 8.00 Laughton, Fraser R 2 5 0 2 41 1/5 20.50 Lee-Archer, Rory P 13 48.4 4 12 192 3/21 16.00 Lemcke, Joshua P 8 17 5 4 39 2/2 9.75 Mac Phaidin, Cathal T 14 36 0 7 270 2/33 38.57 Macaulay, Harry A 5 15 3 2 59 2/1 29.50 MacDonald, Tanner R 14 42.5 2 4 289 2/35 72.25 Mackenzie, Donald C 6 14.5 2 3 88 1/13 29.33 | James, Lucas W | 4 | 13 | 1 | 5 | 62 | 2/4 | 12.40 | | | | | |
| Jones, Hannah 1 2 0 1 9 1/9 9.00 Keir, Luke D 5 16 2 7 56 2/8 8.00 Laughton, Fraser R 2 5 0 2 41 1/5 20.50 Lee-Archer, Rory P 13 48.4 4 12 192 3/21 16.00 Lemcke, Joshua P 8 17 5 4 39 2/2 9.75 Mac Phaidin, Cathal T 14 36 0 7 270 2/33 38.57 Macaulay, Harry A 5 15 3 2 59 2/1 29.50 MacDonald, Tanner R 14 42.5 2 4 289 2/35 72.25 Mackenzie, Donald C 6 14.5 2 3 88 1/13 29.33 | Jenkinson, Vaughn R | 8 | | | | 152 | 1/4 | 30.40 | | | | | |
| Keir, Luke D 5 16 2 7 56 2/8 8.00 Laughton, Fraser R 2 5 0 2 41 1/5 20.50 Lee-Archer, Rory P 13 48.4 4 12 192 3/21 16.00 Lemcke, Joshua P 8 17 5 4 39 2/2 9.75 Mac Phaidin, Cathal T 14 36 0 7 270 2/33 38.57 Macaulay, Harry A 5 15 3 2 59 2/1 29.50 MacDonald, Tanner R 14 42.5 2 4 289 2/35 72.25 Mackenzie, Donald C 6 14.5 2 3 88 1/13 29.33 | Jeremijenko, Ethan S | 6 | | 2 | 3 | | 2/32 | 46.00 | | | | | |
| Laughton, Fraser R 2 5 0 2 41 1/5 20.50 Lee-Archer, Rory P 13 48.4 4 12 192 3/21 16.00 Lemcke, Joshua P 8 17 5 4 39 2/2 9.75 Mac Phaidin, Cathal T 14 36 0 7 270 2/33 38.57 Macaulay, Harry A 5 15 3 2 59 2/1 29.50 MacDonald, Tanner R 14 42.5 2 4 289 2/35 72.25 Mackenzie, Donald C 6 14.5 2 3 88 1/13 29.33 | Jones, Hannah | 1 | 2 | 0 | 1 | 9 | 1/9 | 9.00 | | | | | |
| Lee-Archer, Rory P 13 48.4 4 12 192 3/21 16.00 Lemcke, Joshua P 8 17 5 4 39 2/2 9.75 Mac Phaidin, Cathal T 14 36 0 7 270 2/33 38.57 Macaulay, Harry A 5 15 3 2 59 2/1 29.50 MacDonald, Tanner R 14 42.5 2 4 289 2/35 72.25 Mackenzie, Donald C 6 14.5 2 3 88 1/13 29.33 | Keir, Luke D | 5 | 16 | 2 | 7 | 56 | 2/8 | 8.00 | | | | | |
| Lemcke, Joshua P 8 17 5 4 39 2/2 9.75 Mac Phaidin, Cathal T 14 36 0 7 270 2/33 38.57 Macaulay, Harry A 5 15 3 2 59 2/1 29.50 MacDonald, Tanner R 14 42.5 2 4 289 2/35 72.25 Mackenzie, Donald C 6 14.5 2 3 88 1/13 29.33 | Laughton, Fraser R | 2 | 5 | 0 | 2 | 41 | 1/5 | 20.50 | | | | | |
| Mac Phaidin, Cathal T 14 36 0 7 270 2/33 38.57 Macaulay, Harry A 5 15 3 2 59 2/1 29.50 MacDonald, Tanner R 14 42.5 2 4 289 2/35 72.25 Mackenzie, Donald C 6 14.5 2 3 88 1/13 29.33 | Lee-Archer, Rory P | 13 | 48.4 | 4 | 12 | 192 | 3/21 | 16.00 | | | | | |
| Mac Phaidin, Cathal T 14 36 0 7 270 2/33 38.57 Macaulay, Harry A 5 15 3 2 59 2/1 29.50 MacDonald, Tanner R 14 42.5 2 4 289 2/35 72.25 Mackenzie, Donald C 6 14.5 2 3 88 1/13 29.33 | | | | 5 | 4 | | | | | | | | |
| Macaulay, Harry A 5 15 3 2 59 2/1 29.50 MacDonald, Tanner R 14 42.5 2 4 289 2/35 72.25 Mackenzie, Donald C 6 14.5 2 3 88 1/13 29.33 | | | 36 | | 7 | 270 | 2/33 | | | | | | |
| Mackenzie, Donald C 6 14.5 2 3 88 1/13 29.33 | | 5 | | | 2 | | | | | | | | |
| | MacDonald, Tanner R | 14 | 42.5 | 2 | 4 | 289 | 2/35 | 72.25 | | | | | |
| Maddox, Fletcher R 5 18 0 7 105 2/20 15.00 | Mackenzie, Donald C | 6 | 14.5 | 2 | 3 | 88 | 1/13 | 29.33 | | | | | |
| | Maddox, Fletcher R | 5 | 18 | 0 | 7 | 105 | 2/20 | 15.00 | | | | | |

UNDER 12 BOWLING (continued) (15 teams / 153 players)

| UNDER | 12 BOWLI | NG (co | ntinued) | (15 teams / | 153 player | rs) | |
|--------------------------|----------|--------|----------|-------------|------------|------|---------|
| Player | Matches | Overs | Maidens | Wickets | Runs | Best | Average |
| Malouf, Oscar C | 6 | 18.5 | 0 | 2 | 171 | 1/38 | 85.50 |
| Marlow, Angus W | 5 | 15.2 | 0 | 5 | 78 | 2/10 | 15.60 |
| Marschke, Axel G | 7 | 17 | 0 | 2 | 82 | 1/10 | 41.00 |
| Martin, Andrew D | 1 | 1.5 | 0 | 2 | 2 | 2/2 | 1.00 |
| Martin, James C | 13 | 36.4 | 4 | 11 | 135 | 2/1 | 12.27 |
| Massingham, Alice | 1 | 3 | 0 | 1 | 20 | 1/20 | 20.00 |
| Mastenbroek, Isaac C | 5 | 16 | 0 | 6 | 56 | 3/10 | 9.33 |
| Mayor, Heath J | 10 | 46.5 | 9 | 12 | 161 | 3/5 | 13.42 |
| McAndrew, Jack M | 9 | 33.1 | 1 | 8 | 172 | 4/30 | 21.50 |
| McCallum, Alby B | 8 | 19 | 2 | 4 | 117 | 1/0 | 29.25 |
| McDonald, Harrison L | 8 | 29 | 4 | 7 | 89 | 2/9 | 12.71 |
| McGregor, Elliott G | 5 | 16 | 0 | 2 | 83 | 1/8 | 41.50 |
| Mckeiver, Matthew G | 5 | 14 | 1 | 5 | 63 | 2/9 | 12.60 |
| McLean, Joshua J | 5 | 17 | 0 | 3 | 101 | 2/24 | 33.67 |
| McLennan, Jack | 6 | 16 | 2 | 0 | 63 | 0/4 | ı |
| Mellifont, Samuel B | 8 | 26.5 | 2 | 5 | 118 | 1/5 | 23.60 |
| Mercer, Lucas P | 8 | 18 | 3 | 5 | 48 | 2/2 | 9.60 |
| Miles, Tate B | 5 | 19 | 0 | 5 | 75 | 1/4 | 15.00 |
| Mirthipati, Surya Ritwik | 8 | 27.3 | 1 | 6 | 194 | 2/10 | 32.33 |
| Mulcahy, Callum L | 9 | 37 | 2 | 5 | 180 | 2/25 | 36.00 |
| Mulholland, Timothy C | 7 | 24.1 | 0 | 6 | 187 | 3/27 | 31.17 |
| Murphy, Dylan F | 8 | 24 | 4 | 6 | 87 | 2/2 | 14.50 |
| Murray, Flynn G | 8 | 29 | 0 | 3 | 219 | 1/22 | 73.00 |
| Nadin, Oliver B | 5 | 16 | 0 | 5 | 58 | 1/2 | 11.60 |
| Narbey, Joe M | 7 | 14.2 | 0 | 4 | 70 | 1/6 | 17.50 |
| Nicholson, Isaac | 8 | 25 | 2 | 8 | 97 | 2/11 | 12.13 |
| Oliver, George A | 7 | 25 | 0 | 3 | 157 | 1/9 | 52.33 |
| Palethorpe, Billy D | 6 | 17 | 2 | 5 | 91 | 2/5 | 18.20 |
| Patel, Manan A | 6 | 18 | 1 | 3 | 70 | 1/5 | 23.33 |
| Petherick, Jacob O | 8 | 29.5 | 1 | 6 | 160 | 3/15 | 26.67 |
| Petrie, Oliver J | 8 | 26.4 | 0 | 4 | 139 | 2/16 | 34.75 |
| Phillips, Angus R | 15 | 43.4 | 0 | 13 | 276 | 3/3 | 21.23 |
| Pope, Hamish N | 4 | 4 | 0 | 0 | 31 | | ı |
| Pradeep, Pranaviyer | 5 | 25 | 5 | 6 | 78 | 2/2 | 13.00 |
| Pye, Harvey J | 5 | 17 | 1 | 2 | 96 | 1/11 | 48.00 |
| Quinlan, Archie | 5 | 17.3 | 1 | 6 | 69 | 2/4 | 11.50 |
| Read, Luca C | 13 | 41.3 | 5 | 9 | 141 | 2/6 | 15.67 |
| Rodrigues, Rahul M | 5 | 23.3 | 2 | 5 | 119 | 2/10 | 23.80 |
| Rose, Tom H | 5 | 17 | 5 | 6 | 37 | 3/3 | 6.17 |
| Ryan, Quinn P | 8 | 27.3 | 2 | 6 | 158 | 2/18 | 26.33 |
| Ryan, Rocco D | 10 | 40.3 | 4 | 12 | 136 | 3/9 | 11.33 |
| Sandroan, Ramtino G | 5 | 14 | 1 | 0 | 69 | 0/8 | - |
| Scanlan, Lachlan G | 3 | 11 | 0 | 1 | 60 | 1/23 | 60.00 |
| Sefton, Archie R | 5 | 13.1 | 0 | 2 | 74 | 1/21 | 37.00 |
| Serisier, Henry S | 10 | 24.8 | 4 | 10 | 81 | 2/7 | 8.10 |
| Serisier, Hugo M | 8 | 22 | 3 | 4 | 93 | 2/28 | 23.25 |
| Setter, Campbell W | 6 | 16.1 | 0 | 2 | 148 | 1/11 | 74.00 |
| Simon, Isaac E | 7 | 21.4 | 7 | 9 | 53 | 3/0 | 5.89 |
| Skoien, James A | 8 | 30 | 3 | 5 | 150 | 2/7 | 30.00 |
| Slack, Henry B | 8 | 27 | 2 | 6 | 129 | 2/4 | 21.50 |
| Slack, Will F | 6 | 19 | 3 | 4 | 65 | 3/9 | 16.25 |
| Small, Hugo S | 5 | 18 | 3 | 5 | 64 | 2/11 | 12.80 |
| Smith, Harrison J | 13 | 34 | 3 | 5 | 185 | 2/12 | 37.00 |
| Smith, Jack G | 10 | 41.7 | 3 | 6 | 179 | 1/8 | 29.83 |
| Sneddon, Sebastian A | 5 | 17.2 | 3 | 4 | 58 | 2/7 | 14.50 |
| Stute, James N | 5 | 14 | 1 | 2 | 80 | 1/10 | 40.00 |
| Swan, Marcus | 5 | 18.2 | 4 | 6 | 43 | 2/12 | 7.17 |
| Taylor, Jed A | 4 | 9 | 0 | 0 | 36 | 0/3 | - |
| Thakre, Parth C | 14 | 40.3 | 2 | 8 | 231 | 2/6 | 28.88 |
| Thies, Will F | 7 | 22 | 2 | 4 | 75 | 2/15 | 18.75 |
| Trotter, Austin M | 12 | 37.4 | 5 | 9 | 176 | 3/0 | 19.56 |
| Uglow, Felix L | 7 | 19 | 3 | 5 | 76 | 2/3 | 15.20 |
| Waller, Theo B | 9 | 29.5 | 2 | 9 | 171 | 2/6 | 19.00 |
| Watherston, Noah J | 8 | 25 | 0 | 2 | 144 | 1/9 | 72.00 |
| Watson, Jacob | 7 | 21 | 1 | 2 | 137 | 1/17 | 68.50 |
| Whitaker, Dermot J | 5 | 9 | 0 | 0 | 28 | 0/17 | - |
| White, Ted C | 7 | 16 | 1 | 5 | 82 | 2/2 | 16.40 |
| Whitham, Blake J | 4 | 12 | 0 | 3 | 44 | 1/3 | 14.67 |
| Whitham, Dominic M | 5 | 23 | 2 | 2 | 77 | 1/12 | 38.50 |
| Widt, Lachlan J | 8 | 27 | 0 | 5 | 152 | 1/10 | 30.40 |
| Wilkinson, Hugo | 7 | 21.1 | 0 | 3 | 161 | 1/17 | 53.67 |
| Wilson, Ned G | 5 | 17 | 2 | 8 | 70 | 3/34 | 8.75 |
| Wilton, Thomas J | 12 | 37.5 | 1 | 9 | 241 | 2/15 | 26.78 |
| Wise, Mason E | 7 | 21 | 4 | 4 | 79 | 2/33 | 19.75 |
| Woods, Maxwell G | 5 | 17 | 0 | 2 | 119 | 1/19 | 59.50 |
| Woodward, Owen T | 8 | 17.5 | 0 | 3 | 133 | 1/6 | 44.33 |
| Wren, Liam J | 8 | 23 | 6 | 3 | 85 | 1/1 | 28.33 |
| * | | • | | • | | • | |

PLAYER STATISTICS – JUNIOR GIRLS GRADES

GENERAL NOTES RE STATISTICS, RECORDS & FORMAT

Please note that all tables are based on team abstracts or MyCricket entries submitted by team volunteers.

Care has been taken to publish accurate tables but we apologise for any errors or omissions.

All players are listed by surname in alphabetical order per team. For U8 to U11 players, statistics are not recorded but all players, coaches and managers names are listed in the annual report.

GIRLS COMPETITION PERRY BATTING & FIELDING – VALLEY AZURE (Pathway)

| Player | Matches | Innings | Not Outs | Best Score | Runs | Average | Catches | Stumpings | Run Outs |
|------------------------|---------|---------|-------------|---------------|------|---------|---------|-----------|-------------|
| Barnes, Piper G | 6 | 6 | 2 | 11 | 27 | 6.75 | 0 | 0 | 2 |
| Bhatnagar, Misha F | 7 | 7 | 2 | 19 | 25 | 5.00 | 0 | 0 | 1 |
| Cridland, Robyn A | 7 | 7 | 5 | 21 | 94 | 47.00 | 1 | 0 | 1 |
| Daley, Clare E | 7 | 7 | 5 | 41 | 141 | 70.50 | 1 | 0 | 1 |
| Donaghy-Lowrey, Anna V | 7 | 7 | 1 | 9 | 33 | 5.50 | 3 | 0 | 2 |
| Fasone, Caitlin G | 7 | 6 | 2 | 36 | 63 | 15.75 | 0 | 0 | 0 |
| O'Connell, Sophie A | 5 | 5 | 0 | 16 | 33 | 6.60 | 0 | 0 | 0 |
| Swanepoel, Zoe | 7 | 7 | 0 | 10 | 30 | 4.29 | 1 | 0 | 0 |
| Wallwork, Margot S | 7 | 7 | 5 | 35 | 166 | 83.00 | 1 | 1 | 1 |

GIRLS COMPETITION PERRY BOWLING – VALLEY AZURE (Pathway)

| Player | Matches | Overs | Maidens | Wickets | Runs | Best | Average | | | | | |
|------------------------|---------|-------|---------|---------|------|------|---------|--|--|--|--|--|
| Barnes, Piper G | 6 | 14 | 0 | 3 | 88 | 2/10 | 29.33 | | | | | |
| Bhatnagar, Misha F | 7 | 17 | 0 | 1 | 111 | 1/19 | 111.00 | | | | | |
| Cridland, Robyn A | 7 | 16 | 1 | 3 | 84 | 1/1 | 28.00 | | | | | |
| Daley, Clare E | 7 | 18 | 0 | 4 | 77 | 2/10 | 19.25 | | | | | |
| Donaghy-Lowrey, Anna V | 7 | 16.2 | 1 | 4 | 73 | 2/5 | 18.25 | | | | | |
| Fasone, Caitlin G | 7 | 18 | 2 | 3 | 79 | 2/11 | 26.33 | | | | | |
| O'Connell, Sophie A | 5 | 15 | 4 | 3 | 43 | 1/0 | 14.33 | | | | | |
| Swanepoel, Zoe | 7 | 18 | 2 | 2 | 97 | 1/6 | 48.50 | | | | | |
| Wallwork, Margot S | 7 | 17 | 1 | 6 | 62 | 2/4 | 10.33 | | | | | |

GIRLS COMPETITION - PERRY BATTING & FIELDING – VALLEY SKY (Pathway)

| billing willebing vineter ski (rumway) | | | | | | | | | | | | |
|--|---------|---------|-------------|---------------|------|---------|---------|-----------|-------------|--|--|--|
| Player | Matches | Innings | Not Outs | Best Score | Runs | Average | Catches | Stumpings | Run Outs | | | |
| Brauer, Edie C | 7 | 7 | 2 | 13 | 43 | 8.60 | 0 | 0 | 0 | | | |
| Elliott, Isabella M | 7 | 7 | 3 | 12 | 33 | 8.25 | 0 | 0 | 0 | | | |
| Goslin, Jessie E | 7 | 7 | 2 | 11 | 37 | 7.40 | 0 | 0 | 0 | | | |
| Granger, Luccia V | 6 | 5 | 1 | 8 | 16 | 4.00 | 1 | 0 | 0 | | | |
| Hunter, Saphira R | 7 | 6 | 4 | 10 | 28 | 14.00 | 0 | 0 | 1 | | | |
| Miranda, Isla R | 7 | 7 | 4 | 31 | 57 | 19.00 | 3 | 0 | 1 | | | |
| Siriwardhane, Maya | 6 | 6 | 2 | 14 | 47 | 11.75 | 1 | 0 | 0 | | | |
| Vickery, Minnie M | 7 | 7 | 4 | 20 | 79 | 26.33 | 1 | 0 | 1 | | | |
| Walsh, Kaila R | 7 | 7 | 4 | 31 | 109 | 36.33 | 2 | 0 | 1 | | | |
| Yannarakis, Zoe V | 6 | 6 | 4 | 44 | 115 | 57.50 | 0 | 0 | 1 | | | |

GIRLS COMPETITION - PERRY BOWLING - VALLEY SKY (Pathway)

| Player | Matches | Overs | Maidens | Wickets | Runs | Best | Average |
|---------------------|---------|-------|---------|---------|------|------|---------|
| Brauer, Edie C | 7 | 19 | 2 | 2 | 53 | 1/7 | 26.50 |
| Elliott, Isabella M | 7 | 19 | 0 | 2 | 119 | 1/13 | 59.50 |
| Goslin, Jessie E | 7 | 18 | 0 | 3 | 72 | 1/8 | 24.00 |
| Granger, Luccia V | 6 | 14 | 1 | 1 | 50 | 1/6 | 50.00 |
| Hunter, Saphira R | 7 | 17 | 0 | 1 | 63 | 1/15 | 63.00 |
| Miranda, Isla R | 7 | 18 | 0 | 0 | 78 | 0/4 | - |
| Siriwardhane, Maya | 6 | 14.4 | 1 | 3 | 49 | 1/5 | 16.33 |
| Vickery, Minnie M | 7 | 17 | 2 | 2 | 56 | 1/4 | 28.00 |
| Walsh, Kaila R | 7 | 18 | 5 | 5 | 34 | 2/0 | 6.80 |
| Yannarakis, Zoe V | 6 | 15 | 4 | 2 | 39 | 1/1 | 19.50 |

GIRLS COMPETITION - PERRY BATTING & FIELDING - VALLEY SKY (Development)

| Player | Matches | Innings | Not Outs | Best Score | Runs | Average | Catches | Stumpings | Run Outs |
|-----------------------|---------|---------|-------------|---------------|------|---------|---------|-----------|-------------|
| Blakemore, Elise G | 2 | 2 | 2 | 18 | 28 | - | 0 | 0 | 0 |
| Collins, Madeleine R | 2 | 2 | 1 | 14 | 25 | 25.00 | 0 | 0 | 0 |
| Daniel, Cate J | 1 | 1 | 0 | 13 | 13 | 13.00 | 0 | 0 | 0 |
| Fuller, Bethan G | 2 | 2 | 2 | 9 | 15 | - | 0 | 0 | 0 |
| Kirk, Clara | 2 | 2 | 2 | 25 | 33 | - | 0 | 0 | 1 |
| Millhouse, Jemima G | 1 | 1 | 1 | 9 | 9 | - | 0 | 0 | 1 |
| O'Connell, Georgina L | 2 | 2 | 2 | 12 | 19 | - | 0 | 0 | 0 |
| Richmond, Luella | 2 | 2 | 2 | 17 | 29 | - | 0 | 0 | 1 |

GIRLS COMPETITION - PERRY BOWLING – VALLEY SKY (Development)

| Player | Matches | Overs | Maidens | Wickets | Runs | Best | Average |
|-----------------------|---------|-------|---------|---------|------|------|---------|
| Blakemore, Elise G | 2 | 5 | 0 | 0 | 17 | 0/5 | • |
| Collins, Madeleine R | 2 | 6 | 0 | 2 | 29 | 2/13 | 14.50 |
| Daniel, Cate J | 1 | 3 | 0 | 0 | 7 | 0/7 | |
| Fuller, Bethan G | 2 | 6 | 0 | 2 | 24 | 2/7 | 12.00 |
| Kirk, Clara | 2 | 6 | 0 | 0 | 15 | 0/6 | |
| Millhouse, Jemima G | 1 | 2 | 0 | 0 | 7 | 0/7 | |
| O'Connell, Georgina L | 2 | 6 | 0 | 0 | 27 | 0/10 | - |
| Richmond, Luella | 2 | 6 | 0 | 5 | 20 | 3/11 | 4.00 |

GIRLS COMPETITION - PERRY

BATTING & FIELDING – VALLEY RUBY (Development)

| Player | Matches | Innings | Not Outs | Best Score | Runs | Average | Catches | Stumpings | Run Outs |
|-----------------------------|---------|---------|-------------|---------------|------|---------|---------|-----------|-------------|
| Eckhardt- Benzie, Mikaela S | 4 | 4 | 1 | 17 | 38 | 12.67 | 0 | 0 | 0 |
| Hart, Saphira J | 2 | 1 | 0 | 4 | 4 | 4.00 | 0 | 0 | 0 |
| Hixon, Mia G | 5 | 4 | 4 | 10 | 29 | - | 0 | 0 | 1 |
| Logan, Abby F | 7 | 7 | 3 | 38 | 123 | 30.75 | 0 | 0 | 0 |
| Logan, Jessica M | 7 | 7 | 4 | 36 | 93 | 31.00 | 0 | 0 | 0 |
| McGown, Amira J | 5 | 4 | 3 | 28 | 80 | 80.00 | 0 | 0 | 0 |
| Royce, Ishika R | 7 | 7 | 3 | 24 | 91 | 22.75 | 0 | 0 | 0 |
| Smith, Abigail C | 5 | 5 | 2 | 15 | 49 | 16.33 | 0 | 0 | 0 |

GIRLS COMPETITION - PERRY BOWLING - VALLEY RUBY (Development)

| Player | Matches | Overs | Maidens | Wickets | Runs | Best | Average |
|-----------------------------|---------|-------|---------|---------|------|------|---------|
| Eckhardt- Benzie, Mikaela S | 4 | 12 | 0 | 1 | 71 | 1/14 | 71.00 |
| Hart, Saphira J | 2 | 3 | 0 | 0 | 9 | - | - |
| Hixon, Mia G | 5 | 14 | 0 | 0 | 54 | 0/7 | - |
| Logan, Abby F | 7 | 21 | 0 | 8 | 82 | 3/12 | 10.25 |
| Logan, Jessica M | 7 | 9 | 7 | 1 | 24 | 1/3 | 24.00 |
| McGown, Amira J | 5 | 7.2 | 0 | 0 | 46 | 0/5 | - |
| Royce, Ishika R | 7 | 22 | 14 | 3 | 72 | 2/13 | 24.00 |
| Smith, Abigail C | 5 | 13.1 | 14 | 2 | 100 | 1/16 | 50.00 |

GIRLS DEVELOPMENT COMPETITION BATTING & FIELDING – VALLEY RUBY

| Player | Matches | Innings | Not Outs | Best Score | Runs | Average | Catches | Stumpings | Run Outs |
|-----------------------------|---------|---------|-------------|---------------|------|---------|---------|-----------|-------------|
| Eckhardt- Benzie, Mikaela S | 4 | 4 | 4 | 14 | 43 | - | 0 | 0 | 2 |
| Hart, Saphira J | 4 | 4 | 4 | 8 | 28 | - | 0 | 0 | 0 |
| Hixon, Mia G | 8 | 8 | 8 | 9 | 45 | - | 0 | 0 | 0 |
| Logan, Abby F | 8 | 8 | 8 | 29 | 115 | - | 0 | 0 | 1 |
| Logan, Jessica M | 8 | 8 | 8 | 20 | 96 | - | 1 | 0 | 1 |
| McGown, Amira J | 8 | 8 | 8 | 21 | 117 | - | 1 | 0 | 1 |
| Rose, Emily V | 7 | 7 | 7 | 14 | 67 | - | 1 | 0 | 3 |
| Royce, Ishika R | 7 | 7 | 7 | 27 | 99 | - | 0 | 0 | 0 |
| Smith, Abigail C | 8 | 8 | 8 | 13 | 78 | - | 0 | 0 | 1 |

GIRLS DEVELOPMENT COMPETITION BOWLING – VALLEY RUBY

| Player | Matches | Overs | Maidens | Wickets | Runs | Best | Average |
|-----------------------------|---------|-------|---------|---------|------|------|---------|
| Eckhardt- Benzie, Mikaela S | 4 | 9 | 0 | 2 | 49 | 1/6 | 24.50 |
| Hart, Saphira J | 4 | 9 | 2 | 2 | 29 | 1/9 | 14.50 |
| Hixon, Mia G | 8 | 17 | 0 | 1 | 73 | 1/7 | 73.00 |
| Logan, Abby F | 8 | 19.1 | 0 | 4 | 86 | 2/13 | 21.50 |
| Logan, Jessica M | 8 | 17 | 2 | 4 | 51 | 2/3 | 12.75 |
| McGown, Amira J | 8 | 18.5 | 0 | 5 | 83 | 1/6 | 16.60 |
| Rose, Emily V | 7 | 18 | 0 | 3 | 78 | 1/6 | 26.00 |
| Royce, Ishika R | 7 | 16 | 2 | 5 | 54 | 2/5 | 10.80 |
| Smith, Abigail C | 8 | 17 | 0 | 1 | 89 | 1/5 | 89.00 |

GIRLS DEVELOPMENT COMPETITION BATTING & FIELDING – VALLEY SKY

| Player | Matches | Innings | Not Outs | Best Score | Runs | Average | Catches | Stumpings | Run Outs |
|-----------------------|---------|---------|-------------|---------------|------|---------|---------|-----------|-------------|
| Blakemore, Elise G | 1 | 1 | 1 | 10 | 10 | ı | 0 | 0 | 0 |
| Collins, Madeleine R | 1 | 1 | 1 | 3 | 3 | - | 0 | 0 | 0 |
| Daniel, Cate J | 1 | 1 | 1 | 1 | 1 | | 0 | 0 | 0 |
| Fuller, Bethan G | 1 | 1 | 1 | 1 | 1 | ı | 0 | 0 | 0 |
| Kirk, Clara | 1 | 1 | 1 | 6 | 6 | - | 0 | 0 | 0 |
| Millhouse, Jemima G | 1 | 1 | 1 | 3 | 3 | | 0 | 0 | 0 |
| O'Connell, Georgina L | 1 | 1 | 1 | 4 | 4 | ı | 0 | 0 | 0 |

GIRLS DEVELOPMENT COMPETITION BOWLING – VALLEY SKY

| Player | Matches | Overs | Maidens | Wickets | Runs | Best | Average |
|-----------------------|---------|-------|---------|---------|------|------|---------|
| Blakemore, Elise G | 1 | 3 | 0 | 0 | 10 | 0/10 | |
| Collins, Madeleine R | 1 | 3 | 0 | 0 | 14 | 0/14 | |
| Daniel, Cate J | 1 | 3 | 0 | 0 | 6 | 0/6 | |
| Fuller, Bethan G | 1 | 3 | 0 | 0 | 15 | 0/15 | |
| Kirk, Clara | 1 | 3 | 0 | 0 | 6 | 0/6 | |
| Millhouse, Jemima G | 1 | 2 | 0 | 0 | 11 | 0/11 | |
| O'Connell, Georgina L | 1 | 3 | 0 | 0 | 11 | 0/11 | |

GIRLS PATHWAY COMPETITION BATTING & FIELDING – VALLEY AZURE

| Player | Matches | Innings | Not Outs | Best Score | Runs | Average | Catches | Stumpings | Run Outs |
|------------------------|---------|---------|-------------|---------------|------|---------|---------|-----------|-------------|
| Barnes, Piper G | 6 | 6 | 2 | 8 | 16 | 4.00 | 0 | 0 | 0 |
| Bhatnagar, Misha F | 7 | 7 | 1 | 12 | 31 | 5.17 | 0 | 0 | 0 |
| Cridland, Robyn A | 5 | 5 | 3 | 11 | 26 | 13.00 | 0 | 0 | 1 |
| Daley, Clare E | 7 | 7 | 1 | 30 | 69 | 11.50 | 2 | 0 | 0 |
| Donaghy-Lowrey, Anna V | 7 | 6 | 3 | 24 | 69 | 23.00 | 0 | 0 | 0 |
| Fasone, Caitlin G | 7 | 7 | 4 | 17 | 61 | 20.33 | 0 | 0 | 0 |
| Kayra, Ava A | 7 | 7 | 3 | 11 | 21 | 5.25 | 3 | 0 | 0 |
| O'Connell, Sophie A | 6 | 6 | 3 | 16 | 51 | 17.00 | 1 | 0 | 0 |
| Swanepoel, Zoe | 7 | 7 | 2 | 12 | 40 | 8.00 | 0 | 0 | 0 |
| Wallwork, Margot S | 7 | 7 | 5 | 52 | 128 | 64.00 | 2 | 0 | 0 |

GIRLS PATHWAY COMPETITION BOWLING – VALLEY AZURE

| Player | Matches | Overs | Maidens | Wickets | Runs | Best | Average |
|------------------------|---------|-------|---------|---------|------|------|---------|
| Barnes, Piper G | 6 | 16 | 0 | 1 | 61 | 1/13 | 61.00 |
| Bhatnagar, Misha F | 7 | 21 | 0 | 2 | 114 | 2/16 | 57.00 |
| Cridland, Robyn A | 5 | 11 | 0 | 1 | 79 | 1/8 | 79.00 |
| Daley, Clare E | 7 | 24 | 1 | 11 | 90 | 3/10 | 8.18 |
| Donaghy-Lowrey, Anna V | 7 | 18 | 0 | 2 | 71 | 1/7 | 35.50 |
| Fasone, Caitlin G | 7 | 14 | 0 | 0 | 70 | 0/3 | - |
| Kayra, Ava A | 7 | 16 | 0 | 2 | 92 | 1/15 | 46.00 |
| O'Connell, Sophie A | 6 | 20.1 | 2 | 7 | 65 | 3/13 | 9.29 |
| Swanepoel, Zoe | 7 | 17 | 1 | 2 | 101 | 1/11 | 50.50 |
| Wallwork, Margot S | 7 | 23 | 2 | 3 | 99 | 1/6 | 33.00 |

GIRLS PATHWAY COMPETITION BATTING & FIELDING – VALLEY SKY

| Player | Matches | Innings | Not Outs | Best Score | Runs | Average | Catches | Stumpings | Run Outs |
|---------------------|---------|---------|-------------|---------------|------|---------|---------|-----------|-------------|
| Bloomer, Annecy J | 7 | 7 | 4 | 20 | 57 | 19.00 | 1 | 0 | 0 |
| Brauer, Edie C | 7 | 7 | 3 | 19 | 60 | 15.00 | 0 | 0 | 0 |
| Elliott, Isabella M | 6 | 6 | 3 | 12 | 37 | 12.33 | 0 | 0 | 0 |
| Goslin, Jessie E | 7 | 7 | 2 | 15 | 41 | 8.20 | 1 | 0 | 0 |
| Granger, Luccia V | 5 | 5 | 3 | 20 | 60 | 30.00 | 0 | 0 | 0 |
| Hunter, Saphira R | 7 | 7 | 6 | 15 | 36 | 36.00 | 1 | 0 | 1 |
| Miranda, Isla R | 7 | 7 | 3 | 11 | 41 | 10.25 | 0 | 0 | 0 |
| Siriwardhane, Maya | 7 | 7 | 2 | 11 | 28 | 5.60 | 1 | 0 | 2 |
| Vickery, Minnie M | 7 | 7 | 5 | 31 | 125 | 62.50 | 1 | 0 | 1 |
| Walsh, Kaila R | 7 | 7 | 6 | 64 | 204 | 204.00 | 0 | 0 | 1 |
| Yannarakis, Zoe V | 6 | 6 | 2 | 50 | 99 | 24.75 | 2 | 0 | 0 |

GIRLS PATHWAY COMPETITION BOWLING – VALLEY SKY

| Player | Matches | Overs | Maidens | Wickets | Runs | Best | Average |
|---------------------|---------|-------|---------|---------|------|------|---------|
| Bloomer, Annecy J | 7 | 16 | 2 | 6 | 68 | 2/7 | 11.33 |
| Brauer, Edie C | 7 | 18 | 2 | 2 | 86 | 1/4 | 43.00 |
| Elliott, Isabella M | 6 | 15.4 | 0 | 4 | 118 | 2/11 | 29.50 |
| Goslin, Jessie E | 7 | 14 | 1 | 0 | 85 | 0/4 | - |
| Granger, Luccia V | 5 | 15 | 3 | 4 | 58 | 2/6 | 14.50 |
| Hunter, Saphira R | 7 | 19.1 | 2 | 5 | 107 | 2/2 | 21.40 |
| Miranda, Isla R | 7 | 13.4 | 0 | 3 | 81 | 2/10 | 27.00 |
| Siriwardhane, Maya | 7 | 14 | 0 | 1 | 73 | 1/8 | 73.00 |
| Vickery, Minnie M | 7 | 17 | 2 | 1 | 54 | 1/6 | 54.00 |
| Walsh, Kaila R | 7 | 18.1 | 1 | 9 | 99 | 3/14 | 11.00 |
| Yannarakis, Zoe V | 6 | 13 | 1 | 1 | 69 | 1/24 | 69.00 |

HARRIS SHIELD - BATTING & FIELDING

| Player | Matches | Innings | Not Outs | Best Score | Runs | Average | Catches | Stumpings | Run Outs |
|--------------------|---------|---------|-------------|---------------|------|---------|---------|-----------|-------------|
| Dale, Chelsea L | 13 | 12 | 8 | 48 | 244 | 61.00 | 6 | 0 | 1 |
| Daley, Clare E | 5 | 5 | 3 | 4 | 15 | 7.50 | 0 | 0 | 0 |
| Donohue, Ophelia J | 12 | 8 | 3 | 10 | 35 | 7.00 | 0 | 0 | 4 |
| Ferguson, Mia | 6 | 4 | 3 | 5 | 11 | 11.00 | 1 | 0 | 0 |
| Hoe, Lilly G | 11 | 7 | 6 | 16 | 45 | 45.00 | 4 | 0 | 1 |
| King, Grace E | 11 | 9 | 3 | 29 | 78 | 13.00 | 8 | 0 | 3 |
| Laing, Madison E | 14 | 12 | 8 | 27 | 129 | 32.25 | 4 | 0 | 3 |
| Messer, Abigail K | 14 | 11 | 5 | 16 | 48 | 8.00 | 1 | 0 | 4 |
| Pope, Hayley J | 8 | 7 | 3 | 6 | 17 | 4.25 | 0 | 0 | 1 |
| Rosengren, Lilly M | 9 | 8 | 6 | 22 | 82 | 41.00 | 2 | 0 | 1 |
| Swanepoel, Emma | 9 | 7 | 4 | 18 | 55 | 18.33 | 8 | 0 | 1 |
| Tinetti, Alyssa L | 8 | 7 | 5 | 33 | 89 | 44.50 | 1 | 0 | 1 |
| Wallwork, Margot S | 6 | 5 | 2 | 7 | 23 | 7.67 | 1 | 0 | 0 |
| Walsh, Kaila R | 5 | 3 | 1 | 11 | 12 | 6.00 | 1 | 0 | 0 |

HARRIS SHIELD - BOWLING

| Player | Matches | Overs | Maidens | Wickets | Runs | Best | Average |
|--------------------|---------|-------|---------|---------|------|------|---------|
| Dale, Chelsea L | 13 | 31 | 2 | 9 | 104 | 2/7 | 11.56 |
| Daley, Clare E | 5 | 11 | 0 | 2 | 57 | 1/9 | 28.50 |
| Donohue, Ophelia J | 12 | 19 | 0 | 4 | 105 | 2/7 | 26.25 |
| Ferguson, Mia | 6 | 16 | 1 | 5 | 75 | 2/0 | 15.00 |
| Hoe, Lilly G | 11 | 18.4 | 0 | 4 | 86 | 2/7 | 21.50 |
| Laing, Madison E | 14 | 21.2 | 5 | 5 | 99 | 2/0 | 19.80 |
| Messer, Abigail K | 14 | 38 | 3 | 10 | 173 | 2/1 | 17.30 |
| Pope, Hayley J | 8 | 13.2 | 0 | 5 | 71 | 2/5 | 14.20 |
| Rosengren, Lilly M | 9 | 10 | 0 | 1 | 73 | 1/4 | 73.00 |
| Swanepoel, Emma | 9 | 19 | 1 | 5 | 122 | 2/12 | 24.40 |
| Tinetti, Alyssa L | 8 | 23 | 3 | 4 | 95 | 1/7 | 23.75 |
| Wallwork, Margot S | 6 | 11.1 | 1 | 7 | 75 | 3/23 | 10.71 |
| Walsh, Kaila R | 5 | 6.5 | 0 | 3 | 49 | 3/19 | 16.33 |

UNDER 12 TO OPEN (U17) INDIVIDUAL TROPHIES

MOST RUNS

| Age Group | Player Name | Total Runs | High Score |
|--------------------|----------------|------------|------------|
| Open | William Tozer | 329 | 91* |
| U15 | Jack Mercer | 253 | 104* |
| U14 | Joel Colen | 362 | 60* |
| U13 | Aidan Schimke | 253 | 109 |
| U12 | Jackson Davies | 355 | 58* |
| Girls Competitions | Kaila Walsh | 313 | 64* |

MOST WICKETS

| Age Group | Player Name | Total Wickets | Best |
|--------------------|-----------------|---------------|------|
| Open | Riley Roberts | 16 | 3/33 |
| U15 | Gilbert Kershaw | 13 | 2/9 |
| U15 | Darren Roberts | 13 | 3/22 |
| U13 | Adam Murphy | 13 | 2/4 |
| U13 | Joseph Gall | 13 | 3/17 |
| U12 | Edward Bryce | 16 | 3/36 |
| U12 | Jack Easter | 16 | 4/4 |
| U14 | Abigail Messer | 14 | 3/5 |
| Girls Competitions | Clare Daley | 15 | 3/10 |

MOST DISMISSALS

| Age Group | Player Name | Total Dismissals |
|--------------------|-----------------|-------------------------------|
| Open | Cooper Lush | 20 (17 catches & 3 stumpings) |
| U15 | Elliott Gillman | 11 (7 catches & 4 stumpings) |
| U14 | Thomas Ianna | 11 (9 catches & 2 stumpings) |
| U13 | Aidan Schimke | 14 catches |
| U12 | James Martin | 13 catches |
| Girls Competitions | Margot Wallwork | 4 (3 catches & 1 stumping) |



Jack Watson after scoring a century from 60 balls for U15 White at Ashgrove 3.

Team Best & Fairest Most Improved Open Blue Michael Garske Oliver Gordon Open Gold Cooper Lush Tasmin Gandhi Open Gold Hayden Jones Gilbert Baseley Open Grey Morgan Jury Jack Horton Will Tozer Open Maroons Mitchell Bellamy Open Orange Matt Nisbett Matt Rowston Open White Rylan Holding Sid Trevaskis U12 Silver Parth Thakre Regan Griffith Jack Easter U12 Amber Pat Easter U12 Black Jacob Cox Oscar Malouf U12 Gold Isaac Nicholson Tom Cocker U12 Green Rory Lee-Archer Noah Watherston U12 Grey Harry McDonald Ethan Jeremijenko U12 Maroon Isaac Mastenbroek Oliver Elphinston U12 Navy Heath Mayor Jacob Petherick Mustafa Fareed James Stute U12 Orange U12 Purple Luca Brown Alex Ainsworth U12 Yellow Angus Phillips Max Gorham U13 Amber George Hooper Blake Guest Jensen Bartlett U13 Aqua Ben Fernan U13 Azure Margot Wallwork Zoe Swanepoel U13 Gold Jack Fried Rohan Dewar U13 Grey Thomas Caristo Kobe Nixon U13 Grey Aidan Schimke Adam Murphy U13 Maroon Declan Spain Cameron Stalley U13 Navy Curtis Cuddihy Angus Watt U13 Red Archie Waller Charlie Dyson U13 Silver Remi Sakzewski Josh Steel U13 Sky Kaila Walsh Maya Siriwardhane U13 White Adam Johansen Henry Germon U13 Yellow Siddarth Koganti Aiden Grady **Hugh Clementson** Max Woolley U14 Aqua U14 Blue Lachlan McKenzie Jude Dearling U14 Gold Aadya Wadhwani Vrish Shah U14 Gold Archer Tallon Harry Colen U14 Green Balthazar Basha Matthew Murdoch Andrew Cavanagh Om Thaker U14 Maroon U14 Purple Joel Colen Connor Kerton U14 White Abi Messer Emma Swanepoel U15 Blue Luke Telford Sebastian Hazzard U15 Gold Joseph Murphy Benji Blaszczyk U15 Green Gilbert Kershaw Oliver Salmon U15 Grey Preston Lovell Patrick Anderson U15 Navy Jack Mercer James Worthley U15 White Jack Watson Cam McPhee

U8 – U11 MODIFIED RULES PLAYER, COACH & MANAGER LISTS

15 Under 11 Teams, 12 Under 10 Teams, 16 Under 9 Teams, 6 Under 8 Teams = 49 teams

UNDER 11 AMBER

UNDER 11 AQUA UNDER 11 BLACK (Pre-Xmas)

| CINDER II ANIDER | | CNDER II BLACK (I IC-Amas) |
|--|--|--|
| Player Name | Player Name | Player Name |
| Zachary Tallis | William Durkin | Harry Baulch |
| HT Miller | Hunter Kayra | Christian Huffels |
| Cooper Emmerson | Aiden Hatte | Harry Moy |
| Riley O'Shea | Lincoln Hughes | George Marshall |
| Hugo Mail | Joseph Howes | Alfie Percy |
| Leo Simmons | Harry Heather | Fintan Donaghy-Bracken |
| Sonny Taylforth | Andrew Martin | Lewis Cane |
| Dylan Reid | Krishav Shelat | Jack Robertson |
| Coach: Rory O'Shea | Coach: James Durkin | Coach: Justin Baulch |
| Manager: Franki Simmons | Manager: Justin Howes | Manager: Jacqui Baulch |
| Training of the Training States of the State | Trianager Casam 210 (10) | Transger t onequi 2 union |
| UNDER 11 BLUE | UNDER 11 BROWN | UNDER 11 GOLD |
| Player Name | Player Name | Player Name |
| Melcalm Burson-Gray | Ethan Swart | Samuel Greig |
| William Davies | Keegan Swart | Hamish Gordon |
| | | |
| Sebastian Peach | Angus Burton | Johnny Dyson |
| Joe Connolly Archie Jenkins | Jack Hamilton | Theo Oxenham |
| | William Archibald | Samuel Taylor |
| Navraj Shah | Madhuram Sharma | Angus Steel |
| | Dylan Gordon | Nicholas Rosenthal |
| | | Oscar Broad |
| | | Tyler Norton |
| Coach: Gavin Peach | Coach: Simon Archibald | Coach: Damien Greig |
| Manager: Matt Castley | Manager: Carolyn Burton | Manager: Brett Rosenthal |
| | | |
| | | |
| | | |
| UNDER 11 GREEN | UNDER 11 GREY | UNDER 11 NAVY |
| UNDER 11 GREEN Player Name | UNDER 11 GREY Player Name | UNDER 11 NAVY Player Name |
| | | |
| Player Name | Player Name | Player Name |
| Player Name Hayden Ballinger | Player Name Luke Bridges | Player Name Morgan Clare |
| Player Name Hayden Ballinger Samuel Bennett Leo Carroll | Player Name Luke Bridges Luke Collins | Player Name Morgan Clare Manan Patel |
| Player Name Hayden Ballinger Samuel Bennett | Player Name Luke Bridges Luke Collins Patrick Falk | Player Name Morgan Clare Manan Patel Harry Moore Lewis Gatland |
| Player Name Hayden Ballinger Samuel Bennett Leo Carroll Harry Barton Dominic Masci | Player Name Luke Bridges Luke Collins Patrick Falk Alexander Howell James Hulme | Player Name Morgan Clare Manan Patel Harry Moore Lewis Gatland Flynn Guest |
| Player Name Hayden Ballinger Samuel Bennett Leo Carroll Harry Barton Dominic Masci Tyson Crowley | Player Name Luke Bridges Luke Collins Patrick Falk Alexander Howell James Hulme Harrison Evans | Player Name Morgan Clare Manan Patel Harry Moore Lewis Gatland Flynn Guest Keeley Robinson |
| Player Name Hayden Ballinger Samuel Bennett Leo Carroll Harry Barton Dominic Masci Tyson Crowley Henry Victorsen | Player Name Luke Bridges Luke Collins Patrick Falk Alexander Howell James Hulme Harrison Evans Shrivant Malviya | Player Name Morgan Clare Manan Patel Harry Moore Lewis Gatland Flynn Guest Keeley Robinson Henry Fletcher |
| Player Name Hayden Ballinger Samuel Bennett Leo Carroll Harry Barton Dominic Masci Tyson Crowley Henry Victorsen Mitchell Nowlan | Player Name Luke Bridges Luke Collins Patrick Falk Alexander Howell James Hulme Harrison Evans | Player Name Morgan Clare Manan Patel Harry Moore Lewis Gatland Flynn Guest Keeley Robinson |
| Player Name Hayden Ballinger Samuel Bennett Leo Carroll Harry Barton Dominic Masci Tyson Crowley Henry Victorsen Mitchell Nowlan Coach: Jason Nowlan | Player Name Luke Bridges Luke Collins Patrick Falk Alexander Howell James Hulme Harrison Evans Shrivant Malviya Zachary North Coach: Gareth Collins | Player Name Morgan Clare Manan Patel Harry Moore Lewis Gatland Flynn Guest Keeley Robinson Henry Fletcher Joshua Rivera Coach: Jared Robinson |
| Player Name Hayden Ballinger Samuel Bennett Leo Carroll Harry Barton Dominic Masci Tyson Crowley Henry Victorsen Mitchell Nowlan | Player Name Luke Bridges Luke Collins Patrick Falk Alexander Howell James Hulme Harrison Evans Shrivant Malviya Zachary North | Player Name Morgan Clare Manan Patel Harry Moore Lewis Gatland Flynn Guest Keeley Robinson Henry Fletcher Joshua Rivera |
| Player Name Hayden Ballinger Samuel Bennett Leo Carroll Harry Barton Dominic Masci Tyson Crowley Henry Victorsen Mitchell Nowlan Coach: Jason Nowlan Manager: Marco Masci | Player Name Luke Bridges Luke Collins Patrick Falk Alexander Howell James Hulme Harrison Evans Shrivant Malviya Zachary North Coach: Gareth Collins Manager: Katie Bridges | Player Name Morgan Clare Manan Patel Harry Moore Lewis Gatland Flynn Guest Keeley Robinson Henry Fletcher Joshua Rivera Coach: Jared Robinson Manager: Tiby Irani |
| Player Name Hayden Ballinger Samuel Bennett Leo Carroll Harry Barton Dominic Masci Tyson Crowley Henry Victorsen Mitchell Nowlan Coach: Jason Nowlan Manager: Marco Masci UNDER 11 ORANGE (Pre-Xmas) | Player Name Luke Bridges Luke Collins Patrick Falk Alexander Howell James Hulme Harrison Evans Shrivant Malviya Zachary North Coach: Gareth Collins Manager: Katie Bridges UNDER 11 PURPLE | Player Name Morgan Clare Manan Patel Harry Moore Lewis Gatland Flynn Guest Keeley Robinson Henry Fletcher Joshua Rivera Coach: Jared Robinson Manager: Tiby Irani UNDER 11 RED (Pre-Xmas) |
| Player Name Hayden Ballinger Samuel Bennett Leo Carroll Harry Barton Dominic Masci Tyson Crowley Henry Victorsen Mitchell Nowlan Coach: Jason Nowlan Manager: Marco Masci UNDER 11 ORANGE (Pre-Xmas) Player Name | Player Name Luke Bridges Luke Collins Patrick Falk Alexander Howell James Hulme Harrison Evans Shrivant Malviya Zachary North Coach: Gareth Collins Manager: Katie Bridges UNDER 11 PURPLE Player Name | Player Name Morgan Clare Manan Patel Harry Moore Lewis Gatland Flynn Guest Keeley Robinson Henry Fletcher Joshua Rivera Coach: Jared Robinson Manager: Tiby Irani UNDER 11 RED (Pre-Xmas) Player Name |
| Player Name Hayden Ballinger Samuel Bennett Leo Carroll Harry Barton Dominic Masci Tyson Crowley Henry Victorsen Mitchell Nowlan Coach: Jason Nowlan Manager: Marco Masci UNDER 11 ORANGE (Pre-Xmas) Player Name Theo Brown | Player Name Luke Bridges Luke Collins Patrick Falk Alexander Howell James Hulme Harrison Evans Shrivant Malviya Zachary North Coach: Gareth Collins Manager: Katie Bridges UNDER 11 PURPLE Player Name Harrison Smith | Player Name Morgan Clare Manan Patel Harry Moore Lewis Gatland Flynn Guest Keeley Robinson Henry Fletcher Joshua Rivera Coach: Jared Robinson Manager: Tiby Irani UNDER 11 RED (Pre-Xmas) Player Name Flynn Barrett |
| Player Name Hayden Ballinger Samuel Bennett Leo Carroll Harry Barton Dominic Masci Tyson Crowley Henry Victorsen Mitchell Nowlan Coach: Jason Nowlan Manager: Marco Masci UNDER 11 ORANGE (Pre-Xmas) Player Name Theo Brown Lucas Crowley | Player Name Luke Bridges Luke Collins Patrick Falk Alexander Howell James Hulme Harrison Evans Shrivant Malviya Zachary North Coach: Gareth Collins Manager: Katie Bridges UNDER 11 PURPLE Player Name Harrison Smith Mylo Masters | Player Name Morgan Clare Manan Patel Harry Moore Lewis Gatland Flynn Guest Keeley Robinson Henry Fletcher Joshua Rivera Coach: Jared Robinson Manager: Tiby Irani UNDER 11 RED (Pre-Xmas) Player Name Flynn Barrett Jack Carrick |
| Player Name Hayden Ballinger Samuel Bennett Leo Carroll Harry Barton Dominic Masci Tyson Crowley Henry Victorsen Mitchell Nowlan Coach: Jason Nowlan Manager: Marco Masci UNDER 11 ORANGE (Pre-Xmas) Player Name Theo Brown Lucas Crowley George Coulter | Player Name Luke Bridges Luke Collins Patrick Falk Alexander Howell James Hulme Harrison Evans Shrivant Malviya Zachary North Coach: Gareth Collins Manager: Katie Bridges UNDER 11 PURPLE Player Name Harrison Smith Mylo Masters Frederick Hooper | Player Name Morgan Clare Manan Patel Harry Moore Lewis Gatland Flynn Guest Keeley Robinson Henry Fletcher Joshua Rivera Coach: Jared Robinson Manager: Tiby Irani UNDER 11 RED (Pre-Xmas) Player Name Flynn Barrett Jack Carrick Patrick Hambleton |
| Player Name Hayden Ballinger Samuel Bennett Leo Carroll Harry Barton Dominic Masci Tyson Crowley Henry Victorsen Mitchell Nowlan Coach: Jason Nowlan Manager: Marco Masci UNDER 11 ORANGE (Pre-Xmas) Player Name Theo Brown Lucas Crowley George Coulter Edward Sherlock | Player Name Luke Bridges Luke Collins Patrick Falk Alexander Howell James Hulme Harrison Evans Shrivant Malviya Zachary North Coach: Gareth Collins Manager: Katie Bridges UNDER 11 PURPLE Player Name Harrison Smith Mylo Masters Frederick Hooper Zac Moore | Player Name Morgan Clare Manan Patel Harry Moore Lewis Gatland Flynn Guest Keeley Robinson Henry Fletcher Joshua Rivera Coach: Jared Robinson Manager: Tiby Irani UNDER 11 RED (Pre-Xmas) Player Name Flynn Barrett Jack Carrick Patrick Hambleton Tanner MacDonald |
| Player Name Hayden Ballinger Samuel Bennett Leo Carroll Harry Barton Dominic Masci Tyson Crowley Henry Victorsen Mitchell Nowlan Coach: Jason Nowlan Manager: Marco Masci UNDER 11 ORANGE (Pre-Xmas) Player Name Theo Brown Lucas Crowley George Coulter Edward Sherlock Etien Raad | Player Name Luke Bridges Luke Collins Patrick Falk Alexander Howell James Hulme Harrison Evans Shrivant Malviya Zachary North Coach: Gareth Collins Manager: Katie Bridges UNDER 11 PURPLE Player Name Harrison Smith Mylo Masters Frederick Hooper Zac Moore Gavin Hazelwood | Player Name Morgan Clare Manan Patel Harry Moore Lewis Gatland Flynn Guest Keeley Robinson Henry Fletcher Joshua Rivera Coach: Jared Robinson Manager: Tiby Irani UNDER 11 RED (Pre-Xmas) Player Name Flynn Barrett Jack Carrick Patrick Hambleton Tanner MacDonald Owen Ambrose |
| Player Name Hayden Ballinger Samuel Bennett Leo Carroll Harry Barton Dominic Masci Tyson Crowley Henry Victorsen Mitchell Nowlan Coach: Jason Nowlan Manager: Marco Masci UNDER 11 ORANGE (Pre-Xmas) Player Name Theo Brown Lucas Crowley George Coulter Edward Sherlock | Player Name Luke Bridges Luke Collins Patrick Falk Alexander Howell James Hulme Harrison Evans Shrivant Malviya Zachary North Coach: Gareth Collins Manager: Katie Bridges UNDER 11 PURPLE Player Name Harrison Smith Mylo Masters Frederick Hooper Zac Moore Gavin Hazelwood Albert Richter | Player Name Morgan Clare Manan Patel Harry Moore Lewis Gatland Flynn Guest Keeley Robinson Henry Fletcher Joshua Rivera Coach: Jared Robinson Manager: Tiby Irani UNDER 11 RED (Pre-Xmas) Player Name Flynn Barrett Jack Carrick Patrick Hambleton Tanner MacDonald Owen Ambrose Danny Carey |
| Player Name Hayden Ballinger Samuel Bennett Leo Carroll Harry Barton Dominic Masci Tyson Crowley Henry Victorsen Mitchell Nowlan Coach: Jason Nowlan Manager: Marco Masci UNDER 11 ORANGE (Pre-Xmas) Player Name Theo Brown Lucas Crowley George Coulter Edward Sherlock Etien Raad | Player Name Luke Bridges Luke Collins Patrick Falk Alexander Howell James Hulme Harrison Evans Shrivant Malviya Zachary North Coach: Gareth Collins Manager: Katie Bridges UNDER 11 PURPLE Player Name Harrison Smith Mylo Masters Frederick Hooper Zac Moore Gavin Hazelwood | Player Name Morgan Clare Manan Patel Harry Moore Lewis Gatland Flynn Guest Keeley Robinson Henry Fletcher Joshua Rivera Coach: Jared Robinson Manager: Tiby Irani UNDER 11 RED (Pre-Xmas) Player Name Flynn Barrett Jack Carrick Patrick Hambleton Tanner MacDonald Owen Ambrose |
| Player Name Hayden Ballinger Samuel Bennett Leo Carroll Harry Barton Dominic Masci Tyson Crowley Henry Victorsen Mitchell Nowlan Coach: Jason Nowlan Manager: Marco Masci UNDER 11 ORANGE (Pre-Xmas) Player Name Theo Brown Lucas Crowley George Coulter Edward Sherlock Etien Raad | Player Name Luke Bridges Luke Collins Patrick Falk Alexander Howell James Hulme Harrison Evans Shrivant Malviya Zachary North Coach: Gareth Collins Manager: Katie Bridges UNDER 11 PURPLE Player Name Harrison Smith Mylo Masters Frederick Hooper Zac Moore Gavin Hazelwood Albert Richter | Player Name Morgan Clare Manan Patel Harry Moore Lewis Gatland Flynn Guest Keeley Robinson Henry Fletcher Joshua Rivera Coach: Jared Robinson Manager: Tiby Irani UNDER 11 RED (Pre-Xmas) Player Name Flynn Barrett Jack Carrick Patrick Hambleton Tanner MacDonald Owen Ambrose Danny Carey |
| Player Name Hayden Ballinger Samuel Bennett Leo Carroll Harry Barton Dominic Masci Tyson Crowley Henry Victorsen Mitchell Nowlan Coach: Jason Nowlan Manager: Marco Masci UNDER 11 ORANGE (Pre-Xmas) Player Name Theo Brown Lucas Crowley George Coulter Edward Sherlock Etien Raad | Player Name Luke Bridges Luke Collins Patrick Falk Alexander Howell James Hulme Harrison Evans Shrivant Malviya Zachary North Coach: Gareth Collins Manager: Katie Bridges UNDER 11 PURPLE Player Name Harrison Smith Mylo Masters Frederick Hooper Zac Moore Gavin Hazelwood Albert Richter Archie Richter | Player Name Morgan Clare Manan Patel Harry Moore Lewis Gatland Flynn Guest Keeley Robinson Henry Fletcher Joshua Rivera Coach: Jared Robinson Manager: Tiby Irani UNDER 11 RED (Pre-Xmas) Player Name Flynn Barrett Jack Carrick Patrick Hambleton Tanner MacDonald Owen Ambrose Danny Carey Edward Heenan |
| Player Name Hayden Ballinger Samuel Bennett Leo Carroll Harry Barton Dominic Masci Tyson Crowley Henry Victorsen Mitchell Nowlan Coach: Jason Nowlan Manager: Marco Masci UNDER 11 ORANGE (Pre-Xmas) Player Name Theo Brown Lucas Crowley George Coulter Edward Sherlock Etien Raad | Player Name Luke Bridges Luke Collins Patrick Falk Alexander Howell James Hulme Harrison Evans Shrivant Malviya Zachary North Coach: Gareth Collins Manager: Katie Bridges UNDER 11 PURPLE Player Name Harrison Smith Mylo Masters Frederick Hooper Zac Moore Gavin Hazelwood Albert Richter Archie Richter | Player Name Morgan Clare Manan Patel Harry Moore Lewis Gatland Flynn Guest Keeley Robinson Henry Fletcher Joshua Rivera Coach: Jared Robinson Manager: Tiby Irani UNDER 11 RED (Pre-Xmas) Player Name Flynn Barrett Jack Carrick Patrick Hambleton Tanner MacDonald Owen Ambrose Danny Carey Edward Heenan |
| Player Name Hayden Ballinger Samuel Bennett Leo Carroll Harry Barton Dominic Masci Tyson Crowley Henry Victorsen Mitchell Nowlan Coach: Jason Nowlan Manager: Marco Masci UNDER 11 ORANGE (Pre-Xmas) Player Name Theo Brown Lucas Crowley George Coulter Edward Sherlock Etien Raad Vincent Sedawie | Player Name Luke Bridges Luke Collins Patrick Falk Alexander Howell James Hulme Harrison Evans Shrivant Malviya Zachary North Coach: Gareth Collins Manager: Katie Bridges UNDER 11 PURPLE Player Name Harrison Smith Mylo Masters Frederick Hooper Zac Moore Gavin Hazelwood Albert Richter Archie Richter | Player Name Morgan Clare Manan Patel Harry Moore Lewis Gatland Flynn Guest Keeley Robinson Henry Fletcher Joshua Rivera Coach: Jared Robinson Manager: Tiby Irani UNDER 11 RED (Pre-Xmas) Player Name Flynn Barrett Jack Carrick Patrick Hambleton Tanner MacDonald Owen Ambrose Danny Carey Edward Heenan Cameron Cleary |
| Player Name Hayden Ballinger Samuel Bennett Leo Carroll Harry Barton Dominic Masci Tyson Crowley Henry Victorsen Mitchell Nowlan Coach: Jason Nowlan Manager: Marco Masci UNDER 11 ORANGE (Pre-Xmas) Player Name Theo Brown Lucas Crowley George Coulter Edward Sherlock Etien Raad Vincent Sedawie Coach: Nick Brown | Player Name Luke Bridges Luke Collins Patrick Falk Alexander Howell James Hulme Harrison Evans Shrivant Malviya Zachary North Coach: Gareth Collins Manager: Katie Bridges UNDER 11 PURPLE Player Name Harrison Smith Mylo Masters Frederick Hooper Zac Moore Gavin Hazelwood Albert Richter Archie Richter Thomas Quinn | Player Name Morgan Clare Manan Patel Harry Moore Lewis Gatland Flynn Guest Keeley Robinson Henry Fletcher Joshua Rivera Coach: Jared Robinson Manager: Tiby Irani UNDER 11 RED (Pre-Xmas) Player Name Flynn Barrett Jack Carrick Patrick Hambleton Tanner MacDonald Owen Ambrose Danny Carey Edward Heenan Cameron Cleary Coach: Simon Hambleton |

IINDED 11 CII VED (Dro Vmoc)

| UNDER 11 SILVER (Pre-Xmas) |
|----------------------------|
| Player Name |
| Henry Mackay |
| Fred Little |
| Leo O'Rourke |
| Oliver De Cruz |
| Oscar Chapman |
| Harry Payne |
| Beau Frisch |
| |
| |
| Coach: Robert Mackay |
| Managani Karin Erigah |

UNDER 10 AMBER (Pre-Xmas)

UNDER 11 WHITE (Pre-Xmas)

| UNDER 11 WHITE (Fre-Ailias) |
|-----------------------------|
| Player Name |
| William Doyle |
| Sidney Gordon |
| Benjamin Thomson |
| Joshua Nolan |
| Cormac Gannon |
| Gun Cooter |
| Harvey Wise |
| Samson Peatey |
| |

IINDED 11 VELLOW

| UNDER 11 YELLOW | |
|-------------------------|--|
| Player Name | |
| Joseph Schulz | |
| Harry Biggs | |
| Oliver Matthews | |
| Riley Kerton | |
| Max Stuart | |
| Jeremy Newlands | |
| Coenraad Groenewald | |
| Flynn Carter | |
| | |
| Coach: Matthew Newlands | |
| Manager: Anna Biggs | |

Player Name Angus Hutchinson Charlie Maclean William Firouz Jack McCurry Arthur Strong William Robbins Eddie Moloney Archie Cahill

Manager: Kevin Frisch

UNDER 10 AQUA

Coach: Peter Wise

Manager: Tammie Lawrie

| eribbit to rigeri |
|------------------------|
| Player Name |
| Henry Dwyer |
| Joshua Jackson |
| Theo Hughes |
| Nethuka Ananda |
| Sam Ayliffe |
| Lachlan Stark |
| Angus Ronan |
| Kip Heard |
| Sam Besley |
| Coach: Stephen Dwyer |
| Coach: Karl Perkins |
| Manager: Shane Jackson |
| Manager: Heidi Perkins |
| |

| UNDER 10 BLUE |
|---------------------------|
| Player Name |
| Darcy McPaul |
| Dalton Furtado |
| Theodore Ralph |
| Charlie Zampech |
| Alexander Hellen |
| William Hellen |
| Zachary Slater |
| |
| |
| |
| Coach: Jeremy Zampech |
| Manager: Christine Petrie |

Manager: Prue Maclean

Coach: Dave Hutchinson

| UNDER 10 BROWN |
|---------------------|
| Player Name |
| Alex Carey |
| Tom Thies |
| Ayden Clark |
| Gabriel le Roux |
| Liam Carman |
| William Jackson |
| Alastair Myers |
| Oscar Munro |
| |
| Coach: Brad Munro |
| Manager: Cass Thies |

LINDER 10 COLD

| UNDER 10 GOLD |
|-----------------------|
| Player Name |
| Joshua Schimke |
| Hayden Burke |
| Digby Booth |
| Eshaan Minna |
| Tate Robinson |
| Archie Gilligan |
| Eli Botha |
| Hugh Rowell |
| |
| Coach: Andrew Schimke |
| Manager: Sara Burke |
| |
| |

| UNDER 10 GREEN |
|---|
| Player Name |
| Sidney Davison |
| Archie Johnston |
| Jimmy Ryan |
| Jack Arnott |
| Jack James |
| Samuel Lorenz |
| Clancy Schmidt |
| |
| Coach: Matt James |
| 0 |
| Manager: Matt Arnott |

UNDER 10 GREY

| UNDER 10 GREY |
|----------------------|
| Player Name |
| Toby Watherston |
| Sebastian Fallon |
| Rory Martin |
| Charlie Hipwood |
| Benjamin Mulholland |
| Tom Bulley |
| Harry Maher |
| Aiden Bryce |
| |
| Coach: Damien Fallon |
| Manager: Liz Larkin |
| - |

| UNDER 10 MAROON | |
|----------------------------|----|
| Player Name | |
| Arthur Pye | |
| Louis Cox | |
| Charlie Taylor | |
| Max Laughton | |
| Angus Richmond | |
| Edward Caton | |
| Harry Oliver | |
| | |
| Coach: Simon Cox | |
| Manager: Gabrielle Richmon | nd |

| UNDER 10 NAVY |
|-----------------------|
| Player Name |
| Edward (Ned) Carey |
| Finn Doolan |
| Oliver Hilton |
| Hugo Mullholland |
| Harry Robinson |
| Jack Murray |
| Benjamin Phinney |
| Rafael Cienfuegos |
| |
| Coach: Joel Robinson |
| Manager: Sally Doolan |

UNDER 10 BLACK (Pre-Xmas)

UNDER 10 SILVER

| UNDER TUBIL VER |
|-----------------|
| Player Name |
| Hugh Sweeney |
| Charlie Norish |
| Jack Rowston |
| Aiden Rainbow |
| Paddy Keating |
| Sam Douglas |
| Arte McMahon |
| Benjamin Close |
| |
| |

Coach: Rohan Rainbow Manager: Scott Norrish

UNDER 10 YELLOW

| UNDER IU TELLUW |
|-----------------------|
| Player Name |
| Eli Wise |
| Hugo Elliott |
| Alex Abdilla |
| Henry Copley |
| Alex Caristo |
| Xavier Naude |
| Joshua Daly |
| Kyan Lee |
| Tom Burke |
| Alexander Hewson |
| Coach: Brett Elliott |
| Manager: Michael Wise |
| |

UNDER 10 Red (Pre-Xmas)

| UNDER 9 BULLS |
|-----------------------|
| Player Name |
| Bede Thompson |
| Beau Dwyer |
| William Arthur |
| Alexander Kern |
| Clinton Greig |
| Hamish Yeend |
| Harrison Dellit |
| |
| |
| Coach: Damien Greig |
| Coach: Thomas Kern |
| Manager: Kirsten Kern |

UNDER 9 COLTS

| UNDER 9 COLIS |
|-------------------------|
| Player Name |
| Alexandra Johnson |
| George Rigby |
| Rafael Ahlholm |
| Hugo Clarke-Jervoise |
| Rafael Arias Lohrisch |
| Nicholas Sakzewski |
| Jasper Stuart |
| Chandler Forrest |
| Jack Greenop |
| |
| Coach: Sam Rigby |
| Manager: Kurt Sakzewski |
| |

LINDER 9 CROCODILES

| UNDER 9 CROCODILES |
|--------------------------|
| Player Name |
| Lewis A Banks |
| Fraser Sweeney |
| Matthew McMahon |
| Angus Mawdsley |
| Thomas Cramp |
| Rishi Gupta |
| Richard Onal |
| Charlie Maher |
| Harry Geraghty |
| Coach: Damian Cramp |
| Coach: Gary Mawdsley |
| Manager: Belinda Daniels |

UNDER 9 DOLPHINS

| CHEEK / BOLL HINS |
|------------------------|
| Player Name |
| Ava Townsley |
| Imogen Mastenbroek |
| Piper Morris |
| Elise Farrugia |
| Elsie James |
| Malia Knox |
| Madeleine Naumann |
| Zoe Dellit |
| · |
| Coach: Julian Farrugia |
| Manager: Adin Townsley |
| |

UNDER 9 FALCONS

| UNDER 9 FALCONS |
|---------------------------|
| Player Name |
| Archer Tolley |
| Archie Harris |
| Miles Ferguson |
| Harrison Knox |
| Nik Patel |
| Magnus Jonsson |
| Nash Hall |
| Louis Claridge |
| Coach: Conrad Hall |
| Manager: Yolanda Sullivan |
| |

UNDER 9 GOANNAS

| UNDER 9 GOANNAS |
|---------------------------------------|
| Player Name |
| Stirling Horton |
| Edward Philipp |
| Archibald Macaulay |
| Hamish Moore |
| Harry Stevenson |
| Edmond Porter |
| Henry Hampson |
| _ |
| Coach: Gareth Horton |
| Manager: Mark Hampson |
| · · · · · · · · · · · · · · · · · · · |

UNDER 9 KANGAROOS

| UNDER 9 KANGAKUUS |
|----------------------|
| Player Name |
| Benjamin Blinkhoff |
| Patrick Spry-Bailey |
| Benjamin Platts |
| Oscar Badke |
| Darcy Muir-McCarey |
| Clancy Heenan |
| Patrick Thirgood |
| Hugo Chesters |
| Coach: Paul Blinkoff |
| Manager: Tim Heenan |
| |

| UNDER 9 KOALAS | | |
|------------------------|--|--|
| Player Name | | |
| Karl Wolf | | |
| Clarry Hodge | | |
| Samuel Wiggins | | |
| Rory Sudell | | |
| Owen Keating | | |
| Miller Exintaris | | |
| Jack O'Shea | | |
| | | |
| Coach: Chris Exintaris | | |
| Manager: Greta Hodge | | |
| | | |

| UNDER 9 LIONS | |
|--------------------------|--|
| Player Name | |
| Oscar Symonds | |
| Leo Biggs | |
| Vidhun Dasari | |
| Paddy Williamson | |
| Max Thomas | |
| Patrick Rose-Diamond | |
| Alexander Bowes | |
| | |
| Coach: Rob Diamond | |
| Manager: Leighton Thomas | |

IINDER 9 MAGPIES

| UNDER 9 MAGPIES | | |
|-----------------------|--|--|
| Player Name | | |
| Patrick Nunan | | |
| Ruben Vos | | |
| Leo Mylne | | |
| Patrick Beacroft | | |
| Frederick Barber | | |
| Fletcher Mylne | | |
| Henry Vos | | |
| Jaime Hynes | | |
| Coach: Steve Vos | | |
| Coach: Tom Mylne | | |
| Coach: Matt Beacroft | | |
| Manager: Michelle Vos | | |
| | | |

UNDER 9 PLATYPUS

| CHDER / LEAT II CO | | |
|----------------------|--|--|
| Player Name | | |
| Freya Connors | | |
| Deepika Siriwardhane | | |
| Lilian Peters | | |
| Elizabeth Ward | | |
| Viva Ryan | | |
| Isobel Lambley | | |
| Evelyn Scott | | |
| | | |
| | | |

UNDER 9 RAMS

| Playe | r Name |
|--------|------------------|
| Otis 1 | ivingstone |
| Billy | Halyday |
| Kye S | pits |
| Willi | m Reardon |
| Frede | rick Slaughter |
| Benja | min Slaughter |
| Jack | Ballard |
| | · |
| | |
| | · |
| Coac | n: Tom Slaughter |

Manager: Tom Slaughter

UNDER 9 REDBACKS

| UNDER 9 REDDACKS | | |
|---------------------------|--|--|
| Player Name | | |
| Jack Wurf | | |
| Arlo Newberry | | |
| Flynn Carroll | | |
| Theodore Henman | | |
| Louis Bates | | |
| Ben Bury | | |
| Ethan Hale-Robertson | | |
| Coach: Alexander Newberry | | |
| Manager: Grant Henman | | |
| Manager: Michael Bates | | |
| | | |

UNDER 9 ROSELLAS

Coach: Greg Connors Manager: Chemay Ward

| UNDER 9 ROSELLAS |
|---------------------|
| Player Name |
| Sebastian Read |
| Sam de Jager |
| Thomas Howes |
| Ruairidh Nicholson |
| Vincent Howes |
| Theo Barnes |
| Max Elliott |
| |
| Coach: Justin Howes |
| Manager: Greg Howes |
| |

| UNDER 9 SHARKS | | |
|-------------------------|--|--|
| Player Name | | |
| Edward Chambers | | |
| Darcy Granato | | |
| Charlie Davis | | |
| Tom Lewis | | |
| Winston Nolan | | |
| Alfred Newbury | | |
| Hugo Spezza | | |
| | | |
| Coach: Matt Davis | | |
| Manager: Danyelle Nolan | | |

UNDER 9 STINGRAYS

| UNDER 9 STINGKAYS | | |
|----------------------------|--|--|
| Player Name | | |
| Nicholas Thomson | | |
| Sebastian Baker | | |
| Conleth McKenna | | |
| Nicholas Richardson | | |
| Teo Kidd-McNicol | | |
| Max Hilly | | |
| George Rowell | | |
| | | |
| Coach: Tim Kidd | | |
| Manager: Angela Richardson | | |
| | | |

UNDER 8 BRUMBIES

| UNDER 8 EAGLES | | |
|-----------------------------|--|--|
| Player Name | | |
| Hamish Paviour | | |
| Harvey Sponza | | |
| Lola Browne | | |
| Luella Sakzewski | | |
| Oliver Guardala | | |
| Sidney Shallcross | | |
| Tom Douglas | | |
| | | |
| Coach: Andrew Browne | | |
| Manager: Michelle Sakzewski | | |

UNDER 8 HAWKS

| UNDER 8 HAWKS | |
|-------------------------|--|
| Player Name | |
| Edward Leyden | |
| Ezra Williams | |
| Felix Katter | |
| Henry Tracey | |
| Hugo Danckert | |
| Luke Hytten | |
| Noah Wyatt | |
| Coach: Dan Tracey | |
| Coach: Jarred Wyatt | |
| Manager: Jayna Danckert | |

UNDER 8 MARLINS

| UNDER O MARLINO | |
|------------------------|--|
| Player Name | |
| George Jarrett | |
| Jack Petrie | |
| Max Reardon | |
| Maxy Wurf | |
| Reuben Copley | |
| Ted Elliott | |
| Zachary Lee | |
| | |
| Coach: Brett Elliott | |
| Manager: Emily Elliott | |
| | |

| UNDER 8 TAI | PANS |
|----------------|----------|
| Player Name | |
| Ashton Rajasin | gham |
| Henry Millard | |
| James McHugh | |
| Louis Bell | |
| Maximus Rajas | ingham |
| Phoenix Bryant | |
| Saxon Rothwell | ĺ |
| Coach: Damia | n McHugh |
| Manager: Sara | h Bell |

ALL TIME JUNIOR RECORDS

PREMIERSHIPS

| Open Div 2 (5) | BNJCA: 2013/14, 2018/19, 2021/22 (2), 2022/23. | | | | |
|-----------------------|--|--|--|--|--|
| Undon 16 (11) | Old Zone 2 (4): | 1975/76, 1980/81, 1981/82, 1982/83. | | | |
| Under 16 (11) | BNJCA (7): | 1994/95, 1997/98, 1998/99, 2000/01, 2001/02, 2002/03, 2006/07. | | | |
| Under 15 (16) | BNJCA: 2004/05, 2006/07, 2007/08, 2014/15, 2015/16, 2016/17 (2), 2017/18, 2018/19 (3), 2019/20, 2020/21 (2), 2021/22 (2). | | | | |
| Under 14 (26) | BNJCA: 1993/93, 1994/95, 1996/97, 1997/98, 1999/00, 2001/02, 2003/04 (2), 2006/07, 2008/09, 2011/12 (2), 2012/13 (2), 2013/14, 2014/15, 2015/16, 2017/18, 2018/19 (2), 2019/20, 2020/21, 2021/22 (2), 2022/23 (2). | | | | |
| Under 13 (30) | BNJCA: 1993/94, 1995/96, 1999/00, 2001/02, 2002/03, 2005/06 (2), 2006/07, 2008/09, 2009/10 (3), 2010/11, 2011/12, 2014/15, 2016/17, 2017/18 (2), 2018/19 (2), 2019/20 (2), 2020/21 (2). 2021/22 (5), 2022/23. | | | | |
| Harris Shield (1) | BWC: 2022/23. | | | | |

CLUB CHAMPIONSHIPS

1998/99

<u>UNDER 11 – OPEN GRADES TOP ALL TIME PERFORMERS</u>

TOP 10 RUN-SCORERS

| | Player | Innings | Not Outs | Best | Runs | Average |
|----|------------------------|---------|----------|------|------|---------|
| 1 | Cameron Willis | 85 | 40 | 145 | 2101 | 46.69 |
| 2 | Fred Steane-Bear | 103 | 27 | 119* | 1952 | 25.68 |
| 3 | Luke Ward | 55 | 20 | 114 | 1824 | 52.11 |
| 4 | Christopher Fitzgerald | 39 | 16 | 157* | 1700 | 73.91 |
| 5 | Archer Tallon | 55 | 33 | 114 | 1687 | 76.68 |
| 6 | James Brandon | 53 | 25 | 114* | 1669 | 59.61 |
| 7 | Liam Stack | 49 | 14 | 158* | 1664 | 47.54 |
| 8 | William Oswell | 62 | 26 | 90 | 1628 | 45.22 |
| 9 | Ben Bowen | 64 | 21 | 105 | 1613 | 37.51 |
| 10 | Billy Nuss | 56 | 23 | 102* | 1594 | 48.30 |

TOP 10 WICKET-TAKERS

| | Player | Overs | Runs | Wickets | Average | BBowl |
|---|----------------|-------|------|---------|---------|-------|
| 1 | Matthew Cooper | 317 | 1115 | 92 | 12.12 | 6/24 |
| 2 | Dylan Sulzer | 307 | 969 | 83 | 11.67 | 4/11 |
| 3 | Hayden Jones | 376.2 | 1432 | 77 | 18.60 | 5/13 |
| 4 | Dean Butt | 302 | 681 | 74 | 9.20 | 5/2 |
| 5 | Haydon Cooper | 298 | 857 | 73 | 11.73 | 5/14 |
| | Cameron Willis | 358.2 | 1105 | 73 | 15.14 | 3/5 |
| 7 | James McCorley | 262 | 797 | 72 | 11.07 | 4/4 |
| | Shane Kabel | 305 | 859 | 72 | 11.93 | 6/14 |
| 9 | Thomas Nelson | 266 | 843 | 71 | 11.87 | 4/19 |
| | Paul Condon | 298 | 913 | 71 | 12.86 | 4/4 |

TOP 10 FIELDING DISMISSALS (including 'keepers)

| | Player | Catches | Stumpings | Total |
|----|-------------------|---------|-----------|-------|
| 1 | William Nickelson | 42 | 28 | 70 |
| 2 | Brodie Hollins | 50 | 9 | 59 |
| 3 | Justin Street | 41 | 16 | 57 |
| 4 | William Garske | 45 | 10 | 55 |
| 5 | Hugh Weibgen | 31 | 23 | 54 |
| 6 | Cooper Lush | 46 | 7 | 53 |
| | Jacob McCall | 33 | 20 | 53 |
| 8 | Michael Thompson | 36 | 15 | 51 |
| 9 | Elliott Gillman | 26 | 23 | 49 |
| 10 | Guy Hilditch | 46 | 0 | 46 |

TOP 10 HIGHEST AGGREGATE RUNS IN A SEASON

| | Player | Season | Age Group | Runs |
|----|------------------------|---------|-----------|------|
| 1 | Andrew Martin | 2022/23 | U11 & U12 | 607 |
| 2 | Hugh Clementson | 2020/21 | U12 | 598 |
| 3 | Christopher Fitzgerald | 1996/97 | U12 | 574 |
| 4 | Christopher Fitzgerald | 1997/98 | U13 | 565 |
| 5 | Leonard Hill | 1997/98 | U16 | 539 |
| 6 | Joel Colen | 2020/21 | U12 | 533 |
| 7 | William Durkin | 2022/23 | U11 | 523 |
| 8 | Jai Lembryk | 2011/12 | U14 | 499 |
| 9 | Ethan Cross | 2020/21 | U12 | 496 |
| 10 | Isaac Mastenbroek | 2021/22 | U11 | 492 |

TOP 10 HIGHEST AGGREGATE WICKET-TAKERS IN A SEASON

| | Player | Season | Age Group | Wickets |
|---|--------------------|---------|-----------|---------|
| 1 | Will McFarlane | 2003/04 | U14 | 32 |
| 2 | Douglas Fitzgerald | 1996/97 | U16 | 29 |
| 3 | Dean Butt | 1998/99 | U16 | 26 |
| | Oliver Ritchie | 2007/08 | U11 | 26 |
| | Matthew Cooper | 2008/09 | U14 | 26 |
| | Joseph Schulz | 2022/23 | U11 | 26 |
| | Andrew Martin | 2022/23 | U11 & U12 | 26 |
| 8 | Mathew Bawden | 1995/96 | U13 | 25 |
| | Dylan Sulzer | 2003/04 | U14 | 25 |
| | Aamay Wadhwani | 2019/20 | U11 | 25 |

TOP 10 HIGHEST INDIVIDUAL SCORES

| | Player | Season | Age Group | Score |
|---|------------------------|---------|-----------|-------|
| 1 | Armaan Timblo | 2020/21 | U13 | 174* |
| 2 | Jack Mercer | 2020/21 | U13 | 164 |
| 3 | Christopher Schulz | 2003/04 | U16 | 160* |
| 4 | Christopher Fitzgerald | 1996/97 | U12 | 157* |
| 5 | Nicholas Stoddart | 2012/13 | U14 | 151* |
| 6 | Jack Beath | 2008/09 | U12 | 150* |
| 7 | Justin Street | 1998/99 | U16 | 146* |
| 8 | Hugh Weibgen | 2016/17 | U13 | 139 |
| 9 | Lachlan Biggs | 2018/19 | U15 | 138* |
| | Saxon Jeh | 2020/21 | U15 | 138* |
| | Cooper Mackie | 2014/15 | U11 | 138 |

TOP 10 HIGHEST WICKET-TAKERS IN AN INNINGS

| | Player | Season | Age Group | Figures |
|---|------------------|---------|-----------|---------|
| 1 | Calum Mackay | 2013/14 | U14 | 8/23 |
| 2 | Andrew Malone | 1998/99 | U16 | 7/2 |
| 3 | William Lambley | 2019-20 | U11 | 7/5 |
| 4 | Will MacFarlane | 2003/04 | U14 | 7/11 |
| 5 | Cooper Hughes | 2019-20 | U12 | 7/22 |
| 6 | Jack Kibble | 2009/10 | U11 | 7/32 |
| 7 | Samuel Mellifont | 2021/22 | U11 | 6/1 |
| 8 | Will MacFarlane | 2003/04 | U14 | 6/4 |
| | Oliver Ritchie | 2007/08 | U11 | 6/4 |
| | Oliver Hayes | 2019-20 | U11 | 6/4 |
| | Harry Foster | 2014/15 | U11 | 6/5 |

SUPPORT OUR VALUED SPONSORS



CRICKET SPECIALIST





























